

City of McMinnville Oregon

2021 - 2022 ADOPTED BUDGET





2021-2022 CITY BUDGET

Members of the Budget Committee

Mayor & Council Members: Pub

Scott Hill (Mayor)
Chris Chenoweth
Remy Drabkin
Adam Garvin
Zack Geary
Kellie Menke
Sal Peralta

Public Members:

Cherry Haas Debbie Harmon Ferry Jerry Hart Peter Hofstetter Meredith Maxfield Wendy Phoenix Alison Seiler

City Manager

Jeffrey Towery

Department Heads

Jenny Berg, Library Director
Mike Bisset, Community Development Director/City Engineer
Scott Burke, Information Systems Director
Jennifer Cuellar, Finance Director
Rich Leipfert, Fire Chief
Susan Muir, Parks & Recreation Director
Heather Richards, Planning Director
Matt Scales, Police Chief



2021 – 2022 Adopted Budget – Table of Contents Budget Message & Supplemental Information

BUDGE 1	T OFFICER TAB	
•	Budget Message	
•	City Overview	9
	City of McMinnville Organization Chart	
	 City of McMinnville Goals 	
FINANCI	IAL OVERVIEW TAB	
1 111/110	Financial Overview	13
•	Mid-Year Review List	
•		33
	Budget Organization Chart	
•	Debt Overview	38
	Statement of Bonds and Loans Outstanding	
	3	
DEDSON	NNEL SERVICES TAB	
PERSON	Personnel Services Overview	42
•	Personnel Service and Volunteer Comparison	42
ā	Salary Schedules:	51
•	General Service Employees	
	Police Union	
	Fire Fighters' Union	
	Supplemental	
	• • • • • • • • • • • • • • • • • • • •	
FUND TA	ABS 2021 – 2022 PROPOSED BUDGET	
•	Budget Summary	
•		
•	Historical Highlights	
•	Budget Document:	00
	01 General Fund – Beginning Fund Balance	
	01-01 Administration	
	01-03 Finance	
	01-05 Engineering	
	01-07 Planning	
	01-11 Police	
	01-13 Municipal Court	
	01-15 Fire	
	UI-I/ PAIKS & RECIEATION (P&R)	



2021 – 2022 Adopted Budget – Table of Contents Budget Message & Supplemental Information

01-19 Park Maintenance	302
01-21 Library	317
01-99 General Fund – Non-Departmental	333
05 Special Assessment Fund	
07 Transient Lodging Tax Fund	353
10 Telecommunications Fund	360
15 Emergency Communications Fund	367
20 Street (State Gas Tax) Fund	377
25 Airport Maintenance Fund	
Airport Layout Map	
45 Transportation Fund	407
50 Park Development Fund	419
58 & 59 Urban Renewal Funds- In separate document	
60 Debt Service Fund	430
70 Building Fund	439
75 Wastewater Services Fund	455
77 Wastewater Capital Fund	486
79 Ambulance Fund (History)	
80 Information Systems & Services Fund	503
 Budgeted Computer Equipment – By Department 	
85 Insurance Services Fund	527
Glossary	537

BUDGET MESSAGE

May, 2021 The Honorable Scott Hill, Mayor City Council and Members of the Budget Committee

I. INTRODUCTION

Do not get lost in a sea of despair. Be hopeful, be optimistic. Our struggle is not the struggle of a day, a week, a month, or a year, it is the struggle of a lifetime. Never, ever be afraid to make some noise and get in good trouble, necessary trouble.

~John Lewis

The continuing social and economic impacts of the COVID-19 Pandemic has created hardships for the City and forced creative and innovative approaches to service delivery, some short term in nature and others longer term. As with every budget, the work this year has required the attention of dozens of City employees. In addition, we have met with many more employees than in a typical year to inform them about key aspects of the budget.

The initial gap to balance and start Fiscal Year (FY) 21-22 with about one-month reserve was approximately \$3.5 million. The gap was significant and was also viewed as short term as the City works towards the possibility of a Fire District which would create additional long term financial capacity. By updating revenues and expenditures and reassessing FY21-22 requests based on historic spending rather than historic authority the gap was closed to \$2 million. Round one budget proposals included revenues and expenses that were incrementally higher than current year (3% and 6.4% respectively, typical historic growth) and, in some cases presumed growth based on historic appropriated amounts. Most information was based on end of calendar year-to-date experience. Initial capital requests of \$1.3 million (about two times recent amount) were reduced, based in part on the decision to not do any internal borrowing to support the expenses.

Revenues and expenses were updated based on actuals through February. All forecasts are based on experience and do not presume additional COVID or disaster relief that is not already received or committed. Decisions were made to hold certain vacancies open in Police, Fire, Parks & Recreation, Park Maintenance, Administration (all vacancies will be reviewed for budget and service impact prior to filling). Essential expenses only for balance of FY have been implemented in some departments. A furlough program for non-union positions has been crafted, communicated with employees and was implemented the week of April 5 (more detail is provided below). Outside, but concurrent with this budget process, some revenue initiatives will be evaluated and presented to the City Council and Budget Committee for consideration. Information will be provided in early May before the Budget Committee meets to consider this proposed budget. Community input and engagement will be part of any revenue strategy, and initial polling on revenue options will be the focus of the presentation. Staff would encourage a thoughtful policy approach, including significant research, analysis and public engagement prior to implementing any new revenue or significantly expanding existing revenue streams, thus this balanced budget is presented without recommendations for new revenue sources.

Each department was asked to present second round requests that were 10% lower than first round numbers. Those proposals included both expense reductions and revenue increases and were reviewed individually with departments and the Budget Team as well as by the whole Executive Team. Many of those changes were incorporated in the budget, some were not based on an assessment of equity and service impacts and in a couple of cases additional changes were requested and ultimately included.

While we will see reduced services from current levels and are not yet making capital investments of the scale needed, we believe that the service impacts are short term in nature and that we have met the charge to move the General Fund Reserve closer to the Council's policy direction by having more operating reserve as part of this budget than there was in the FY20-21 budget.

Through all of this effort, we have continued to make decisions consistent with Mac-Town 2032. One of our goals is to: Strengthen the City's ability to prioritize and deliver municipal services with discipline and focus.

Furlough Program

Nearly 80 employees, including the City Manager, the entire Executive Team and most other non-union employees will take approximately 23 unpaid days (about one a week) between the beginning of the program and early September. The City will participate in the Oregon Employment Department's Work Share Program which will allow the City to recover the full value of unpaid wages and will allow eligible employees (the vast majority of those furloughed) to access unemployment benefits. This equates to 20% fewer days worked by these employees and will have a service impact, mostly in terms of limited access and delays in response and delivery of some programs and services. Each department will be responsible for describing and effectively communicating the specific impact in their work groups. In addition to most General Fund work groups, the Street and Building Funds will also furlough employees. The Wastewater Utility will not furlough. In addition, the City will explore opportunities for cost savings with the Police and Fire Unions in the context of collective bargaining. We expect this program will generate about \$650,000 in savings. The program will be evaluated mid-summer for possible extension or termination.

American Rescue Plan Act of 2021

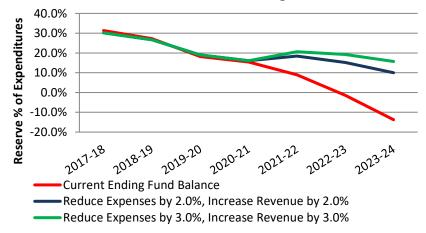
The City expects to receive approximately \$7 million in federal funds to help address the negative impacts of the COVID-19 Pandemic. The funds will be received in two payments (likely in June of this year and next) and must be spent by December 31, 2024. While we expect that these funds can be used to support general operations, stabilize

reserves and initiate or complete key projects, they are one-time dollars and we should be both strategic and prudent about how they are spent. We will actively engage the Council, Budget Committee, key partners and stakeholders and the community at large as we bring forward proposals for these important funds.

Stabilize General Fund Reserves

Maintaining a healthy reserve was a primary factor that allowed the City to weather the last recession without the deep cuts that many municipalities made (and some continue to make) while maintaining a very favorable bond rating. Driven by the reality that expenses grow more than revenues along with the impacts of and forecasts related to COVOD-19, this budget will have reserves that compare favorably to the FY20-21 Adopted Budget. The FY21-22 estimate for reserves is 0.97 months operating vs 0.80 months last year. In the City's updated reserve policy, a three- to five-year build back period to allow the City time to make the resource and spending adjustments required to reach the general fund target of two months of operating expense held in reserve. This budget cycle puts us on this path of replenishing and stabilizing our reserve levels.

General Fund Ending Fund Balance



II. BUDGET ASSUMPTIONS

The proposed FY2021-22 budget is based upon the following assumptions and criteria:

A. THE ECONOMY. Property taxes account for roughly 50% of the City's General Fund revenues and are based on total taxable assessed value (AV). Overall our AV has continued to rise at a fairly steady rate in the last several years and is projected to increase 4.5% in 2022, compared to 2021. For 2022, the estimated AV is \$3,123 million.

	Max Assessed	
	Value	Percent
<u>Year</u>	(in millions)	<u>Change</u>
2013	2,199	2.75%
2014	2,233	1.55%
2015	2,298	2.90%
2016	2,390	4.02%
2017	2,495	4.36%
2018	2,591	3.88%
2019	2,712	4.66%
2020	2,855	5.26%
2021	2,988	4.67%
2022 Est	3,123	4.52%

B. TAXATION AND FISCAL POLICY. The Proposed Budget is balanced and stays within all statutory property tax limitations.

No additional voter approval is required to authorize the proposed tax rate.

The City's permanent property tax rate is \$5.02 per \$1,000 of assessed value and remains the same as the current year and represents the maximum allowed. The debt service rate of \$0.9301 per \$1,000 of assessed value is \$0.34 lower than 2020-21, a decline of over 25% due to closing out the Parks infrastructure bond refunding in 2011.

The total proposed City tax rate for fiscal year 2021-22 is estimated to be \$5.9501 per \$1,000 of assessed value (\$5.02 permanent rate plus \$0.9301 debt service tax rate), compared to \$6.2885 (\$5.02 permanent rate plus \$1.2685 debt service tax rate) in 2020-21 a decrease of 5.4%.

An "estimated not to be received" collection factor of 7.5% has been used to calculate current property tax revenue. The City of McMinnville's share of total property taxes levied in the McMinnville taxing district is 36%.

C. EMPLOYEE COMPENSATION. Personnel costs are the largest single expenditure classification in the organization. The services supported by property taxes and other non-designated revenues are heavily invested in personnel – police officers, firefighters, lifeguards, librarians, recreation program staff, and parks maintenance workers. These personnel costs are 73% of the total expenditures in the General Fund budget.

Budgeted FY2021-22 personnel costs are down \$327,000 relative the prior year. This decrease is primarily due to the implementation of furloughs for most general service employees and vacancy savings anticipated from holding positions opened in a number of different departments.

The City's annual COLA is based on the Consumer Price Index for Urban Wage Earners and Clerical Workers (CPI-W) for the second half of the year. This year the CPI will not be applied across the board to general service employees, instead the initial year of the class and compensation study is budgeted (est \$45,000 in gross wages). In the 2021-22 proposed budget, salaries for Police and Fire union members reflect a COLA of 2.0%, based on the minimum increase in their contracts.

General Service and Fire Union employees have similar high deductible health insurance plans and VEBA accounts to help defray the cost of those deductibles and provide future resources for eligible medical expenses. The McMinnville Police Association (MPA) has a low deductible health insurance plan with the Oregon Teamsters Employer Trust. For all full-time employees with health insurance benefits, the VEBA contribution matches the full deductible amount associated with the appropriate insurance plan.

For general service employees and Fire Union members, the City pays for 90% of the cost of an employee's health insurance premium and the employee is responsible for the remaining 10%. For Police Association members, the City pays 95% of the health insurance premium and the employee pays 5% of the premium.

D. OTHER INSURANCE COVERAGES. Property and liability insurance premiums in the upcoming year are projected to increase by 10% compared to FY2020-21.

Workers compensation rates are projected to be consistent with prior year premiums. The City's experience modifier was unchanged from 85% in the prior year. This means the City's losses were approximately 15% better than the average for City County Insurance Services members.

E. PERS. City retirement pensions are administered under Oregon's Public Employee Retirement System (PERS). The City's employer contributions represent 6.77% of total expenditures in the 2021-22 proposed budget. Total PERS costs are budgeted at \$5.38 million, an increase of less than 1% compared to the prior year. The increase is due to new, largely higher biennium PERS rates which begin July 1, 2021, despite a reduction in total budgeted payroll relative last year. As time goes on, a higher proportion of the McMinnville workforce are OPSRP members (the newer Oregon public sector employees who draw a smaller pension benefit), which helps push down the retirement cost trendline long-term.

The rates for the 2021-23 biennium range from 26.75% for general service OPSRP employees to 33.81% for PERS Tier 1/2 members of eligible gross pay categories (rates include the employer rate and the employee 6% contribution paid by the City). Rate increases for OPSRP employees are 8.42% for public safety and 11.98% for general service employees. A decrease of 2.04% for PERS Tier One and Tier Two employee categories is coming online compared to the prior biennia.

III. STRATEGIC PLANNING.

In January 2019, the City of McMinnville adopted Mac-Town 2032, a citywide strategic plan to guide its policy priorities and budget allocations moving forward. The year-long planning process was designed to leverage the dedication of McMinnville's existing public and private leadership, while also intentionally reaching out to the city's residents who are less often involved, especially the Latin/x community and youth.

The status of the 2019-2020 activities undertaken to institutionalize the strategic plan within the city organization – the first full year operating with Mac-Town 2032 as our guiding framework – follows.

<u>Vision</u>

A collaborative and caring city inspiring an exceptional quality of life.

Mission

The City of McMinnville delivers high-quality services in collaboration with partners for a prosperous, safe, and livable community.

Values

Stewardship – We are responsible caretakers of our shared public assets and resources. We do this to preserve the strong sense of community pride which is a McMinnville trademark.

Equity – We are a compassionate and welcoming community for all—different points of view will be respected. Because not all members of our community are equally able to access our services or participate in public process, we commit ourselves to lowering these barriers.

Courage – We are future-oriented, proactively embracing and planning for change that is good for our community and consistent with our values.

Accountability – We believe healthy civil discourse is fostered through responsive service and clear, accurate, useful information.

Strategic Priorities

The following strategic priorities require special focus by the City in the next fifteen years. In order to move McMinnville toward its Vision, the City believes it will need to make disproportionate investments in time and financial resources in these areas.

CITY GOVERNMENT CAPACITY – Strengthen the City's ability to prioritize and deliver municipal services with discipline and focus

CIVIC LEADERSHIP – Encourage a variety of leadership development opportunities to foster a culture of civic pride and involvement

COMMUNITY SAFETY & RESILIENCY – Proactively plan for and responsively maintain a safe and resilient community

ECONOMIC PROSPERITY – Provide economic opportunity for all residents through sustainable growth across a balanced array of traditional and innovative industry sectors

ENGAGEMENT & INCLUSION – Create a culture of acceptance and mutual respect that acknowledges differences and strives for equity

GROWTH & DEVELOPMENT CHARACTER – Guide growth and development strategically, responsively, and responsibly to enhance our unique character

HOUSING OPPORTUNITIES (ACROSS THE INCOME SPECTRUM) – Create diverse housing opportunities that support great neighborhoods

IV. FORMAT OF THE BUDGET

The Proposed Budget document includes relevant supplemental and supporting information and budget detail to allow a thoughtful and comprehensive review by the Budget Committee.

In an effort to make the document more readable, a Financial Overview and analysis of the City's revenues, expenditures, and reserves is provided. Numerous charts and graphs are included in the analysis. The section entitled "2021 – 2022 Proposed Budget – Fund Definition, Budget Basis" explains the different types of funds, describes the purpose of each of the City's funds and discloses the total operating expenditures for each fund. Information related to staffing levels and salary schedules is provided in the Personnel Services Overview and a schedule of the City's outstanding debt is included in the Debt Overview.

The Budget Summaries and Highlights that precede the line-item budgets for each department and fund provide excellent history and background information on each service area including: budget highlights, core services, future challenges and opportunities, financial summaries and employee information.

V. CONCLUSION

There is always light, if only we're brave enough to see it. If only we're brave enough to be it.

~ Amanda Gorman

Our obligation is to provide high quality, compassionate services to McMinnville's people, businesses, organizations and visitors. The high quality of life we enjoy here is enhanced and preserved by the work of the elected officials, employees and volunteers who serve the City. High performing organizations focus on employees, philosophy about how people work, strategic organizational vision, quality work culture, teamwork and leadership.

This Proposed Budget is focused on these charges and provides both the roadmap and means for the delivery of municipal services. The vision of the community and the leadership of the Mayor and the City Council will be provided through the Strategic Plan. The executive team and their key staff members helped build this budget through collaboration, creativity, analysis, and thoughtful discussion that sometimes included respectful disagreement.

The successful preparation of the proposed 2021 - 2022 Budget illustrated the strength and commitment of the entire team. All departments have shared in the sacrifice required to balance this budget. Everyone worked hard to present options that allowed us to make reductions and still keep an eye to the future needs and impacts on the community. We know the budget and service reductions will have negative impacts on services and create hardships for our employees. We are confident that that we took those realities into consideration and are pleased that we did not have to resort to layoffs or long-term reductions in services to balance this budget. While moving in the right direction, we still have not created a system that is financially sustainable over the long term, makes important capital investments in our buildings, fleet and equipment or fully funds our reserve needs. More hard work is anticipated as we move forward and we believe we will be able to address those needs. I want to thank everyone who was a part of this work. Despite unprecedented challenges this year, Finance Director Jennifer Cuellar, Senior Accountant Ronda Gretzon and the entire Finance Staff should be especially commended for their tireless commitment.

It is my hope that the Mayor, City Council and Budget Committee see their priorities, aspirations and values reflected in this document. Your dedication to the community is appreciated by the entire staff of the City and we thank you for that service. We look forward to any questions you have and any direction you may provide as you review and deliberate on the fiscal year 2021-22 budget.

Respectfully submitted,

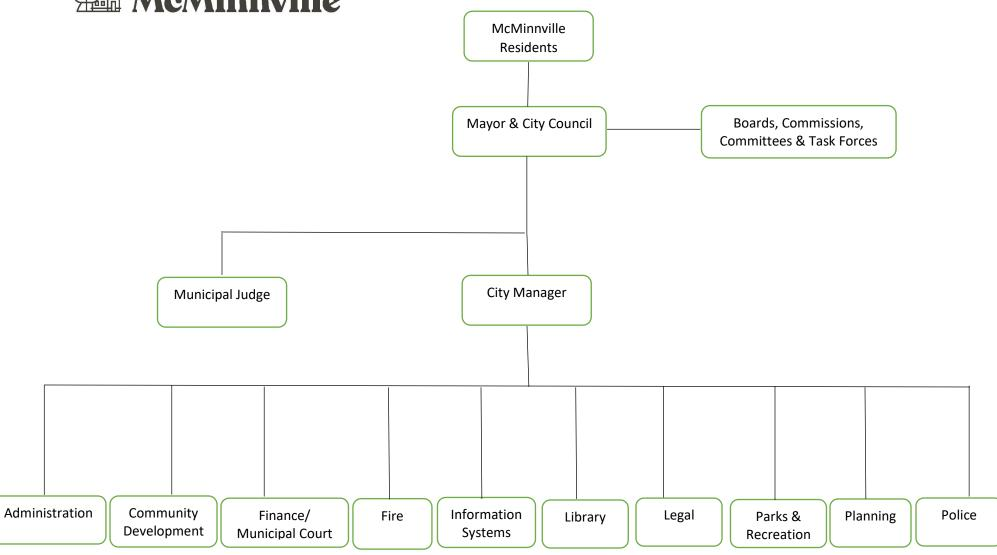
Jeffrey R. Towery Budget Officer

City Manager

CITY OVERVIEW

- City of McMinnville Organization Chart
- City of McMinnville Goals & Objectives

City of McMinnville



GOALS OBJECTIVES



 Strengthen the City's ability to prioritize and deliver municipal services with discipline and focus

- Identify and focus on the city's core services.
 - > Develop Internal and External Communication Strategies
 - Right-Size Services: Address insufficient resources by finding new sustainable funding sources.

COMMUNITY SAFETY &
RESILIENCY – Proactively plan for
and responsively maintain a safe and
resilient community

- Provide exceptional police, municipal court, fire, emergency medical services (EMS), utility services and public works. Lead and plan for emergency preparedness.
 - > Identify a strategy for long-term increase in stable Public Safety Services
- Lead and plan for emergency.
 - > Establish a formal Emergency Management Program

GROWTH & DEVELOPMENT CHARACTER – Guide growth and development strategically, responsively, and responsibly to enhance our unique character

Strategically plan for short and long-term growth and development that will create enduring value for the community.



ECONOMIC PROSPERITY –

Provide economic opportunity for all residents through sustainable growth across a balanced array of traditional and innovative industry sectors

 Accelerate growth in living wage jobs across a balanced array of industry sectors.



ENGAGEMENT & INCLUSION –

Create a culture of acceptance and mutual respect that acknowledges differences and strives for equity

- Actively protect people from discrimination and harassment.
- Improve access by identifying and removing barriers to participation.
 - > Develop inclusion plans City-wide and by department

FINANCIAL OVERVIEW

This overview provides a brief description of the budget process and an analysis of the City of McMinnville's resources (beginning fund balances and revenues) and requirements (expenditures, contingencies and ending fund balances). In this document, "fund balance" and "reserve" are used interchangeably.

Purpose of the Budget

• The budget is the financial plan of the City of McMinnville. It communicates the City Council's goals and priorities to the citizens and it authorizes the City's spending of public dollars. The adoption of an annual budget promotes transparency and accountability for all City operations. The budget document clearly shows how the City has spent its resources for fiscal years 2018-19 and 2019-20, estimates of fiscal year 2020-21 total activities and how it intends to spend taxpayer and ratepayer dollars in fiscal year 2021-22.

Preparation of the Budget

- The City's budget has been prepared in accordance with Oregon Revised Statute (ORS) 294.305 through 294.565, also known as Oregon Local Budget Law.
- Historically, the budget process begins in January, when the City Council establishes goals and objectives for the upcoming fiscal year. The City's adopted strategic plan, Mac-Town 2032, informs Council goals and budget preparation generally.
- From January through March, the City Manager, Department Directors and staff develop a proposed budget that incorporates the Council's direction and represents a financial plan for funding all City programs and services for the fiscal year.

Adoption of the Budget

- The Budget Officer presents the proposed budget to the Budget Committee at a public meeting in mid-May. The Budget Committee reviews the proposed budget, considers public comment, and approves the budget and the rate and amount of total ad valorem property taxes to be certified to the County Assessor.
- After the Budget Committee approves the budget, the Council may not increase the amount of expenditure appropriations by more than 10% or increase the tax levy. unless the amended budget is republished and another budget hearing is held.
- The City Council holds a public hearing in early June to accept public input on the budget. In late June, by resolution, Council adopts the budget, authorizes appropriations, and designates the tax levy for the fiscal year. The resolution levying and categorizing taxes for the fiscal year must be submitted to the county assessor by July 15th.
- After adoption, management's authority to spend City funds is limited to appropriations in the adopted budget, unless the City Council amends the budget. Budget amendments after budget adoption are subject to certain requirements and limitations.

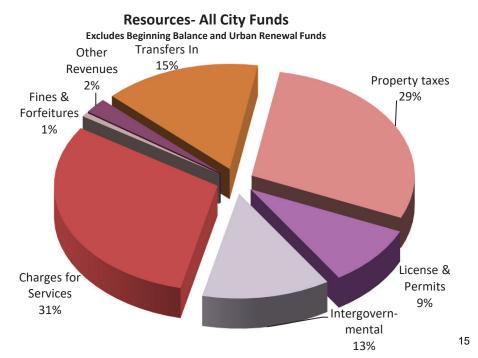
McMinnville Urban Renewal District

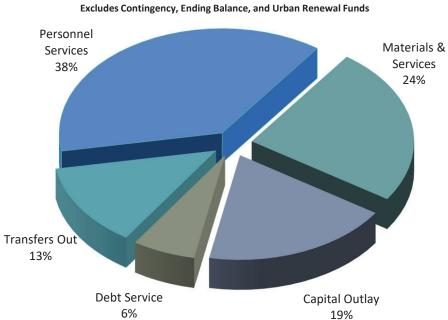
For budgeting purposes, the McMinnville Urban Renewal District is treated as an entity separate from the City. The annual budget for the District is adopted by the Urban Renewal Agency Board and is not included in the proposed City budget, which is adopted by the City Council.

All City Funds 2021 – 2022 Proposed Budget

RESOURCES – by Type	
Beginning Balance	\$54,315,750
Property Taxes	18,039,000
License & Permits	5,840,220
Intergovernmental	7,960,476
Charges for Services	19,162,116
Fines & Forfeitures	420,500
Other Revenues	1,444,646
Transfers In	9,755,060
Total Resources	\$116,937,768

REQUIREMENTS – by Classification	
Personnel Services	\$27,827,631
Materials & Services	17,959,354
Capital Outlay	13,810,683
Debt Service	4,621,994
Transfers Out	9,521,650
Contingency	5,681,500
Ending Balance	37,514,956
Total Requirements	\$116,937,768





Expenditures - All City Funds

Resources for All City Funds:

Revenue losses due to the **Covid-19 public health emergency** for many departments have been factored into the 2020-21 estimates, which pull down the beginning balances for the General Fund as well as other Funds. Estimates for 2021-22 revenue losses are more modest compared to these impacts on the prior fiscal year's operations and some level of uncertainty does remain in terms of revenue loss but new federal funding available to cities does allow compensation for these losses though at the time of preparing the proposed budget, the details regarding how to make those calculations and the period it applies to are still unknown and, therefore, not included in the FY2021-22 proposed budget.

Property Tax Revenue -- \$18.0 million or 29% of all City revenues. Property tax revenues fund a significant portion of General Fund operations and are used to pay debt service on General Obligation bonds approved by voters. Additional discussion regarding property tax revenue appears in the General Fund Non-Departmental and Debt Service Fund budget summaries.

Charges for Services Revenue -- \$19.2 million or 31% of all City revenues. Charges for Services are the largest source of all City revenues. Sewer user charges in the Wastewater Services Fund, ambulance transport fees, and Park & Recreation program fees constitute the majority of total Charges for Services.

Intergovernmental Resources -- \$8.0 million or 13% of all City revenues. Includes state shared revenues, such as liquor and cigarette taxes in the General Fund, gas taxes in the Street Fund and federal awards.

Licenses and Permits Revenue -- \$5.8 million or 9% of all City revenues. Includes franchise fees, Transient Lodging Tax, local recreational marijuana tax and planning and building fees.

Fines and Forfeitures revenue is primarily generated by the Municipal Court.

Other Revenues include interest on investments, donations, property rental income and other miscellaneous revenues.

Transfers In Revenue -- \$9.8 million or 16% of all City revenues. Includes revenues from interfund reimbursements for support and engineering services, payments associated with internal borrowing, transfers for Police, Fire and Ambulance dispatch services, and transfers related to transportation and wastewater.

Expenditures for All City Funds:

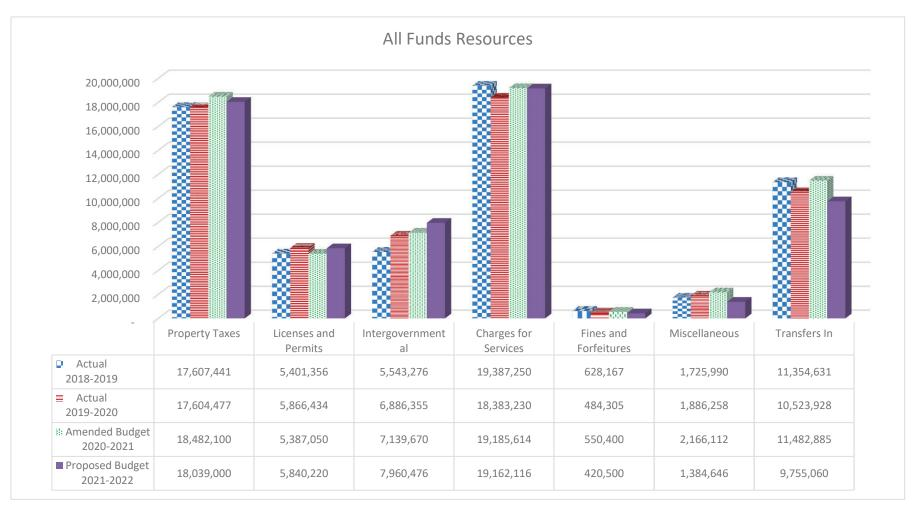
Personnel Services Expenditures -- \$27.8 million or 38% of total City expenditures. \$17.0 million of the Personnel Services expenditures total is for salaries and wages and \$10.8 million is for fringe benefits. Fringe benefits include PERS employer contributions, health insurance premiums, workers compensation premiums, payroll taxes, etc.

Materials and Services Expenditures -- \$18.0 million or 24% of total expenditures, including \$5.9 million for contractual services, utilities, equipment, program expenses, etc. in the General Fund; \$3.0 million for professional services expenditures for Wastewater Capital projects; \$2.5 million in operating costs in the Wastewater Services Fund; \$1.4 million in insurance premiums for general liability, property and workers compensation; and \$1.1 million for operational costs for street maintenance.

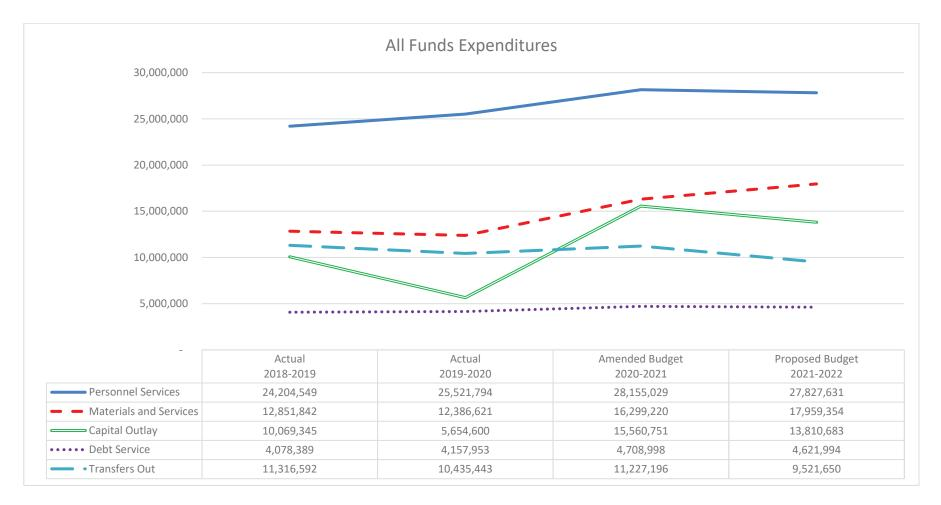
Capital Outlay Expenditures -- \$13.8 million or 19% of total expenditures, including \$11.0 for Wastewater Capital projects; \$1.3 million for airport improvements; and \$0.7 million for street improvement projects in the Transportation Fund.

Debt Service – Includes \$4.7 million for principal and interest payments on general obligation bonds, ODOT Dundee Bypass loan, PERS transition liability loan, fire vehicle loan, and loan for urban renewal capital projects.

Transfers Out Expenditures-- \$9.5 million or 13% of total expenditures (corresponds to Transfers In Revenue). Primarily includes interfund charges for services, transfers for Police, Fire and Ambulance dispatch services, and transfers related to transportation, street maintenance and wastewater capital projects.



The chart above shows **Resources** for all funds of the City, by category, from 2018-19 through the 2021-22 proposed budget. The chart illustrates that the primary sources of funding for City services, **Property Taxes, Licenses and Permits,** and **Charges for Services**, which make up 69% of all City resources, are relatively stable though have declined by \$13,000 relative last year. The driver for the decline is the retirement of the parks improvement bond that is coming off the property tax bill this year. **Intergovernmental** resources include state shared revenues, typically increasing slightly year over year, and federal grants that do vary significantly. **Transfers In** are transactions between funds for various purposes, including \$6.0 million in user fees transferred from Wastewater Services to Wastewater Capital, \$0.9 million transferred to the Emergency Communications Fund for police, fire and ambulance dispatch, and interfund reimbursement for services provided by support departments to operating departments.



The chart above shows **Expenditures** for all funds of the City, by category, from 2018-19 through the 2021-22 proposed budget. **Personnel Services** expenditures, at 39% of the total budget, are the greatest use of City resources. As reflected in the chart, these expenditures tend to rise due to higher costs of salaries and fringe benefits but the current year decline is due to cost cutting measures including a furlough program and holding vacancies open. **Materials and Services** expenditures for costs such as contractual services, utilities, supplies, and equipment and vary depending on the number of special projects being undertaken in any given year that need increased professional services/consultants fees or building repairs. **Capital Outlay** variance are typically due to capital projects in Wastewater Capital, Transportation and/or the Airport; the prior period peak was principally down to the Old Sheridan Road capital project. **Debt Service** payments are fairly flat over the last few years. **Transfers Out** correspond to Transfers In on the preceding page.

		All City Reso	urces by Fund			
	Actual 2018-2019	Actual 2019-2020	Amended Budget 2020-2021	Proposed Budget 2021-2022	\$\$ Change 2020-2021 versus 2021-2022	% Change 2020-2021 versus 2021-2022
Resources						
General Fund	24,060,788	28,556,987	30,809,216	30,306,477	(502,739)	-1.63%
Special Assessment	56,712	71,186	713,450	386,250	(327,200)	-45.86%
Transient Lodging Tax	1,277,396	1,067,050	1,054,600	1,199,200	144,600	13.71%
Telecommunications	247,736	243,016	244,350	248,020	3,670	1.50%
Emergency Communications	873,116	943,162	951,852	944,652	(7,200)	-0.76%
Street	2,526,627	2,419,085	2,748,639	2,625,827	(122,812)	-4.47%
Airport	1,001,335	1,198,313	504,000	1,923,309	1,419,309	281.61%
Transportation	1,627,032	1,764,656	2,310,648	835,248	(1,475,400)	-63.85%
Park Development	831,038	999,075	422,508	330,308	(92,200)	-21.82%
Debt Service	3,937,992	3,622,044	3,626,800	2,781,000	(845,800)	-23.32%
Building	752,470	910,970	634,469	599,888	(34,581)	-5.45%
Wastewater Services	10,364,786	10,515,066	10,427,404	10,901,770	474,366	4.55%
Wastewater Capital	8,000,816	7,401,965	7,245,959	6,812,529	(433,430)	-5.98%
Ambulance	4,409,155	-	-	_	-	0.00%
Information Systems & Services	1,074,243	1,199,489	1,334,702	1,296,349	(38,353)	-2.87%
Insurance Services	1,094,863	1,266,872	1,425,234	1,431,191	5,957	0.42%
Total Resources	62,136,106	62,178,937	64,453,831	62,622,018	(1,831,813)	-2.84%

The table above shows historical trends for all **Resources** of the City, by fund, for 2018-19 through the 2021-22 proposed budget. The two columns on the right compare the 2020-21 amended budget and 2021-22 proposed budget, showing the change by dollar amount and by percentage. In nine of the funds, the percentage change is less than 6%, reflecting the consistency of revenue in these budgets. The decrease in General Fund is modest, representing a decline in transfers of \$0.9 million (no interfund loans or transfer of excess fund balance from insurance services) offset by incrases in property tax and some franchise fees. For Special Revenue Funds (**Special Assessment, Transient Lodging Tax, Telecommunications, Emergency Communications, Street, Airport and Building**), revenues are from dedicated sources and cannot be spent on the general operations of the City. For capital projects funds (**Transportation, Park Development, and Wastewater Capital**), revenue primarily derives from bond proceeds and systems development charges (SDC). Revenues in these funds fluctuate when debt is issued for projects such as transportation and park system improvements. For the enterprise fund (**Wastewater Services**), revenues are based on charges to users for services provided, intended to be self-supporting of its costs. Internal services funds (**Information Systems & Services and Insurance Services**) provide services and support to City Departments. Generally revenues in these funds are reimbursement from other City Departments. For additional discussion on revenues and fund types, see Fund Definitions in the Financial Overview section of this document.

		All City Expen	ditures by Fund			
	Actual 2018-2019	Actual 2019-2020	Amended Budget 2020-2021	Proposed Budget 2021-2022	\$\$ Change 2020-2021 versus 2021-2022	% Change 2020-2021 versus 2021-2022
Requirements					(4.000.440)	0.000/
General Fund	24,184,198	29,472,061	33,228,564	32,166,421	(1,062,143)	-3.20%
Special Assessment	60,258	76,566	716,977	392,702	(324,275)	- 45.23%
Transient Lodging Tax	1,223,661	1,329,535	1,054,600	1,199,200	144,600	13.71%
Telecommunications	247,700	242,970	244,250	248,000	3,750	1.54%
Emergency Communications	854,579	1,006,282	967,724	956,079	(11,645)	-1.20%
Street	2,535,084	2,734,435	3,029,963	2,634,336	(395,627)	-13.06%
Airport	849,991	601,619	521,340	1,853,389	1,332,049	255.50%
Transportation	6,298,488	1,660,381	5,563,402	1,393,942	(4,169,460)	-74.94%
Park Development	650,762	739,682	560,619	68,735	(491,884)	-87.74%
Debt Service	3,731,138	3,740,450	3,734,950	3,634,900	(100,050)	-2.68%
Building	760,722	678,748	756,834	765,630	8,796	1.16%
Wastewater Services	10,167,613	9,738,611	11,453,417	11,261,942	(191,475)	-1.67%
Wastewater Capital	3,758,879	3,717,250	10,853,776	14,219,647	3,365,871	31.01%
Ambulance	5,398,197	174,483		_	_	
Information Systems & Services	1,065,701	1,192,176	1,329,602	1,294,349	(35,253)	-2.65%
Insurance Services	1,221,741	1,595,112	1,935,176	1,652,040	(283, 136)	-14.63%
Total Requirements	63,008,711	58,700,361	75,951,194	73,741,312	(2,209,882)	-2.91%

The table above shows historical trends for all **Expenditures** of the City, by fund, from 2018-19 through the 2021-22 proposed budget. The two columns n the right compare the 2020-21 budget and 2021-22 proposed budget, showing the change by dollar amount and by percentage. For expenses, seven of fifteen funds have a percentage change of less than 10% and ten are showing declining expenditures relative the prior year. **General Fund** decline is 3.2% due to cost cutting measures in payroll and capital investments. In three funds there are substantial decreases, representing fewer capital projects slated for the current year in **Transportation** and **Park Development** and the wrap up of a grant in the **Special Assessment** fund. Moving in the other directoin, the **Airport Fund** has a jump of over \$1.3 million due to FAA grant awards. The increase in **Transient Lodging** (TLT) and the decrease in **Street** funds are tied to Covid-19 pandemic trend timing: TLT revenues are collected directly by the city so rebounding travel and leisure sector activities can be seen faster than the gas tax revenues that are delayed as they move through the state's coffers initially. The **Ambulance Fund** decline is due to its closure, with activities incorporated into the general fund. The 2021-22 proposed budget reflects the sizeable increase in **Wastewater Capital** as it is budgeting for significantly more capital outlays in the upcoming year.

All Funds – Budget Highlights for 2021-22 Proposed Budget

General Fund – Please see the General Fund section of the Financial Overview for detailed information.

Transient Lodging Tax Fund (TLT) – City's tax rate is 10% of rental income. Visit McMinnville (VM), a non-profit marketing organization with the sole purpose of marketing McMinnville as a tourist destination, receives 70% of the TLT and the remaining 30% is transferred to the General Fund. All TLT revenue is either disbursed to VM or transferred to the General Fund. This proposed budget estimates that TLT will be bouncing back from the worst of the Covid-19 pandemic's impact on tourism.

Street Fund – The pandemic has had a significant impact on revenues for the Street Fund over the past year. As a cost savings measure to rebuild fund reserves, staff furloughs have been implemented, in a program similar to that of the General Fund. The 2021-22 proposed budget is largely revenue dependent and spending adjustments up or down may be undertaken if conditions warrant. This approach is consistent with the Government Capacity priority in the City's recent Strategic Plan, with a focus on the strengthening the City's ability to prioritize and deliver municipal services with discipline and focus.

Airport Maintenance Fund – Compared to the last three years, the 2021-22 proposed budget includes a growing number of projects. From 2016-17 through 2020-21, the City will have completed over \$7.9 million in construction projects at the McMinnville Municipal Airport. These projects have been funded with Federal Aviation Administration (FAA), Oregon Department of Aviation (ODA), and Critical Oregon Airport Relief (COAR) program grants. Revenue from property and hangar leases is the only funding source for general operations of the Airport.

Transportation Fund – The City issued a total of \$24 million in general obligation bonds in 2015 and 2018, using the proceeds to fund major capital street improvements. All bond proceeds are expected to be spent by the end of the 2021-22 year, with less than \$100,000 left to be spent in the upcoming year.

Park Development Fund – General obligation bond proceeds, grants, and donations were fully spent with the completion of the Jay Pearson Neighborhood Park Projects in FY2020-21 with no capital projects budgeted for in FY2021-22.

Debt Service Fund – Accounts for property taxes that are levied for debt service payments on general obligation (GO) bonds. Currently, the City has \$27.7 million in GO bonded debt issued for park improvement projects, construction of the Police Station and Civic Hall, and major street improvements. The bonded debt will be fully paid in 2021, 2027, and 2033, respectively. The FY2021-22 property tax levy for debt service is \$2.9 million for a tax rate of \$0.9301 per \$1,000 of assessed value, down over 25% from the prior year of \$3.7 million for a tax rate of \$1.2646 per \$1000 of assessed value due to the park improvement bond will be retired ahead of property tax season next fall. This tax is in addition to the City's permanent tax rate of \$5.02 per \$1000 of assessed value.

Wastewater Services Fund – Includes administration, plant and pump stations operations, environmental services functions, and conveyance system maintenance. Sewer user charge revenue of \$10.8 million pays for wastewater operating costs and also allows \$6.0 million to be transferred to the Wastewater Capital Fund for major projects.

Wastewater Capital Fund — The 2021-22 proposed budget includes \$14.0 million for design and construction of numerous capital projects, including \$8.5 million for a new solids treatment capacity improvements projects; \$2.4 million for sewer rehabilitation and reconstruction projects at various locations to address inflow and infiltration; \$1.8 million for design and construction of the upgrade to the water reclamation facility administration building; \$1.0 million for design and construction of a new force main as part of the Oregon Department of Transportation's Three Mile Lane Bridge replacement project. Projects are funded with charges to sewer users that are transferred from the Wastewater Services Fund.

Ambulance Fund – The enterprise fund is closed as of FY2019-20 because its revenues have not covered operational costs for over a decade and it no longer meets the basic definition of a self-supporting fund. Operations have not ceased; their financial footprint are now reported as part of the General Fund's Fire Department.

Information Systems & Services (IS) Fund – IS Department staff partner with City Departments to provide internal and external computer services support. The 2021-22 proposed budget includes \$760,000 for computer charges, with \$530,000 of the total for "shared" costs that are allocated to all Departments.

Insurance Services Fund – Pays the City's premiums and claims for property, liability, and workers' compensation insurance. Departments reimburse the Insurance Services Fund for estimated insurance costs. In the prior two years, transfers to reimburse departments for a substantial fund balance accumulation were made totaling over \$900,000. In the current fiscal year, no transfer will be made though the fund will continue to pay for the cost of the human resources manager. the total allocated to the General Fund. At the end of the 2021-22 fiscal year, the estimated reserve in the Insurance Services Fund will be \$1.0 million.

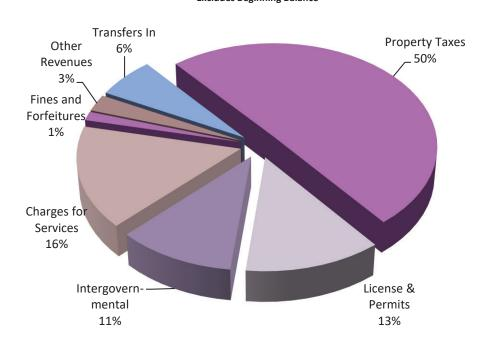
For more information on All Funds of the City, please refer to the **Budget Summaries**, included with every Fund. Budget Summaries contain valuable information, including Budget Highlights, Future Challenges and Opportunities, Cost and FTE (i.e., employee position) Summaries, and Core Services summarized by priority.

GENERAL FUND 2021 – 2022 Proposed Budget

GENERAL FUND RESOURCES – by Type	
Beginning Balance	\$4,922,677
Property Taxes	15,272,000
License & Permits	3,789,670
Intergovernmental	3,267,521
Charges for Services	4,829,705
Fines and Forfeitures	420,500
Other Revenues	800,168
Transfers In	1,926,913
Total Resources	\$35,229,154

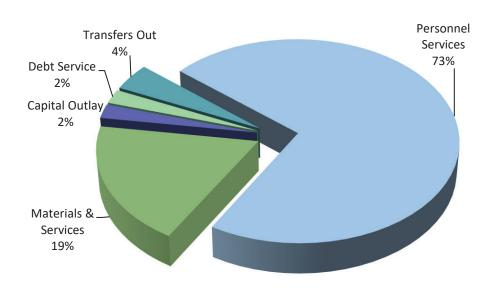
GENERAL FUND REQUIREMENTS - by Classification	
Personnel Services	\$23,465,378
Materials & Services	5,932,003
Capital Outlay	503,892
Debt Services	748,674
Transfers Out	1,516,474
Contingency	1,000,000
Ending Balance	2,062,733
Total Requirements	\$35,229,154

General Fund Resources - By Type Excludes Beginning Balance



General Fund Expenditures - By Classification

Excludes Contingency and Ending Balance



General Fund Resources:

Property Taxes – Levied at the permanent rate of \$5.02 per \$1,000 of assessed property value. The 2021-22 proposed budget projects \$15.3 million in current operating property tax revenues. Property taxes are 50% of all General Fund revenues.

Licenses and Permits Revenue – \$3.8 million or 13% of General Fund revenues. Includes franchise fees collected by telephone, gas, and garbage collection providers as well as the local tax on recreational marijuana sales. The largest single source in this category is payment-in-lieu-of-taxes paid by McMinnville Water & Light, accounting for 61% of all Licenses and Permits revenue.

Intergovernmental – \$3.3 million or 11% of General Fund revenues. Includes state shared revenues, such as liquor and cigarette taxes, and payment for contracted fire services provided by the City to McMinnville Rural Fire District. Federal awards related to covid-19 reimbursements are also included here.

Charges for Services Revenue – \$4.8 million or 16% of General Fund revenues. Primarily transport fees for ambulance services. Also includes Parks & Recreation Department fees for Aquatic Center use and for recreation programs, including Community Center and Senior Center programs, Kids on the Block, and youth and adult recreational sports.

Fines & Forfeitures and **Other Revenue** – Includes Municipal Court fines and other miscellaneous revenues, such as interest on investments and donations.

Transfers In – \$1.9 million or 6% of General Fund revenues. Includes reimbursements from other funds for services provided by Administration, Engineering and Finance. Also includes transfer from Transient Lodging Tax Fund and from urban renewal for debt service payments on a loan for capital projects.

General Fund Expenditures:

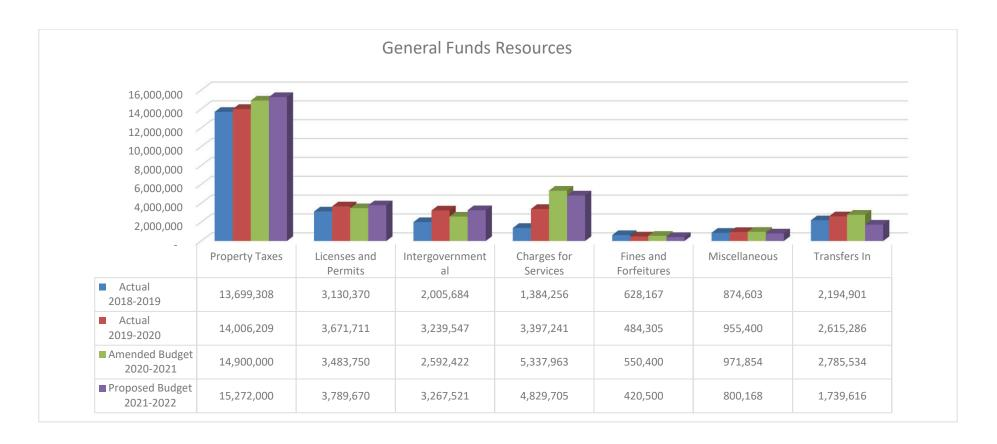
Personnel Services Expenditures – \$23.5 million or 73% of total General Fund expenditures. Public safety (Police, Fire, and Municipal Court combined) account for \$15.7 million of total General Fund Personnel Services. Cost of living salary adjustments, PERS employer contribution rates, and health insurance premiums are the most significant factors that impact personnel services costs. In FY2021-22, personnel cost reduction measures such as furloughs for general services employees and vacancy savings in Police and Fire are budgeted.

Materials and Services Expenditures – \$5.9 million or 18% of General Fund expenditures. Police Department, Municipal Court, and the Fire Department account for 49% of total Materials and Services costs; Parks & Recreation, Park Maintenance, and Library are 31% of total Materials & Services; General Government costs are the remaining 20%. Materials and Service expenditures include building utilities, vehicle maintenance, equipment, computer costs, recreation program costs, supplies, insurance, etc.

Capital Outlay Expenditures – General Fund capital outlay expenditures in the 2021-22 proposed budget are limited to \$0.5 million, with over two thirds of that amount budgeted for grant funded Fire Department equipment with the balance on limited capital building improvements, technology and equipment replacement.

Debt Service – \$0.7 million for payments on loans for Police and Fire vehicles and equipment, a bank loan related to urban renewal projects, and a bank loan for refinancing the City's PERS transition liability.

Transfers Out – \$1.5 million or 5% of General Fund expenditures. Includes a transfer to the Emergency Communications Fund for emergency dispatch services.



The chart above shows historical trends for General Fund **Resources**, by category, from 2018-19 through the 2021-22 proposed budget. **Property Taxes** (50% of all General Fund revenues in 2021-22) have been slowly but consistently trending upward. Property tax revenues correlate to growth in the City's taxable assessed value (AV) and permanent rate of \$5.02 per \$1000. **Licenses and Permits** revenues, primarily franchise fees paid by utility companies, are subject to rates included in franchise fee agreements and statutory limitations. **Intergovernmental** revenues include unrestricted federal awards though are mainly liquor, marijuana, and cigarette taxes shared by the State of Oregon; distribution to cities is generally based on population. **Charges for Services**, primarily ambulance transport fees starting in FY2019-20; Parks & Recreation user fees are currently being reviewed to determine the appropriate cost recovery level. **Transfers In** represent reimbursements from other funds for services provided by the General Fund. Transfers In revenue increases are directly related to the cost of providing these services (i.e., salaries and fringe benefits). **Fines and Forfeitures** revenue is predominantly generated by the Municipal Court. **Miscellaneous** revenues include n 2019-20 budget is related to financing proceeds for a commercial lease which will not actually take place as the City is opting to utilize internal borrowing instead.

General Fund Expenditures - By Department						
	Actual 2018-2019	Actual 2019-2020	Amended Budget 2020-2021	Proposed Budget 2021-2022	\$\$ Change 2020-2021 versus 2021- 2022	% Change 2020-2021 versus 2021- 2022
Requirements						
Administration	1,113,287	1,328,128	1,507,822	1,443,624	(64,198)	-4.26%
Finance	758,469	828,517	690,802	657,173	(33,629)	-4.87%
Engineering	989,326	1,054,540	1,098,237	1,057,828	(40,409)	-3.68%
Planning	691,689	991,721	1,728,500	1,353,531	(374,969)	-21.69%
Police	7,805,603	8,068,767	9,394,484	9,252,701	(141,783)	-1.51%
Municipal Court	488,911	512,222	551,885	505,812	(46,073)	-8.35%
Fire	3,149,529	3,439,761	9,401,603	9,400,338	(1,265)	-0.01%
Parks & Recreation	2,448,986	2,730,665	3,563,021	3,133,535	(429,486)	-12.05%
Park Maintenance	1,138,230	1,217,886	1,405,652	1,389,713	(15,939)	-1.13%
Library	1,566,065	1,632,762	1,922,396	1,835,005	(87,391)	-4.55%
Total Expenditures	20,150,095	21,804,969	31,264,402	30,029,260	(1,235,142)	-3.95%
General Fund Full Time Equivalent (FTE)	164.08	191.57	193.06	190.23		

The table above shows historical trends for General Fund **Expenditures**, by Department, from 2018-19 through the 2021-22 proposed budget. The two columns on the right compare the 2020-21 budget and 2021-22 proposed budget, showing the change by dollar amount and by percentage. Fluctuations in departmental expenditures are typically due to changes in **Personnel Services** costs (73% of total General Fund expenditures in 2021-22 budget) or, in some departments, by **Materials & Services** costs (18% of expenditures). **Capital outlay** expenditures in the last four years have generally been limited to the purchase of public safety vehicles and larger-scale building repairs though this year all vehicle replacements have been deferred.

Major variables impacting **Personnel Services** costs are increases/decreases in full-time equivalent (FTE) positions and higher costs of salaries and fringe benefits. The table above illustrates the correlation between FTE and total expenditures.

Major components of **Materials & Services** are professional services, repairs & maintenance, equipment, computer costs, utilities, supplies, insurance, etc. Variations are generally a result of increases/decreases in professional services/consultants fees for major projects/initiatives and building repairs.

Every Department shows reduced expenditures between 2020-21 and 2021-22. Most Departments have a variance of less than are less than 10%. Planning's decrease is driven by a state grant program in FY2020-21 that ended and is not budgeted in FY2021-22. Park and Recreations decrease is driven by one-time consultant costs in FY2020-21 associated with MACPAC programming and design work. The balance of the year over year decline in budgeted expenditures are in the personnel category: staffing savings related to vacancies in FY2021-22 and next year's more realistic estimate of the recreational workforce needed relative FY2020-21's budgeted over-estimate of seasonal and part-time staff required for programming during Covid-19.

For more detail on FTE changes in the General Fund, please refer to the Personnel Services Overview in the Personnel Services section of this document.

General Fund Expenditures by Department:

The chart on this page illustrates that the largest share of General Fund resources are used for public safety. Police Department, Fire Department, and Municipal Court expenditures combined are \$19.1 million or 60% of total expenditures. Including the transfer to the Emergency Communications Fund for emergency dispatch services, the investment of General Fund resources into public safety is \$20.0 million.

Culture and recreation expenditures (Parks & Recreation, Park Maintenance, and Library) combined are \$6.4 million or 20% of all General Fund expenditures, demonstrating the City's commitment to providing a quality environment, as well as a safe environment.

\$4.5 million or 14% of General Fund expenditures are for general government services (Administration, Finance, Engineering, and Planning).

\$1.5 million or 5% of expenditures are Transfers Out to other funds for emergency dispatch services, reimbursement for computer support, transactions related to urban renewal capital projects, and payments of internal borrowing.

Non-Departmental expenditures are debt service payments for the urban renewal and PERS transition liability loans. Debt service payments for Police and Fire vehicles to external parties are included in the respective departments.

For additional detailed information for General Fund Departments, please refer to the **Budget Summaries** included in each Department section. Budget Summaries include Budget Highlights, Core Services, Future Challenges and Opportunities, a Department Cost Summary, and a table showing changes in Department full-time equivalent (FTE) positions.

Additional information can also be found in the **Personnel Services Overview**, which includes details on employee salaries & wages, fringe benefits, and a summary of significant changes in Department FTE.

Excludes Contingency and Ending Balance Planning Police Engineering, 4% 29% $Finance_{}^{3\%}$ 2% Admin 4% Municipal Transfers Out Court 5% 2% Library_ 6% Park Maintenance.

Fire &

Ambulance

29%

General Fund Expenditures - By Department

Economic Trends and the General Fund Reserve:

Non-

Departmental I

2%

Local, regional, and national economic trends can all affect the City of McMinnville's budget. For example, interest rates have an impact on the construction industry, which in turn affects the City's assessed values and property tax revenue. Oregon PERS invests a substantial portion of its portfolio in the stock market. This influences pension costs because when earnings are low, the employer is required to contribute more to fund the cost of retirement benefits. Following is a more detailed discussion of the impact of economic trends on General Fund revenues and expenditures.

4%

Parks &

Recreation

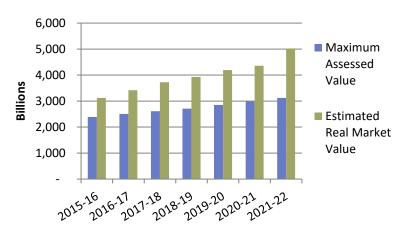
10%

General Fund Revenues - Under Oregon's current property tax system, the City has the authority to levy general operating property taxes based on its permanent rate, which is \$5.02 per \$1000 of taxable assessed value (AV). The City's permanent tax rate, established in 1997 by Measure 50, cannot be changed by any action of the local government or the voters. In addition, Measure 50 limited the annual growth rate of taxable property value to 3 percent of the assessed value. The 3% limitation does not apply to any new construction or remodeled properties.

The Measure 50 limitation has created significant revenue challenges for the City. Inflation, particularly for primary City expenses such as employee salaries and pension costs, have regularly exceeded the 3 percent rate of growth limit.

In recent years, the City's AV has grown at a consistent rate of approximately 4 percent, consisting of the 3 percent limit on existing property and one percent increase from new construction. For context, a one percent increase in AV based on FY21-22 estimated AV would result in approximately \$150,000 in general property tax revenue. In the 2021-22 proposed budget, general property tax revenue is \$15.3 million.

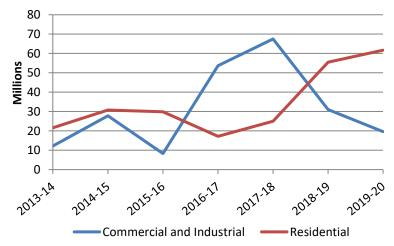
Assessed and Estimated Real Market Value of Property



2015-16 through 2021-22. Numbers for 2015-16 through 2020-21 are actual numbers obtained from the Yamhill County Assessor; numbers for 2021-21 are estimated. The graph illustrates the slow but steady growth in the City's assessed value, which in turn generates higher property tax revenues.

The chart below illustrates the value of construction permits issued from 2013-14 through 2019-20 and reflects the variable nature of commercial/industrial construction. After a slight downturn in 2016-17, residential permit valuations increased for the next two years into 2019-20. Commercial/industrial permit valuations decreased by over two thirds since the FY2017-18 high point, a trend which will offset increased valuations in the residential sector. Due to the 3 percent AV limitation on existing properties, any substantial additional property tax revenue has to be generated from new construction.





General Fund Expenditures – With Personnel Services making up 69% of all General Fund expenditures, economic trends which influence wages and fringe benefits can have a considerable impact of the City's cost of delivering services to the public.

Salaries paid to employees are primarily affected by annual cost of living adjustments (COLA), which are based on the All Cities Consumer Price Index (CPI). The CPI is considered an indicator of inflation and is therefore used to adjust employee salaries. The 2019-20 proposed budget includes a 2.5% COLA for all employees.

The majority of fringe benefit costs is made up of PERS employer contributions for employee pensions. Historically low earnings since 2008 have contributed to escalating employer contribution rates. In the future, however, rate increases will be mitigated.

General Fund Expenditures – With Personnel Services making up 73% of all General Fund expenditures, economic trends which influence wages and fringe benefits can have a considerable impact of the City's cost of delivering services to the public. Salaries paid to employees are primarily affected by annual cost of living adjustments (CoLA), which are based on the All Cities Consumer Price Index (CPI). The CPI is considered an indicator of inflation and is therefore used to adjust employee salaries. The 2021-22 proposed budget includes a 2% minimum COLA for police and fire employees in those bargaining units (this year's CPI was 1.31%). For general service employees, the budget includes an estimate for the first-year implementation cost of a class and compensation study in lieu of the typical CoLA adjustment for each employee.

The majority of fringe benefit costs is made up of PERS employer contributions for employee pensions. In the medium term, PERS costs are anticipated to continue rising faster than inflation. As time goes on, the City's rate increases will be mitigated somewhat by the shift in employee membership from PERS Tier 1/Tier 2 (the richest pension benefit and highest cost) to OPSRP (a lower level of pension benefit and a lower cost). In addition, the Oregon

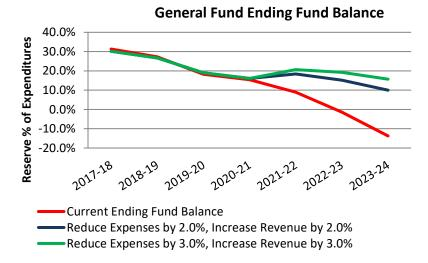
legislature continues to investigate options which could lower the City's cost of employer contributions.

General Fund Reserve – An adequate reserve, or fund balance, is critical to provide sufficient cash flow, lessen the impact of revenue shortfalls or unanticipated expenditures, and to serve as a source of funding during economic downturns.

There are two types of reserves in the City's budget. Contingency reserves are for unforeseen items which may arise during the fiscal year that were not anticipated when the budget was adopted. Contingency reserves must be appropriated when the budget is adopted and require a Council resolution to be spent. Unappropriated Ending Fund Balance reserves represent working capital that is carried forward to cover the following year's operating costs until November property taxes are received. Generally, the General Fund reserve referred to in this document is the total of both Contingency and Unappropriated Ending Fund Balance reserves.

For 2021-22, the proposed budget makes progress on a new reserve policy enacted during FY2020-21 to rebuild reserve levels that within five years should amount to two months of operating expense. FY2021-22's reserve is estimated at 0.97 months, up from 0.80 months of operating budgeted in the prior year.

The chart below compares General Fund revenues, expenditures and the level of the reserve through 2023-24, as reflected in the City's financial forecasting model. When forecasting the reserve level based on the 2021-22 proposed budget and estimated savings, the chart shows that growth in revenues will not keep pace with rapidly increasing expenditures and the "spend down" of the General Fund reserve will continue through 2023-24. However, the chart also shows that with increased revenue and/or reduction in expenses, the rate of spend down – our curve – can be flattened.



During 2018-19, the City adopted a strategic plan which will help guide decision-making and priorities for the General Fund budget. In 2020-21, Council annual priorities taken from the strategic plan include developing a process and implement measures to address this resource-service level gap. This effort in finding a more sustainable financial model is part of Mac-Town 2032 strategic goal for City Government Capacity and strengthening the City's ability to prioritize and deliver municipal services with discipline and focus.

For additional information on the General Fund, please refer to the **Budget Message** in the **Budget Officer** section of this document.

For more information on the 2021-22 proposed budget, please contact Finance Director Jennifer Cuellar at 503-434-2350 or jennifer.cuellar@mcminnvilleoregon.gov.



City of McMinnville FY2021-22 Budget Mid-Year Review List

Initial list of expenditures to consider should beginning balance come in higher than budgeted and/or if other unrestricted funding becomes available. With regard to the anticipated American Rescue Plan Act (ARPA), relevant allowable items from this list may be funded with these dollars as part of a larger, strategic investment prioritization of potential activities. Due to ongoing uncertainty with regard to the public health emergency and possible negative impacts on FY2021-22 budgeted revenue and potential for extraordinary outlays over the next year, it is possible priorities will change even if the City's financial condition permit adding costs to next year's activities.

Items	Amount
Tier 1 priority capital projects, technology investment and equipment replacement	
Capital building projects - parking structure	110,000
Capital equipment and vehicle purchases MPD	168,000
Ambulance MFD	238,600
Capital equipment MFD	76,000
Technology investments	22,000
Vehicles and signage upgrade Park Maint.	61,000
Tier 2 priority capital projects, technology investment and equipment replacement	
City hall carpet replacement	38,000
ADA study + Mech/HVAC study	16,000
Chamber of Commerce rental property building improvements	40,000
Capital building projects - parking lot	328,000
Capital equipment and vehicle MFD	75,000
Discovery Meadows playground renovation phase 1, vehicle and park partition ParkMaint	180,000
Software (legal case mgmt, document mgmt, financial transparency, RMS for MPD)	225,000
Program austerity reductions	
Summer interns (admin, legal)	25,000
Muni court capacity @ 3.5 staff (admin and muni court budget)	85,000
Admin+Fin capacity (.5 FTE to 1 FTE at Jan start + materials and services)	63,500
Planning (materials and services)	88,000
MPD (materials and services)	165,800
MFD (materials and services)	50,000
Park and Rec (make mid-year hires of open positions + materials and services)	110,000
Library (materials and services)	46,200
Park Maintenance (materials and services)	42,000

In addition, the City needs to consider the possibility that revenue losses and/or extraordinary costs exceed anticipated levels requiring budget reductions for FY2021-22 from the appropriated levels. Options to address near term budget shortfalls are listed below

Items

Furlough program	Add days beyond those already programmed
Freeze open positions	For unanticipated personnel turnover, can implement a freeze on replacement hires

FUND DEFINITIONS

• Budget Organization Chart

Fund Accounting: The City records financial transactions in individual funds. A fund is a set of accounts that includes a beginning fund balance, revenues, expenditures, and an ending fund balance. Fund accounting segregates revenues according to their intended use and allows management to demonstrate compliance with statutory, legal, and contractual provisions. For example, gas tax funds remitted to the City by the State of Oregon must be spent in compliance with the State's Constitution. Fund accounting provides accountability by segregating gas tax revenues and the associated expenditures in the Street Fund.

Fund Organization: Many funds are divided into smaller segments to improve financial monitoring and internal controls. One example is the General Fund, which is used to account for a variety of services provided by the City. The General Fund is divided into departments (the Police Department, for example), which is divided into sections or organization sets (Field Operations). Sections are further divided into programs (Patrol).

Following are descriptions of the City's thirteen governmental funds; one enterprise fund; and two internal service funds.

Governmental Funds: General Fund

General Fund

The General Fund is the City's primary operating fund. Principal sources of revenue are property taxes from the general property tax levy, licenses and permits (primarily franchise fees), and intergovernmental shared revenues. Expenditures are accounted for by Department, including City administration, finance, engineering, planning, police, municipal court, fire, parks and recreation, parks maintenance, and library services. Of note, starting in FY2019-20, the City's ambulance operations are included within the Fire Department.

Governmental Funds: Special Revenue Funds

Special revenue funds account for revenues that are restricted or committed to expenditure for specified purposes.

Special Assessment Fund

This fund accounts for downtown economic improvement district (DEID) assessments, which are collected by the City and turned over to the McMinnville Downtown Association.

Telecommunications Fund

This fund accounts for franchise fees received from service providers that operate telecommunications and cable systems within the public rights-of-way. All franchise fees are passed through to McMinnville Community Media, the non-profit organization responsible for managing and operating public, educational, and government access for the McMinnville community.

Transient Lodging Tax Fund

This fund, established in fiscal year 2013-14, accounts for transient lodging taxes collected from the occupants of temporary lodgings, such as hotels and motels. While Oregon law requires that at least 70% of the net revenue collected as transient lodging tax be used to fund tourism promotion, the remaining 30% may be appropriated at the City Council's discretion. The proposed budget transfers this discretionary 30% from the Transient Lodging Tax Fund to the General Fund.

Emergency Communications Fund

This fund accounts for the City's participation in the 911 Central Emergency Dispatch Center operated by Yamhill Communications Agency (YCOM). Funds are transferred from the General Fund (Police and Fire) to the Emergency Communications Fund. The City's member contribution to YCOM is then paid from the Emergency Communications Fund.

Street Fund

The principal revenue for this fund is state gas taxes, which are collected by the State of Oregon, turned over to the City, and spent according to provisions in Article IX, Section 3 of the Constitution of the State of Oregon. Gas tax revenue is used to pay for street maintenance, pavement repairs, equipment purchases, and street lighting.

Airport Maintenance Fund

This fund accounts for fees for airport services, including building, hangar, and land lease rental payments. Revenue is committed for airport operations. In addition, Federal Aviation Administration (FAA) and ODOT Connect Oregon grant revenues are accounted for in this fund. FAA and State grant dollars are used for runway and taxiway rehabilitation and reconstruction.

Building Fund

Income in this fund is primarily fees for building inspections and plan review of residential, commercial and industrial projects. State law mandates that building plan review fee income must be dedicated to the building inspection program. In FY2019-20 this fund was reclassified from an enterprise fund to a special revenue fund.

Governmental Funds: Capital Projects Funds

Capital projects funds account for the acquisition and construction of major capital projects other than those accounted for in City enterprise fund (Wastewater Services Fund).

Transportation Fund

The Transportation Fund is used to account for federal highway funds, which the City exchanges with the State of Oregon. Federal exchange dollars are used for street resurfacing projects, including overlays, slurry seals, etc. This fund also includes transportation system development charges (SDCs) that are assessed on new construction and that can only be used for capital projects that increase system capacity. Proceeds from general obligation bonds issued in 2018 are also included in this fund.

In 2013, the City entered into a loan agreement with the Oregon Transportation Infrastructure Bank to fund the City's share of the local match for the Newberg-Dundee bypass project. The City makes principal and interest payments on the loan with Oregon federal exchange dollars.

Park Development Fund

This fund is used to account for the \$9.1 million 2001 Park System Improvement bond proceeds which has been fully spent out in FY2019-20. Other revenues include park system development charges (SDCs), grants, and donations which are used for park system expansion and improvements.

Wastewater Capital Fund

This fund is used to account for the design and construction of major wastewater system capital projects, including expansion of the Water Reclamation Facilities (WRF), wastewater conveyance system, and inflow and infiltration (I&I) projects. Major revenue sources are system development charges (SDCs) and sewer user fees, which are transferred from the Wastewater Services Fund.

Governmental Funds: Debt Service Fund

Debt Service Fund

This fund accounts for the City's property tax debt service levy used to pay principal and interest on general obligation bonds.

Business Type Activies: Enterprise Funds

Enterprise funds account for acitivities for which a fee is charged to external users of goods or services. Enterprise funds are intended to be self-supporting.

Wastewater Services Fund

The primary income in the Wastewater Services Fund is sewer user fees. Wastewater Services staff operates and maintains the Water Reclamation Facility (WRF), pump stations, laboratory, conveyance system, and pretreatment programs.

Ambulance Fund

This fund was used to account for revenues and expenditures for emergency ambulance services provided to the community. This fund was closed in FY2019-20 because the fund had not been self-supporting for over a decade. Fund information is included in the document to meet compliance requirement to report three years of prior year activity.

Internal Service Funds

Internal Service Funds account for operations that provide services to other departments of the City on a cost-reimbursement basis.

Information Systems and Services Fund (IS)

This fund accounts for information technology services provided to operating departments by the IS Fund. Operating departments reimburse the IS Fund for all costs incurred. Personnel Services expenses for computer support are shown as Transfers Out expenditures in the departments and as Transfers In in the IS Fund. Expenses for equipment, hardware and software are reimbursed directly and are shown as expenditures in the operating departments; the IS Fund records corresponding Charges for Services revenue.

Insurance Services Fund

The Insurance Services Fund charges operating departments for the cost of property, liability and workers' compensation premiums and claims. Expenses are recorded in the operating departments as Materials and Services (property and liability) and Fringe Benefits (workers' compensation). The Insurance Services Fund records corresponding Charges for Services revenue.

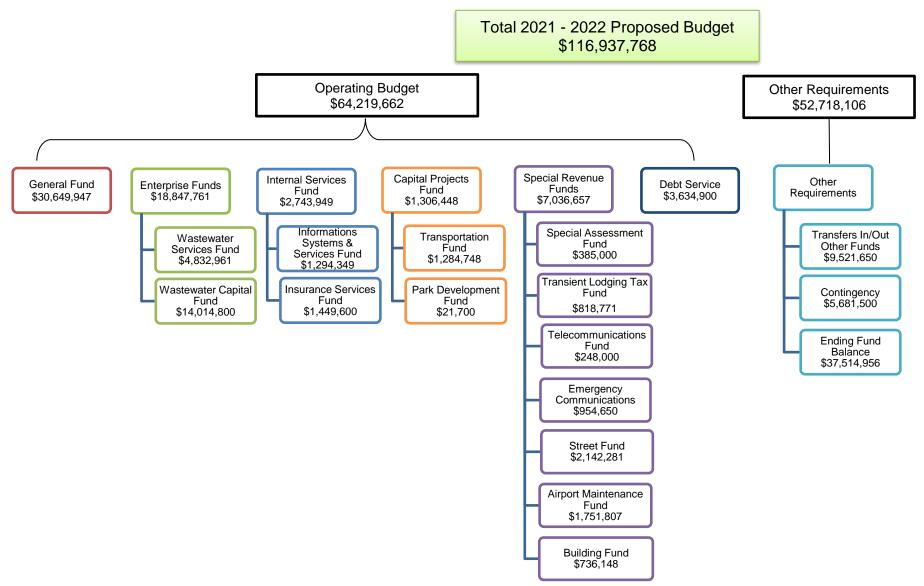
Budget Organization Chart: The chart on the following page separates the components of the "Operating Budget" from "Other Requirements." The total "Operating Budget" (\$64.2 million) includes Personnel Services, Materials and Services, Capital Outlay, and Debt Service expenditures. "Other Requirements" include Transfers Out to other funds, Contingencies, and Ending Fund Balances (\$52.7 million).

Total "Operating Budget" and "Other Requirements" in the 2021-22 proposed budget are \$116.9 million.

Urban Renewal Funds

For budgeting purposes, the McMinnville Urban Renewal District is treated as an entity separate from the City. The annual budget for the Urban Renewal District is adopted by the McMinnville Urban Renewal Agency Board. Therefore, the Urban Renewal Fund and Urban Renewal Debt Service Fund are not included in the City Budget Organization Chart on the following page. Transactions between the City and Urban Renewal are shown as Transfers In or Transfers Out in the City's General Fund.





DEBT OVERVIEW



Debt Overview

Debt Outstanding

The City issues debt to pay for major capital improvement projects and for acquisition of capital assets. The number of years the debt is outstanding must be equal to or less than the useful life of the capital asset. The City has also executed a low interest rate bank loan to refinance the City's PERS transition liability, which carried a much higher interest rate.

The 2021-22 proposed budget includes appropriations for principal and interest payments on the City's outstanding debt obligations, including the City's general obligation (GO) bond debt, full faith and credit obligations (FFCO), and capital leases.

The City does not plan for any new external debt obligations in FY2021-22 and opted not to add more internal borrowings for five-year terms on an interfund basis for capital purchases.

General obligation (GO) bonds - Debt service is paid with property taxes levied specifically for that purpose, therefore GO bonds must be approved by the voters. At June 30, 2021, the City's total amount of GO bond debt will be \$22,360,000.

In November 2014, the voters approved \$24.0 million in GO bonds for transportation improvement projects. The City issued the first series of transportation bonds for \$16.0 million in 2015 and issued the remaining \$8.0 million in February 2018.

The City's GO bond debt also includes \$12.8 million in refunding bonds. Refunding bonds are generally issued to realize debt service savings when new bonds are sold at interest rates significantly below the rates of the original bond issue. The City issued refunding bonds in 2011 to refinance the 2001 Park System Improvement Bonds and in 2015 to refinance the 2006 Public Safety Facilities bonds. These bonds will mature in 2021 and 2027, respectively.

Full faith and credit obligations (FFCO) - This type of debt is secured by the City's full faith and credit, including general fund resources. Additional taxes outside the constitutional limit may not be imposed to pay debt service on these obligations. FFCOs are typically financing agreements or loans from a financial institution. FFCO debt may be issued for construction of capital projects or acquisition of capital assets. FFCO obligations may be issued for other purposes, as well, and must be approved by the City Council.

The City has executed three financing agreements related to capital projects and the acquisition of capital assets, including an ODOT loan to fund a portion of the Dundee Bypass project, maturing in 2036; a bank loan for street improvements in the Urban Renewal District, maturing in 2032; and a financing agreement to purchase Fire vehicles and equipment, maturing in 2024. In 2016, the City also entered into a financing agreement to refinance the City's PERS transition liability, maturing in 2028.

Capital leases – Capital leases are full faith and credit obligations granting use of equipment or property for a given period with ownership conferred at the end of the term of the agreement. A capital lease is considered debt because it is, in effect, a financing agreement. In 2017-18, the City issued a five-year capital lease for three Police Department patrol vehicles and in 2019-20 payments on an additional five-year capital lease for three additional Police vehicles began. Leasing vehicles instead or purchasing them outright facilitates management of the Police Department fleet and spreads the cash flow impact over the five-year lease term. The 2019-20 year also included a seven-year capital lease for an emergency communications system upgrade.

Internal borrowing – the City anticipates being reimbursed for its FFCO for street improvements in the Urban Renewal Area from the tax increment received by that entity.

Fund Definitions – Budget Basis

The City has also executed five additional internal borrowings (\$760,000) for capital needs in the general fund financed by the millions in excess cash held by the Wastewater Capital Fund (WWC). FY2021-22 has \$160,000 budgeted in repayments, principal and interest) for these loans.

Internal debt arrangements, allowed under state law for municipal capital needs for a maximum term of ten years, allows the borrowing fund access to cash at a lower interest rate than is typically available from commercial alternatives while also earning the lending fund higher interest on its available cash balance than can typically be made in the allowable investment types for municipal funds. The WWC fund balance has been built by rate payers to accumulate funds for future capital investments in the city's sewer system, saving rate payers a higher cost of capital if the WWC were to issue bonds or otherwise commercially finance those large capital needs.



Statement of Bonds and Loans Outstanding 2021-2022 Proposed Budget

	Date of Issue	Date of Maturity	Am	ount of Issue	Rate of Interest		outstanding 6/30/2021	20	Maturing 021 - 2022 Principal	20	Maturing 021 - 2022 Interest
General Obligation Bonds											
Debt Service Fund: 2015 Public Safety Civic Building Refunding Bonds	4/16/2015	2/1/2027	\$	7,235,000	2.50 - 5.00%	\$	4,425,000	\$	650,000	\$	221,250
2011 Park Improvement Refunding Bonds	10/6/2011	2/1/2021	\$	5,590,000	2.00 - 4.00%	\$	615,000	\$	615,000	\$	12,300
2015 Transportation Bonds	4/16/2015	2/1/2030	\$	16,085,000	2.50 - 5.00%	\$	10,735,000	\$	980,000	\$	481,750
2018 Transportation Bonds TOTAL - General Obligation Bonds	2/28/2018	2/1/2033	\$	7,915,000 36,825,000	3.00 - 4.00%	\$	6,585,000 22,360,000	\$	465,000 2,710,000	\$	209,600 924,900
Full Faith and Credit Obligations											
General Fund - Fire Department: 2014 Fire Equipment Loan	5/20/2014	6/30/2024	\$	1,370,000	3.10%	\$	811,332	\$	90,839	\$	24,453
General Fund - Non-Departmental: 2016 PERS Refinacing Loan 2016 Urban Renewal Agency Loan	10/31/2016 10/31/2016	8/1/2027 8/1/2031		3,525,860 2,192,300	2.73% 2.04%	\$	2,486,310 1,762,180	\$	316,540 152,120	\$	65,753 35,177
Transportation Fund: 2013 ODOT Dundee Bypass Loan TOTAL - Full Faith and Credit Obligations	7/1/2013	1/25/2036	\$	3,209,600 10,297,760	2.26%	\$	2,440,327 7,500,149	\$	146,097 705,595	\$	55,151 180,534
Capital Leases (Lease-purchase Agreements)											
General Fund - Police Department: 2017 Police Department Vehicles 2019 Police Department Vehicles 2019 Emergency Communications Radio Equipment TOTAL - Capital Leases	3/10/2018 7/15/2019 5/14/2019	3/10/2022 7/15/2024 9/15/2026	\$	136,045 153,497 228,449 517,991	6.45% 3.88% 4.15%	\$ \$ \$ \$	28,851 92,009 164,787 285,647	\$ \$ \$	28,851 29,510 30,333 88,694	\$ \$ \$	1,861 3,570 6,839 12,269
TOTAL - Debt			\$	47,640,751		\$	30,145,796	\$	3,504,289	\$	1,117,703

PERSONNEL SERVICES SUPPLEMENTAL INFORMATION

- Personnel Services Overview
 - Personnel Service and Volunteer Comparisons
- Salary Schedules
 - General Service Employees Semi-Monthly
 - Police Union Semi-Monthly
 - Fire Union Semi-Monthly
 - Supplemental

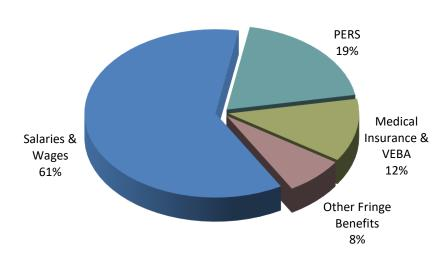
Introduction

City of McMinnville personnel services expenditures account for 38% of the City's total 2021-22 proposed budget expenditures and include salaries and wages and fringe benefits for all City employees. In the 2021-22 proposed budget, total personnel services cost for all funds is \$27.8 million.

The chart below illustrates the composition of personnel services expenditures.

Personnel Services Expenditures





Salaries and Wages

Salaries and wages include compensation to regular full time, regular part time, and temporary employees:

 Regular full time employees are compensated with a semimonthly salary and receive full fringe benefits.

- Regular part time plus employees work twenty or more hours a week and are compensated on an hourly basis with limited fringe benefits.
- Regular part time employees work nineteen hours or less a week and are compensated on an hourly basis. They receive only those fringe benefits required by law.
- <u>Temporary</u> employees are extra help positions compensated on an hourly basis. They receive only those fringe benefits required by law.

Benefits

Total fringe benefits account for 39% of total *personnel services* expenditures, or \$10.8 million in the 2021-22 proposed budget. PERS and medical insurance/VEBA costs combined are \$8.8 million for all City employees. Therefore, changes in costs for these fringe benefits have a significant impact on the City's budget.

Retirement

The table below shows PERS rates (Public Employees Retirement System, Tier 1/Tier 2), OPSRP (Oregon Public Service Retirement Plan), IAP (Individual Account Program), and PERS Transition Liability (amount needed to pay off PERS related debt service):

		Employer (<u>Contribution</u>
		2019-21	2021-23
•	PERS Tier 1/Tier 2 members	28.4%	27.8%
•	OPSRP General Service members	18.5%	20.8%
•	OPSRP Police and Fire members	23.2%	25.1%
•	IAP – all members	6.0%	6.0%
•	Transition Liability – all members	2.3%	2.3%

Approximately 29% of the City's PERS eligible employees are Tier 1/Tier 2 members; 42% are OPSRP General Service members; and 29% are OPSRP Police and Fire members. To be eligible for PERS,

an employee must work 600 or more hours in a year. Interestingly, with the newly legislated PERS retiree workback program that requires employers to now pay into the retirement system for these employees, the proportion of PERS Tier 1/Tier2 employees in the City workforce increased in the last year.

Medical Insurance

For 2022, the City's medical insurance premiums are expected to increase by 6% for members of the police union and 5.25% for the rest of staff, steeper cost growth when compared to last year's 3.6% increase.

General services employees have a high deductible health insurance plan, choice between two similar plans and VEBA accounts. A VEBA account is a healthcare cost reimbursement account, funded by the employer, which helps defray the cost of the higher deductibles. Only employees choosing health insurance coverage through the City are eligible for a VEBA account. The 2021-22 budget proposes that the City contribute 100% of the copay plan deductible to general service employee VEBA accounts for the 2022 plan year. General services employees pay 10% of their health insurance premium.

Pursuant to the terms of the collective bargaining agreement (CBA) in effect July 1, 2018, Fire union members pay 10% of the premium for a higher deductible copay plan and the City contributes 100% of the plan deductible to Fire union member VEBA accounts.

The Police collective bargaining unit is part of the Oregon Teamsters Employer Trust (OTET) insurance plan, which also includes a \$150 deductible and 90% /10% coinsurance. Police Union members pay 5% of the premium and the City pays the remaining 95%.

Other Fringe Benefits

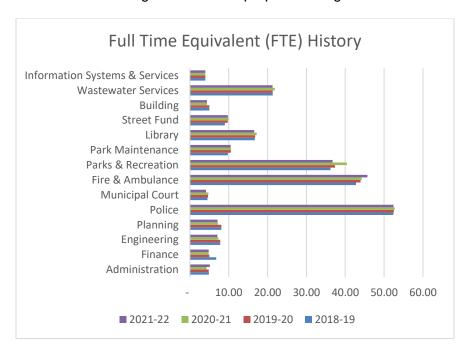
Other fringe benefits provided to employees by the City include FICA (Social Security and Medicare), life insurance, long term disability

insurance, workers compensation insurance, unemployment benefits, and an employee assistance program.

Fringe benefits provided to volunteers include workers compensation insurance, life insurance for public safety volunteers, and monthly retirement benefits for qualifying Fire Department volunteers.

Change in Personnel

The 2021-22 proposed budget reflects an overall decrease of 3.57 full-time equivalent (FTE) positions. The graph below shows changes in FTE from 2018-19 through the 2021-22 proposed budget.



The FY2021-22 budget includes cost savings measures in personnel with furlough days and holding vacancies open. Furlough savings are estimated at \$300,000 across the General Fund, Street Fund and Building Fund. Vacancies total a reduction in 5.25 FTE across a handful of departments over the year. Neither of these budget reduction actions

affect the FTE data for FY2021-22 as the vacancy savings are not considered actual staffing reductions. The only department in the city with a budgeted staffing increase of any significance is the Fire Department which includes a pending federal award to support hiring five additional firefighters.

The tables immediately following this overview provide more detailed information:

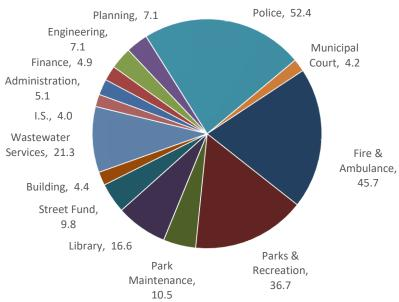
- Table #1 Five-year trend of FTE, including FTE in the "Proposed 2021-22" budget, by department
- Table #2 Change in FTE from the "2020-21 Adopted to 2021-22 Proposed Budget," by position
- Table #3 Current number of employees and City volunteers, by department
- Table #4 Volunteer Roster Illustrates number of volunteers that participate in the City's volunteer programs

Cost of Living Adjustment (CoLA)

The City's annual CoLA is based on the Consumer Price Index for Urban Wage Earners and Clerical Workers (CPI-W) for the second half of the year. This year the CPI was 1.31%. In FY2021-22, the typical CoLA will not be applied for general service employees; instead the budget includes funds to cover the cost of the initial year implementation of the wage classification and compensation study that will bring any employees currently being paid under market levels to a more appropriate compensation level. For both bargaining units, the 2021-22 proposed budget includes the contract minimum CoLAs of 2%.

The chart to the right shows FTE included in the 2021-22 proposed budget.





Significant Department Changes - General Fund

The 2021-22 proposed budget for the **General Fund** reflects 10 furlough days for general service employees including line staff, supervisors and department heads.

The largest departmental FTE reduction is seen in **Parks and Recreation**. The 3.66 FTE reduction relative last year is largely due to an over estimate in last year's FY2020-21 budget of seasonal and year-round recreational programming. During FY2020-21, the actual part-time work force was not staffed up and, indeed, many seasonal employees were laid off in the spring of 2020. The FY2021-22 budget includes the department's best assessment of programming and, therefore, staffing levels needed for next year. While Table #2 shows this budgeted decline, the Parks and Recreation department part-time work force numbers are trending higher in actual terms relative the last year of Covid-19 shut downs.

For the **Fire Department**, the combined fire fighter/EMT workforce is represented in the general fund and includes an increase of 5 FTE in grant-funded firefighters; the Feb 2022 hire date translates to 2.1 FTE increase in FY2021-22 relative the prior year.

In **Administration**, a net increase relative FY2020-21 is seen for three reasons: the prior year had mid-year hire dates (and partial FTEs) for both the City Attorney and Legal Assistant, two summer internships were formalized with FTE values and the half time clerical position historically shared with the Municipal Court was restored.

Municipal Court shows a net decline in FTE; 80% of the decline is represented by the shared clerk with Administration now more properly shown in its home department. The balance is represented by a reduction in the bailiff position as it is not needed in a remote court setting.

Summary

Personnel services expenditures in the 2021-22 proposed budget reflect the City's efforts to maintain the current service level requirements of the public while making some progress towards a more sustainable long term financial footprint that includes a reserve adequate to the City's needs and in line with national best practices. For additional information, please refer to the **Budget Message** in the **Budget Officer** section of this document.

For additional information regarding FTE in General Fund Departments, please refer to the **Budget Summaries** included with each Department.

Table #1

City of McMinnville Full Time Equivalent (FTE) Five-Year Trend

Department	Adopted 2017-18	Adopted 2018-19	Adopted 2019-20	Adopted 2020-21	Proposed 2021-22
Administration	3.90	4.90	4.86	4.31	5.13
Finance	6.88	6.80	5.00	4.85	4.85
Engineering	7.92	7.82	7.82	7.32	7.08
Planning	3.65	8.10	8.10	7.19	7.12
Police	48.55	52.37	52.49	52.70	52.43
Municipal Court	4.52	4.52	4.67	4.78	4.15
Fire	15.57	16.88	43.92	44.22	45.70
Parks & Recreation	36.39	36.18	37.35	40.38	36.72
Park Maintenance	9.05	9.80	10.55	10.59	10.49
Library	15.42	16.71	16.81	16.72	16.56
General Fund - Total	151.85	164.08	191.57	193.06	190.23
Street Fund	8.82	9.01	9.76	9.93	9.79
Building	3.75	5.00	5.00	4.40	4.38
Wastewater Services					
Administration	2.10	2.10	2.10	2.10	2.10
Plant	9.42	9.40	9.46	9.96	9.39
Environmental Services	4.45	4.44	4.38	4.39	4.38
Conveyance Systems	5.40	5.40	5.40	5.40	5.40
Wastewater Services - Total	21.37	21.34	21.34	21.85	21.27
Traditional Convides Total	21.07	21.04	21.04		
Ambulance	25.02	25.89			
Information Systems & Services	4.00	4.00	4.00	4.00	4.00
Total City Employees - FTE's	214.81	229.32	231.67	233.24	229.67
Difference from prior year				<3.	57>

City of McMinnville

Change in Full Time Equivalent (FTE) 2021 Adopted to 2022 Proposed Budget

Positions - By Department	Change in FTE	Positions - By Department	Change in FTE	Positions - By Department	Change in FTE
Administration*		Municipal Court*		Park Maintenance	
City Attorney	0.17	Court Clerk II	(1.00)	Extra Help - Park Maintenance	(0.10)
Legal Assistant	0.50	Court Clerk I	0.60		(0.10)
Paralegal	(0.38)	Interpreter	(0.06)		
Administrative Assistant	0.25	Extra Help - Municipal Court Security	(0.17)	Library	
Extra Help - Administration	0.15		(0.63)	Library Assistant - Childrens	(0.13)
Extra Help - Legal	0.13			Library Assistant - Circulation	0.11
	0.82	<u>Fire</u>		Program Assistant	(0.12)
		Firefighters (5 grant positions for 2/1/22 hire)	2.10	Extra Help - Library Assistant	(0.02)
<u>Finance</u>		Extra Help - Fire	(0.34)	•	(0.16)
No changes	0.00	Extra Help - Clerical	(0.28)		
			1.48	Street	
<u>Engineering</u>				Extra Help - Streets	(0.14)
Engineering Technician	0.50	Parks & Recreation			(0.14)
Permit Technician - Combined Departments	(0.50)	Extra Help - Aquatics I, II, & III (Office)	(0.22)		
Extra Help - Engineering	(0.24)	Extra Help - Aquatics I, II, & III (Lifeguard)	(1.35)	<u>Building</u>	
	(0.24)	Extra Help - Aquatics I, II, & III (Swim Lessons)	(0.25)	Permit Technician - Combined Departments	(0.02)
		Extra Help - Aquatics I, II, & III (Fitness Classes)	(0.10)		(0.02)
<u>Planning</u>		Extra Help - Community Center	(0.83)		
Permit Technician - Combined Departments	0.27	Classes & Programs Labor	(0.64)	Wastewater Services	
Extra Help - Project Manager	(0.34)	Program Assistant (Adult Sports)	(0.05)	Senior Operator	(0.50)
	(0.07)	Program Assistant (Youth Basketball)	(80.0)	Extra Help - Wastewater Services (Plant)	(0.07)
		Program Assistant (Youth Baseball/Softball)	(0.03)	Extra Help - Wastewater Services (Environment	(0.01)
Police		Extra Help - RP Labor (Youth Basketball)	(0.11)		(0.58)
Extra Help - Police Reserves	(0.01)	Extra Help - RP Labor (Youth Baseball/Softball)	(0.04)		
Extra Help - Park Ranger	(0.23)	Recreation Program Manager - Senior Center	(1.00)		
Extra Help - Park Investigations	(0.03)	Recreation Program Supervisor - Senior Center	1.00	Information Systems	
	(0.27)	Program Assistant (Wortman Park Café)	0.04	No changes	0.00
		,	(3.66)	-	
				Total Change in Full Time Equivalent (FTE)	(3.57)

^{* 0.50} FTE for clerical has traditionally supported Admin.

Note: Furloughs and vacancies are not reflected in the FTE.

Table #3

City of McMinnville Number of Employees and Volunteers March 2021 Actual

	Emplo	yees	<u>Volunteers</u>	Grand
Department	Full Time	Part Time	See Volunteer Roster	Total
Administration	4	1	22	27
Finance	5		-	5
Engineering	6	_	_	6
Planning	7	_	50	57
Police	48	3	10	61
Municipal Court	3	3	-	6
Fire				
Fire Administration & Operations	16	_	50	66
Fire Prevention & Life Safety	2	_	_	2
Ambulance	24	1	_	25
Parks & Recreation				
Administration	1	_	-	1
Aquatic Center	3	13	-	16
Community Center & Rec Programs	1	2	2	5
STARS Day Camp	-	-	-	-
Kids On The Block	-	1	-	1
Recreation Sports	1	1	94	96
Senior Center	1	-	29	30
Park Maintenance	8	-	295	303
Library	9	13	115	137
General Fund - Total	139	38	667	844
Street	9	1		10
Airport Maintenance			6	6
Building	3	1		4
Wastewater Services				
Administration	2			2
Plant	9	1	-	10
Environmental Services	4	ı	-	4
Conveyance Systems	6	-	-	6
Wastewater Services - Total	21	<u>-</u>		22
Wastewater Services - Total				
Information Systems & Services	4			4
Total City Employees & Volunteers	176	41	673	890

City of McMinnville Volunteer Roster - 2020

	# of	
Department	Volunteers	Notes
Administration		
City Council	7	
Budget Committee	7	
Diversity & Equity Inclusion Advisory Committee	8	
	22	
Police		(a) Police Reserves are not paid a wage for their volunteer efforts; however, the Reserves are
Police Reserves (a)	2	paid for security at events such as weddings, soccer games, and school paid functions.
Other Police Volunteers (b)	8	(b) Other Police Volunteers include the police auxiliary and police parking patrol.
	10	
Library		
Volunteers	115	
Building		
Board of Appeals	_	
Building Code Advisory Board	_	() = 1
Building Gode Advisory Board		(c) Fire & EMS Volunteers are paid a reimbursement for emergency calls based on a point basis computed on number of calls.
Planning		computed on number of calls.
Historic Landmarks Committee	6	(d) The McMinnville Swim Club and High School host a variety of competition swim events at the
Landscape Review Committee	5	Aquatic Center during which parents and other community members assist. There are approximately 45
McMinnville Affordable Housing Task Force	11	volunteers for these events.
McMinnville Urban Area Management Commission	7	(e) The Survival Swimming Program provides up to 8 hours of swimming instruction specifically
McMinnville Urban Renewal Advisory Committee	11	targeting water safety skills. For the past 35+ years this program has taught every 3rd grade classroom
Planning Commission	10	in the McMinnville School District. In addition. Amity, and many private schools in McMinnville participate
	50	in this program. The program utilizes approximately 75 volunteers (recruited by school PE teachers) to teach basic swimming and survival skills to the kids. Aquatic Center staff train and supervise the
Fire & Ambulance		volunteers and provide advanced swimming and water safety instruction.
Fire & EMS Volunteers (c)	50	·
• •	50	
	·	
Parks & Recreation		
Aquatic Center (d) (e)	-	
Community Center	2	(f) Recreational Sports Volunteers serve as head coaches for youth sports teams. Many of
STARS Day Camp	-	these volunteers were coaches for multiple sports. These 94 people coached 104 teams. This
Recreational Sports (f)	94	number does not include the many unofficial volunteers who assisted the head coaches at
Senior Center Volunteers (g) Park Project Volunteers	29 205	practices, games.
Park Project Volunteers	295	(g) Senior Center Volunteers contributed over 880 hours of their time this year helping in the front office, Wortman Park Cafe, special events, support groups, entertainment, grounds & building
	420	maintenance, class & program instructors, guest speakers, library, Wortman Park Art Gallery, and Friends
Airport Airport Commission	6	of McMinnville Senior Center. *Due to COVID-19, volunteer hours were significantly less.
VII horr corrillission		
T (1) (1) (1)		
Total Volunteers	673	

City of McMinnville SEMI-MONTHLY SALARY SCHEDULE - GENERAL SERVICE EMPLOYEES

July 1, 2021

No COLA - Year 1 implementation of Class & Comp study pending

Classification Title	Range	Step A	Step B	Step C	Step D	Step E	Step F
City Attorney Community Development Director	365	4,638	4,868	5,113	5,369	5,636	5,918
Fire Chief Police Chief	364	4,523	4,749	4,988	5,236	5,499	5,772
Finance Director	361	4,201	4,412	4,632	4,863	5,106	5,363
Planning Director	359	3,998	4,199	4,408	4,629	4,859	5,104
Fire Marshal Operations Chief - Fire Police Captain - Field Operation Police Captain - Inv & Supp Div	358	3,901	4,094	4,300	4,515	4,742	4,978
Parks & Recreation Director	357	3,805	3,997	4,196	4,406	4,626	4,857
Information Systems Director Library Director	355	3,622	3,803	3,995	4,193	4,404	4,623
Wastewater Services Manager	354	3,535	3,710	3,896	4,089	4,296	4,511
Building Official Superintendent - Public Works Training Division Chief - Fire	352	3,363	3,533	3,709	3,894	4,087	4,294
Deputy City Attorney	350	3,202	3,361	3,531	3,706	3,891	4,085
Engineering Services Manager Human Resources Manager	349	3,124	3,279	3,443	3,615	3,795	3,987
Information Systems Analyst III Operations Superintendent - WRF Senior Planner Supvr - Environmental Svcs - WRF	344	2,759	2,900	3,043	3,196	3,355	3,523
Building Inspector III	343	2,694	2,829	2,969	3,117	3,273	3,435
Project Manager - Engineering Supervisor - Park Maintenance Supervisor - SS & SD Maintenance	342	2,627	2,758	2,897	3,041	3,194	3,353

Classification Title	Range	Step A	Step B	Step C	Step D	Step E	Step F
Supervisor - Street Maintenance							
Community Center Manager Recreation Program Mgr - Aquatic Recreation Program Mgr - KOB Recreation Program Mgr - Seniors Recreation Program Mgr - Sports Support Services Mgr -Police	340	2,500	2,625	2,756	2,895	3,039	3,193
Associate Planner Building Inspector II City Recorder GIS/CAD System Specialist Information Systems Analyst II Legal Assistant Paralegal	339	2,441	2,562	2,691	2,825	2,965	3,114
Library Services Manager Sr Environmental Tech	338	2,378	2,499	2,624	2,755	2,893	3,037
Sr Laboratory Tech - WRF	337	2,321	2,439	2,561	2,689	2,824	2,964
Engineering Technician Senior Accountant Sr Mechanic/SCADA Tech - WRF	336	2,267	2,377	2,498	2,623	2,753	2,892
Building Permit Coordinator Information Systems Analyst I Planning Analyst Senior Operator - WRF	335	2,211	2,320	2,438	2,558	2,687	2,822
Librarian III - Children's Svcs Librarian III - Circulation Librarian III - Reference	334	2,157	2,263	2,376	2,496	2,621	2,752
Senior Utility Worker - Pk Maint Senior Utility Worker - Street Senior Utility Worker - WWS	333	2,103	2,210	2,319	2,436	2,556	2,683
Accountant II Accountant II - Payroll Assistant Planner Court Administrator - MC Environmental Tech II	332	2,052	2,156	2,262	2,375	2,495	2,620

Classification Title	Range	Step A	Step B	Step C	Step D	Step E	Step F
Mechanic - WRF Office Manager - Fire							
Code Compliance Officer II Operator II - WRF Rec Program Supervisor - Aquatic Rec Program Supervisor - SC	331	2,002	2,102	2,208	2,318	2,435	2,555
Accountant I Laboratory Technician - WRF Librarian II - Children's Librarian II - Reference Librarian II - Young Adult Mechanic - Public Works Operations Supp Specialist - PW Operations Support Spec - Fire	330	1,953	2,051	2,155	2,261	2,373	2,494
Code Compliance Officer I Facilities Maint Tech-PD&CivHall Permit Technician - Comb Depts Utility Worker II - Public Works Utility Worker II - Street Utility Worker II - WWS	329	1,905	2,001	2,101	2,207	2,317	2,433
Senior Court Clerk - MC	328	1,860	1,952	2,050	2,154	2,260	2,372
Operator I - WRF Rec Program Coord II - Aquatic Rec Program Coord II - SC & CC	327	1,815	1,904	1,999	2,100	2,205	2,316
Admin Assistant/HR Analyst Librarian I - Children's Librarian I - Reference Librarian I - Technical Services Support Services Technician-Fire	326	1,769	1,859	1,951	2,049	2,153	2,259
Admin Spec II - Public Affairs Administrative Spec II - Aquatic Court Clerk II - MC Utility Worker I - Public Works Utility Worker I - Street	324	1,685	1,768	1,857	1,951	2,048	2,152
Library Tech Assistant	322	1,602	1,684	1,767	1,855	1,950	2,047

Classification Title	Range	Step A	Step B	Step C	Step D	Step E	Step F
Library Tech Asst - Children's							
Library Tech Asst - Circulation							
Library Tech Asst - Reference							
Library Tech Asst - Tech Svcs							
Court Clerk I - MC	320	1,525	1,602	1,683	1,766	1,854	1,949
Library Asst - Children's							
Library Asst - Circulation							
Library Asst - Technical Svcs							
Office Specialist II - WRF							
Office Specialist I - Police	318	1,453	1,524	1,601	1,682	1,766	1,853
Recreation Specialist - CC	316	1,384	1,452	1,523	1,600	1,682	1,765
Library Page	307	1,108	1,163	1,221	1,283	1,345	1,413

City of McMinnville SEMI-MONTHLY SALARY SCHEDULE - MISCELLANEOUS

July 1, 2021

No COLA

Classification Title	Range	Step A	Step B	Step C	Step D	Step E	Step F
City Manager	099	6,902					

Other / Certification Pay - General Service Employees					
Title	Amount				
Pager Pay	19.53 / Day				
Plumbing Premium Pay	124.50				
Sick Leave Bonus	75% of 4 Hours Pay				
10-Year Longevity Bonus - to Deferred Compensation	37.50				
20-Year Longevity Bonus					
(i) To Deferred Compensation	75.00				
(ii) Additional Salary	75.00				
(iii) Additional Vacation	2 Hours				

City of McMinnville SEMI-MONTHLY SALARY SCHEDULE - POLICE UNION EMPLOYEES

July 1, 2021

2% Proposed COLA Increase

Classification Title	Range	Step A	Step B	Step C	Step D	Step E	Step F	
Police Sergeant - 12 Hour	165	3,185	3,346	3,511	3,687	3,871	4,065	
Police Sergeant	160	3,032	3,183	3,346	3,511	3,687	3,871	
Police Corporal - 12 Hour	158	2,964	3,111	3,268	3,431	3,605	3,783	
Police Corporal	157	2,823	2,964	3,111	3,268	3,431	3,605	
Police Officer - 12 Hour	155	2,756	2,895	3,041	3,192	3,354	3,519	
Police Officer	150	2,625	2,756	2,895	3,041	3,192	3,354	
Parking Enforcement Specialist Police Evidence & Property Tech	130	2,090	2,195	2,307	2,420	2,541	2,666	
Police Records Specialist	120	1,944	2,042	2,143	2,250	2,364	2,481	

Other / Certification Pay - Police Union Employees						
Title	Amount	Percent	Range	Step		
AA / AS Degree	67	2%	150	F		
BA / BS Degree	134	4%	150	F		
Intermediate Certificate	134	4%	150	F		
Advanced Certificate	268	8%	150	F		
Bilingual	168	5%	150	F		
Bilingual - Court Certified	335	10%	150	F		
ASL Certified	168	5%	150	F		
Detective (including sergeant)	168	5%	150	F		
K-9	168	5%	150	F		
School Resource Officer	168	5%	150	F		
Police Training Officer	1.94 / Hour	5%	150	F		
Motorcycle Duty	1.94 / Hour	5%	150	F		
Officer in Charge	1.94 / Hour	5%	150	F		
Fitness Incentive - 12 months	400					
Fitness Incentive - 6 months	200					

Extra Help - Police Employees						
Amount	Step					
150	R					
150	R					
150	R					
OT Rate						
	150 150 150					

City of McMinnville SEMI-MONTHLY SALARY SCHEDULE - FIRE UNION EMPLOYEES

July 1, 2021

Salary Adjustment & COLA Increases Pending Negotiations

Classification Title	Range	Step A	Step B	Step C	Step D	Step E	Step F
Fire Battalion Chief	245	3,353	3,520	3,695	3,879	4,074	4,278
Fire Lieutenant	235	3,010	3,159	3,318	3,482	3,658	3,839
Fire Engineer	230	2,730	2,865	3,008	3,159	3,317	3,481
Deputy Fire Marshal	225	2,832	2,974	3,122	3,278	3,441	3,615
Firefighter	220	2,599	2,730	2,865	3,008	3,159	3,317

Title	Amount	Percent	Range	Step
AA / AS Degree *	33	1%	220	F
BA / BS Degree	66	2%	220	F
Bilingual	66	2%	220	F
Field Training Officer	100	3%	220	F
Advanced Certificate	100	3%	220	F
Intermediate Certificate	166	5%	220	F
Field Training Officer Coordinator	199	6%	220	F
Paramedic	332	10%	220	F
Acting In Capacity	1.91 / Hour	7%	220	F

^{*} PT+ Firefighter will receive certification pay at 80%.

^{*} No employee hired after June 30, 2012 is eligible for Associate's Degree premium pay for an EMT related degree.

City of McMinnville Supplemental Salary Schedule

July 1, 2021

Minimum Wage Increase

Classification Title	Range	Step A	Step B	Step C	Step D	Step E	Step F	Step G	Step H
Extra Help - Finance	092 H	12.75	12.75	12.75	13.40	14.40	15.40	16.40	17.60
Extra Help - Municipal Court									
Extra Help - Building Inspector	084 H	20.00	23.00	27.68	32.00	36.00	45.56	55.14	
Extra Help - Clerical II									
Extra Help - Finance II									
Extra Help - Investigations									
Extra Help - Permit Technician									
Extra Help - Senior Operator WRF									
Extra Help - Admin	082 H	12.75	12.75	13.32	14.00	15.00			
Extra Help - Clerical									
Extra Help - Legal									
Extra Help - Planning									
Extra Help - Fire	075 H	12.75	15.50	17.50	18.50	20.75			
Extra Help - Fire Prevention	074 H	12.75	14.00	16.73					
Judge	068 H	90.17							
Municipal Court - Interpreter	064 H	20.00	30.00						
Extra Help - Library Assistant	058 H	12.75	15.00	18.18					
Program Assistant - Library									
Extra Help - Building Official	052 H	45.00	53.37	60.00	66.25	90.00			
Extra Help - Project Manager									
Extra Help - Mgmt Assistant - RS	050 H	15.85	16.33	16.82	17.32	17.84	18.37	18.93	19.49
Extra Help - Mgmt Assistant -KOB									
Extra Help -Mgmt Assistant-STARS									
Extra Help - Aquatics 4	049 H	15.60	16.07	16.55	17.05	17.56	18.08	18.63	19.19
Site Director - KOB									
Site Director - Summer STARS									
Extra Help - Aquatics 3	048 H	13.60	14.01	14.43	14.86	15.31	15.77	16.24	16.73
Program Assistant - Rec Sports	0.011		-	-			-	-	
City of Mallingvilla Salary Sahadula								/15/2021	

City of McMinnville Salary Schedule

Classification Title	Range	Step A	Step B	Step C	Step D	Step E	Step F	Step G	Step H
Program Assistant - SC Rec Program Instructor - CC Rec Program Instructor - SC Rec Program Instructor - Sports									
Assistant Site Director - KOB Assistant Site Director - STARS Extra Help - Office - Rec Sports Extra Help - Park Ranger	046 H	13.10	13.43	13.76	14.11	14.46	14.82	15.19	15.57
Extra Help - Aquatics 2	044 H	12.90	13.22	13.55	13.89	14.24	14.60	14.96	15.33
Classes & Programs Labor - CC Classes & Programs Labor - SC Extra Help - Aquatics 1 Extra Help - Community Center Extra Help - RP Labor -RecSports Extra Help - SC Events & Rentals Extra Help - Senior Center Extra Help - Senior Ctr Day Tour Rec Leadership - KOB Elementary Rec Leadership - Summer STARS	042 H	12.75	13.07	13.40	13.73	14.07	14.43	14.79	15.16
Extra Help - Park Maintenance Extra Help - Streets Extra Help - WWS	032 H	14.50	15.10						
Extra Help - Engineering	024 H	17.00							

City of McMinnville Salary Schedule 4/15/2021

GENERAL FUND BEGINNING FUND BALANCE

General Fund - Fund Balance

General Fund – Beginning Fund Balance

Beginning Fund Balance

The beginning fund balance represents the reserve amount carried forward from the previous fiscal year. At July 1, 2021, the beginning fund balance for fiscal year 2021-22 is estimated to be \$4.25 million.

- General Fund reserve --- The 2021-22 budget proposes spending down the beginning fund balance or the reserve to fund current operations. The General Fund beginning balance is *budgeted* to decrease from \$4.25 million on July 1, 2021, to \$2.38 million at year's end June 30, 2022 (reserve includes unrestricted ending fund balance and contingency). This is a *budgeted* decrease of approximately \$1.87 million over the course of the year, smaller than the decrease of \$2.35 anticipated in the FY2020-21 adopted budget.
- The City's reserve policy enacted earlier in the current fiscal year states that the general fund should target holding two months operating expense at the end of the year, with a five-year timeline for rebuilding the reserve (by FY2025-26). In the first year of the policy's existence, the reserve level increased from 0.80 months of operating reserve in FY2020-21 to 0.97 months budgeted in reserve for the end of FY2021-22, an improvement of over 20% year over year.
- The City typically achieves "savings" during the budget year. This will likely happen in FY2020-21 as well. "Savings" reflects a combination of actual revenue that exceeds budgeted amounts and actual expenditures that are less than budgeted amounts. In response to the city's new reserve policy, departments made a shift this cycle to project routine revenues and expenses tied to actual trends instead of the more conservative practice of

budgeting minimum revenue expectations and recurring costs at a level to cover what might happen in the year.

- Uncertainties remain that may affect both the beginning and ending fund balances for the general fund due to the Covid-19 pandemic and its impacts on near term charges for services revenues.
- Please see the Budget Officer's Message and Financial Overview in the introductory section of this document for additional information regarding the City's General Fund reserve.

Program (LOSAP) – LOSAP is the City's retirement benefit plan for volunteer firefighters and is included in the General Fund's budgeted beginning balance but is excluded from the calculation of the City's operating reserve level. The LOSAP Designated Fund Balance reflects funds that have been set aside to fund the program, although a formal trust has not been created. The LOSAP is administered by VFIS Benefits Division. The estimated balance for LOSAP funds at July 1, 2021 is approximately \$677,500. Expenses for the LOSAP are included in the Fire Department proposed budget for 2020-21. In the upcoming year, the Fire Department is evaluating transitioning from the current defined benefit plan to a defined contribution plan. Such as move will allow the city to continue to acknowledge the significant contributions of the volunteer firefighters to the community with a more economical and fiscally sustainable retirement benefit cost for the City.

Budget Document Report

01 - GENERAL FUND

				0. 0=::=::::::::::::::::::::::::::::::::			
2019	2020		21	Department : N/A	2022	2022	2022
ACTUAL	ACTUAL	CTUAL AMEND BUDO		Section: N/A	PROPOSED BUDGET	APPROVED	ADOPTED BUDGET
		БОРС	E 1	Program : N/A	BUDGET	BUDGET	BUDGET
				RESOURCES			
				BEGINNING FUND BALANCE			
606,790	655,396	55,396 581,3	Designat	Designated Begin FB-General Fd - LOSAP ed carryover from prior year for the Length of Service Award Program (LOS irement benefit program for volunteer firefighters.	677,500 SAP), the	677,500	677,500
6,189,458	5,847,769	47,769 4,357,4		Beginning Fund Balance d July 1 undesignated carryover from the prior year.	4,245,177	4,245,177	4,280,177
6,796,248	6,503,164	3,164 4,938,7	18	TOTAL BEGINNING FUND BALANCE	4,922,677	4,922,677	4,957,677
6,796,248	6,503,164	3,164 4,938,7	18	TOTAL RESOURCES	4,922,677	4,922,677	4,957,677

ADMINISTRATION DEPARTMENT

Organization Set - Sections	Organization Set #				
 City Manager's Office 	01-01-002				
 City Hall & City Property 	01-01-003				
 Mayor & City Council 	01-01-005				
• Legal	01-01-008				
 Community Services 	01-01-011				
 Human Resources 	01-01-012				

Budget Highlights

The Administration Department consists of six sections as listed below. These sections define the Administration Department for operating and budget adoption purposes.

City Manager's Office

Includes the City Manager and 0.40 FTE of the City Recorder.

City Hall & City Property

 Includes maintenance expenditures for City Hall, Civic Hall, and City owned property not otherwise assigned to a specific fund or department such as the Chamber of Commerce building.

Mayor & City Council

- Includes 0.60 FTE of City Recorder who is responsible for preparing City Council packets and minutes and performing other support functions for the Mayor and City Councilors.
- A small investment in affordable housing expenses is budgeted in FY2021-22.

<u>Legal</u>

Includes the City Attorney and a part time plus paralegal.

Community Services

 Includes City funded support of various community programs, including Holiday Lighting, Downtown Public Art, Yamhill County public transportation, and McMinnville Economic Development Partnership.

Human Resources

 Includes the Human Resources Manager and a part time plus support staffer budgeted with a Jan 1, 2022 start date. All full-time employees in City Administration will be taking 23 days of furloughs in late FY21 and early FY22, maintaining office hours four days a week. While it is Administration's intention to minimize the impact of this cost saving measure on interactions with the public, it is anticipated that delays will be inevitable during this 23-week period.

Core Services

City Manager's Office

- Provides leadership and management support to City government operations and the City Council.
- Coordinates the accomplishment of City Council goals.
- Provides information, support, recommendations, and advice to the Mayor and City Council.
- Represents the City, Mayor, and Council before various public and private groups.
- Responds to citizen requests and complaints on behalf of the Mayor and City Council.
- Oversees Risk Management for the City.

City Attorney's Office

- Provides legal services to the Mayor, City Council, City Manager, Department Heads, and City employees.
- Represents the City in court proceedings, administrative matters, and other forums.

Future Challenges and Opportunities

Administration - City Manager's Office

- The ability to finance growing operational and capital needs, with relatively flat revenues. Additional discussion of long-term issues is included in the City Manager's Budget Message
- Maintain and enhance the City's human resources policies, programs, and practices in order to recruit the highest quality work force and ensure its long term well-being
- Lead an organizational review of core service needs, deferred facilities maintenance, capital investment needs, process improvements and opportunities for new or enhanced revenues

Leading the City of McMinnville's response to and recovery from the COVID-19 pandemic been at center stage for the City Manager's Office for the entirety of FY2020-21 and will continue into FY2021-22. Work to date has focused on participating in the design and execution of a coordinated, multi-agency response to the health crisis including private health care providers, non-profits and other specialized venders and partners with the goal of minimizing the number of people affected by the disease and protecting the most vulnerable members of the community.

The City Manager has worked closely with staff across the agency to assure the health and safety of first responders and workers in critical infrastructure that allows for social distancing where possible and adequate personal protective equipment where it is not. Administrative functions moved to a remote-service delivery model and, wherever possible, public service functions are being conducted with phone and videoconferencing technologies or by appointment.

Monitoring the financial impacts of the crisis and positioning the City to access all the relief programs it is eligible for as they come on line has been another key activity during the pandemic. In addition, the City Manager is prioritizing linking community partners and businesses up to resources that will help to sustain the vibrant private and non-profit sector of McMinnville through this extraordinary moment in our history.



Administration - City Attorney's Office

The City Attorney joined the City in August 2020 and immediately began working on a number of legal matters from time-sensitive COVID-19 policies and procedures to an appraisal of the City's basic procurement and purchasing practices. She was also instrumental in the review and launch of administrative rules associated with the new Campaign Finance law passed by the Council in April 2020 and working with the Airport Commission on a number of complex contracting issues.

The City Attorney also manages the contract for City Prosecutor services and secure specialized legal services as needed for land use and employment law.

Administration – Human Resources

The HR Manager has worked on a number of key work force projects in FY2020-21 including a position classification and wage study, a rewrite of the City's personnel policies, addition of a Spanish bilingual certification and pay incentive policy and implementation of a webbased new hire system.

She has also spearheaded a number of COVID-19 policies and procedures, keeping the agency apprised of employment related mandates from the state and federal government and supporting the workforce as has made significant and department-specific changes to its operational norms has taken precedence over other activities.

Other city-wide projects began during FY2020-21 and will extend into FY2021-22: the establishment of a Diversity, Equity and Inclusion Advisory Committee and a branding project which will allow the City to have a more unified look and feel in its public materials.

Mac-Town 2032 Strategic Priority Focus

The Administration Department plays a central role in moving forward the work of Mac-Town 2032. FY2020-21 saw organizational development activities including a city-wide core service inventory and analysis as well as supporting all departments to establish diversity, equity and inclusion goals and measures. The City has also prioritized activities to address the housing shortage and needs of residents facing housing insecurity, particularly for those most vulnerable to the impacts of Covid-19.

Also notable in the FY2020-21 year are efforts to assure community safety in a financially sustainable manner, with a particular emphasis on a study to look at delivering ambulance and fire services in a new way for the City of McMinnville and beyond.

Additional focus will be on updated Council priorities which are still being refined as this document is being prepared. Likely objectives include:

- Identify and focus on the city's core services.
- Provide exceptional police, municipal court, fire, emergency medical services (EMS), utility services and public works.
- Strategically plan for short and long-term growth and development that will create enduring value for the community.
- Accelerate growth in living wage jobs across a balanced array of industry sectors.

- Lead and plan for emergency preparedness.
- Improve access by identifying and removing barriers to participation.



CITY GOVERNMENT CAPACITY

Strengthen the City's ability to prioritize and deliver municipal services with discipline and focus



CIVIC LEADERSHIP

Encourage a variety of leadership development opportunities to foster a culture of civic pride and involvement



COMMUNITY SAFETY & RESILIENCY

Proactively plan for and responsively maintain a safe and resilient community



ECONOMIC PROSPERITY

Provide economic opportunity for all residents through sustainable growth across a balanced array of traditional and innovative industry sectors



ENGAGEMENT & INCLUSION

Create a culture of acceptance and mutual respect that acknowledges differences and strives for equity



GROWTH & DEVELOPMENT CHARACTER

Guide growth and development strategically, responsively, and responsibly to enhance our unique character

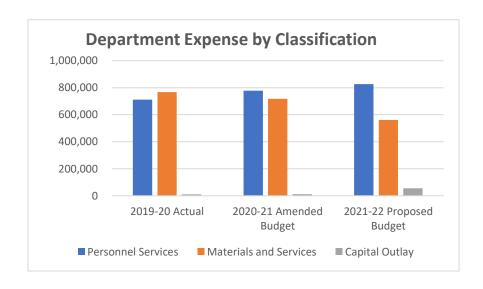


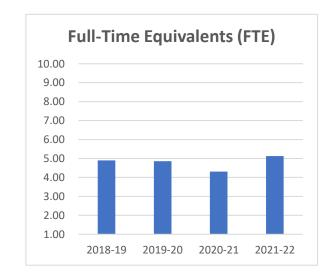
HOUSING OPPORTUNITIES (ACROSS THE INCOME SPECTRUM)

Create diverse housing opportunities that support great neighborhoods

	2019-20 Actual	2020-21 Amended Budget	2021-22 Proposed Budget	Budget Variance
Revenue				
Charges for Services	12,708	12,708	12,700	(8)
Miscellaneous	21,895	10,000	10,000	0
Revenue Total	34,603	22,708	22,700	(8)
Expenses				
Personnel Services	711,789	778,143	826,352	48,209
Materials and Services	767,448	717,679	561,424	(156,255)
Capital Outlay	10,020	12,000	55,848	43,848
Expenses Total	1,489,257	1,507,822	1,443,624	(64,198)
Unrestricted Resources Required	(1,454,654)	(1,485,114)	(1,420,924)	64,190

	Adopted	Adopted	Adopted	Proposed
	2018-19	2019-20	2020-21	2021-22
Full-Time Equivalents (FTE)	4.90	4.86	4.31	5.13





Core Services - City Recorder

High Priority Services

- Prepares all City Council agenda/packets and Provides all after meeting tasks upload recorded video, upload any additional attachments, exhibits
- Prepares/review/edit City Ordinances and Resolutions to ensure accuracy
- All things City Elections Prepare packets, answers questions, ensure candidates are following State Elections Rules, ensure accuracy of all forms and meeting all state deadlines, media releases, etc.
- Attends all City Council Meeting to run meeting and take minutes
- Maintain the City's Charter and the Municipal Code
- Responds, coordinates and ensures public records laws are being met

Medium High Priority Services

- Spanish translation help
- Webpage Updates Calendar, COVID-19, Wildfire Information, etc.
- Respond and provide customer service to citizens inquiries and complaints

Medium Priority Services

- Onboarding/offboarding Councilors New Council Orientation handbook, coordinates trainings, coordinate meetings, etc.
- Filling of Board/Committees vacancies Post media releases, collect applications, schedule interviews, send welcoming letters
- Participate in Fire Negotiations

Medium Low Priority Services

- City Events State of the City, Town & Gown Mixer, etc.
- Coordinates contract signatures for full execution and maintains contracts, agreements, etc.
- Coordinates meetings for City Manager, Mayor, Councilors, Admin staff

Core Services - Legal

High Priority Services

- Advise Mayor, City Council, City Manager, and staff regarding legal issues and preparing legal opinions
- Attend meetings of the City Council and other City boards, committees, and commissions as requested
- Negotiate real estate transactions and supervise eminent domain proceedings
- Prepare/review all City ordinances and resolutions

Medium High Priority Services

- Prepare/review/approve public contracts, agreements for development projects, franchise agreements, and intergovernmental agreements
- Advise law enforcement and code enforcement regarding procedures
- Assist in the administration/performance of election laws
- Respond to inquiries and resolve complaints regarding City activities and attend community/professional meetings as required
- Oversee the legal aspects of the administrative process for land use ordinances and any additional legal action required

Medium Priority Services

- Represent the City in civil litigation matters not covered by insurance
- Advise City managers regarding federal and state employment laws; review City personnel policies
- Manage City Prosecutor contract and serve as City Prosecutor when needed
- Modifies legal forms for staff use as needed
- Maintain legal files and other public records as required by Oregon law

Medium Low Priority Services

- Investigate/assist/track tort claims handled by City's insurance carrier
- Advise staff and Council on application of new laws, case law, and other legal authorities

Core Services – Human Resources

High Priority Services (typically outside Human Resources)

- Diversity, Equity & Inclusion (DEI Advisory Committee, internal strategy, etc.)
- Public Relations and Brand Management

High Priority Services

- Recruitment and selection
- Employee and labor relations
- Ensure compliance with federal, state, and local labor laws
- Administer classification/compensation program

Medium High Priority Services

- Maintain employee handbook and other personnel policies
- Support managers and employees in performance management/disciplinary process
- Support employee health, safety, and wellness

Medium Priority Services

- Training and development
- Employee benefits and total rewards
- Maintain personnel records

Medium Low Priority Services

Succession planning/business continuity

		1995	Civic Center Master Plan developed	2013	Northeast Gateway Urban Renewal District is established
1876	McMinnville incorporates as a town on October 20, 1876 with a Board of Trustees			2013 2014	Transient Lodging Tax is implemented December 2014, Retired Brigadier General Martha
1882	McMinnville incorporates as a city with a Mayor and City Council	1995	City purchases Home Laundry site at NE corner of Second and Cowls	2015	Meeker appointed City Manager Third Street named as one of Five Great Streets in America
1916 1965	Voters establish original operating property tax base Joe Dancer appointed City Administrator	2006	City establishes new "one stop" Community Development Center to house the Engineering, Building, and Planning Departments		
1971	City Attorney position established	2007	City Hall is remodeled	2017	Scott Hill elected Mayor
1984	Edward J. Gormley elected Mayor	2008	City Council establishes Downtown Public Art Program	2017	February 2017, Jeff Towery appointed City Manager
1986	May 1986, Kent Taylor appointed City Manager	2009	Construction of Civic Hall and Mayor Edward J.	2020	March 2020, Declaration of McMinnville State of Emergency and closure of city facilities to the
1992	Downtown Historic Street Light Project implemented in City-owned parking lots	2009	Gormley Plaza is completed Rick Olson elected Mayor		public due to Covid-19 begins

2019 ACTUAL	2020 ACTUAL	2021 AMENDED BUDGET		Department : 01 - ADMINISTRATION Section : 002 - CITY MANAGER'S OFFICE Program : N/A	2022 PROPOSED BUDGET	2022 APPROVED BUDGET	2022 ADOPTE BUDGE
				REQUIREMENTS			
				PERSONNEL SERVICES			
1,673	-2,861	0	7000	Salaries & Wages	0	0	C
165,448	170,365	159,498	7000-05 City Manager City Recorder		188,398	188,398	188,398
0	1,312	0	7000-15	Salaries & Wages - Temporary	0	0	(
0	122	225	7000-20	Salaries & Wages - Overtime	0	0	C
325	0	0	7000-25	Salaries & Wages - City Employee Recognition	0	0	C
6,000	6,000	5,400	7000-30 City Manager'	Salaries & Wages - Auto Allowance s \$500 per month automobile allowance.	6,000	6,000	6,000
1,370	-1,654	0	7300	Fringe Benefits	0	0	0
8,708	8,930	8,344	7300-05	Fringe Benefits - FICA - Social Security	10,346	10,346	10,346
2,587	2,695	2,567	7300-06	Fringe Benefits - FICA - Medicare	3,004	3,004	3,004
57,023	68,996	59,557	7300-15	Fringe Benefits - PERS - OPSRP - IAP	68,204	68,204	68,204
0	0	0	7300-16	Fringe Benefits - PERS Employer Incentive Program	0	0	0
12,697	13,017	11,926	7300-18 City Manager'	Fringe Benefits - Retirement Benefit s deferred compensation contributions - 8% of salary.	12,815	12,815	12,815
20,620	21,357	19,650	7300-20	Fringe Benefits - Medical Insurance	24,360	24,360	24,360
3,300	3,150	2,850	7300-22	Fringe Benefits - VEBA Plan	3,400	3,400	3,400
119	120	114	7300-25	Fringe Benefits - Life Insurance	152	152	152
829	834	770	7300-30	Fringe Benefits - Long Term Disability	948	948	948
130	143	148	7300-35	Fringe Benefits - Workers' Compensation Insurance	175	175	175
27	24	24	7300-37	Fringe Benefits - Workers' Benefit Fund	32	32	32
280,856	292,550	271,073		TOTAL PERSONNEL SERVICES	317,834	317,834	317,834
				MATERIALS AND SERVICES			
1,246	940	1,000	7520	Public Notices & Printing	1,000	1,000	1,000
517	179	500	7540 Costs shared	Employee Events city-wide for employee training, materials, and events.	300	300	300
15,102	6,839	12,000	Professional a	Travel & Education association conferences, seminars, travel and meal costs, professional dues and subscriptions. Includes allowance for leadership training and for City staff.	5,000	5,000	5,000

2019 ACTUAL	2020 ACTUAL	2021 AMENDED BUDGET		Department : 01 - ADMINIST Section : 002 - CITY MAN Program : N/A		CE		2022 PROPOSED BUDGET	2022 APPROVED BUDGET	2022 ADOPTED BUDGET
1,300	1,300	1,400	7610-05	Insurance - Liability				1,500	1,500	1,500
1,136	1,071	1,200	7620	Telecommunications				1,200	1,200	1,200
770	142	500	7660	Materials & Supplies				400	400	400
3,618	1,050	1,200	7660-05	Materials & Supplies - Office Sup	plies			1,000	1,000	1,000
46	146	100	7660-15	Materials & Supplies - Postage				100	100	100
27,592	10,621	13,000	7750	Professional Services				3,160	3,160	3,160
			Descript	<u>ion</u>	<u>Units</u>	Amt/Unit	<u>Total</u>			
			Section	125 Admin Fee	1	60	60			
			-	e Professional Services	1	300	300			
			Audit Fe	ee	1	2,800	2,800			
1,889	1,805	2,793		M & S Computer Charges sterials & supplies costs shared city-wide				4,482	4,482	4,482
0	2,210	480	7840-02	M & S Computer Charges - City I	Manager's O	ffice		840	840	840
			<u>Descript</u>	<u>ion</u>	<u>Units</u>	Amt/Unit	<u>Total</u>			
			Office 3	65 licensing	4	240	840			
48,518	47,967	51,586	8000	City Memberships				52,215	52,215	52,215
			<u>Descript</u>	<u>ion</u>	<u>Units</u>	Amt/Unit	<u>Total</u>			
			Mid-Will	amette Valley Council of Govts	1	21,000	21,000			
				of Oregon Cities	1	25,945	25,945			
				onal City/County Management Assoc	1	2,250	2,250			
				onal Assocs	1	1,000	1,000			
				ville Area Chamber of Commerce	1	700	700			
			,	Club of McMinnville	1	500 375	500 375			
				City/County Management Association g Local Govt Leaders	1	375 370	375 370			
				Assoc of Municipal Recorders	1	75	75			
101,735	74,269	85,759		TOTAL MATERIAL	S AND SE	RVICES		71,197	71,197	71,197
				CAPITAL OUTLAY						
0	213	0	8750 I.S. Fund cap	Capital Outlay Computer Charge oital outlay costs shared city-wide	s			494	494	494
0	213	0		TOTAL CAPI	TAL OUTLA	<u>AY</u>		494	494	494
382,591	367,032	356,832		TOTAL REQUIREMENTS					389,525	389,525

2019 ACTUAL	2020 ACTUAL	2021 AMENDED BUDGET	Department : 01 - ADMINISTRATION Section : 003 - CITY HALL & CITY PROPERTY Program : N/A	2022 PROPOSED BUDGET	2022 APPROVED BUDGET	2022 ADOPTED BUDGET
			RESOURCES			
			CHARGES FOR SERVICES			
12,627	12,708	12,708	5400-02 Property Rentals - Chamber of Commerce Chamber of Commerce monthly rental income increases in October depending on the June 30 CPI-W increase.	12,700	12,700	12,700
12,627	12,708	12,708	TOTAL CHARGES FOR SERVICES	12,700	12,700	12,700
12,627	12,708	12,708	TOTAL RESOURCES	12,700	12,700	12,700

2019 ACTUAL	2020 ACTUAL	2021 AMENDED BUDGET		Department : 01 - ADMINISTR / Section : 003 - CITY HALL & Program : N /A		PERTY		2022 PROPOSED BUDGET	2022 APPROVED BUDGET	2022 ADOPTED BUDGET
				REQUIREN	<i>IENTS</i>					
				MATERIALS AND SERVICES						
12,306	12,277	13,500	7600	Electric & Natural Gas				12,500	12,500	12,500
900	1,000	1,000	7610-05	Insurance - Liability				1,000	1,000	1,000
10,400	10,200	12,500	7610-10	Insurance - Property				12,300	12,300	12,300
5,536	5,852	6,000	7620	Telecommunications				5,500	5,500	5,500
10,287	10,000	11,000	7650-10	Janitorial - Services				6,500	6,500	6,500
614	2,088	600	7650-15	Janitorial - Supplies				500	500	500
0	233	100	7660	Materials & Supplies				150	150	150
18,873	4,866	0	7720-06	Repairs & Maintenance - Equipmen	ıt			500	500	500
6,448	10,216	22,570	7720-08 Repairs and	Repairs & Maintenance - Building F maintenance projects for City Hall and Civic H	Repairs			39,000	39,000	39,000
			<u>Descript</u>		<u>Units</u>	Amt/Unit	<u>Total</u>			
			•	- Replace Hydroponic piping insulation	1	9,000	9,000			
			•	- Restore 2nd floor windows on south side - Install drainage at SW corner	1 1	10,000 5,000	10,000 5,000			
			•	enter - Replace dimming panel	1	5,000	5,000			
				building repairs	1	10,000	10,000			
3,937	4,806	5,000	7720-10	Repairs & Maintenance - Building M	/laintenan	ice		5,000	5,000	5,000
5,741	1,314	5,000	7720-12	Repairs & Maintenance - Grounds				5,000	5,000	5,000
25,266	19,458	17,450	7720-34	Repairs & Maintenance - Parking S	tructure 8	k Lots		23,100	23,100	23,100
			Descript	<u>ion</u>	<u>Units</u>	Amt/Unit	Total			
			Liability	Insurance Premiums	1	2,800	2,800			
			Property	Insurance Premiums	1	3,100	3,100			
				rainage at 2nd floor elevator landing	1	5,000	5,000			
				pasket program	1	4,300	4,300			
				permit fees	1	400	400			
				phone services	1	1,000	1,000			
			Lighting		1	5,000	5,000			
			Landsca	pe materials	1	1,500	1,500			

				OI - GENERAL I GND	ATION					
2019 ACTUAL	2020 ACTUAL	2021 AMENDED BUDGET		Department : 01 - ADMINISTR Section : 003 - CITY HALL Program : N/ A		PERTY		2022 PROPOSED BUDGET	2022 APPROVED BUDGET	2022 ADOPTEI BUDGE
4,620	8,044	9,700	7740-05	Rental Property Repair & Maint - E	uilding			26,300	26,300	26,300
			Descrip	<u>otion</u>	<u>Units</u>	Amt/Unit	<u>Total</u>			
			Liability	/ Insurance Premiums	1	300	300			
			Proper	ty Insurance Premiums	1	1,400	1,400			
			Replac	e brick chimneys	1	14,000	14,000			
			Replac	e exterior wood stairs west side	1	7,000	7,000			
			Parking	g lot sweeping	1	600	600			
			Genera	al building repairs & maintenance	1	3,000	3,000			
68,718	526	0	7750	Professional Services				500	500	500
5,874	7,146	14,550	7780-17	Contract Services - Parking Struct	ure & Lots	;		9,800	9,800	9,800
			Descrip	<u>otion</u>	<u>Units</u>	Amt/Unit	<u>Total</u>			
			Parking	g lot street sweeping	1	4,500	4,500			
				g lot janitorial	1	2,800	2,800			
			Misc el project	evator maintenance, repair and landscape s	1	2,500	2,500			
24,084	24,905	20,000		Maintenance & Rental Contracts stem, floor mat cleaning, heating system main within lease	tenance, pe	st control, cop	ier lease,	20,000	20,000	20,000
5,400	5,400	5,400	7790-05	Maintenance & Rental Contracts -	Water & Li	ight Fiber N	et	5,400	5,400	5,400
0	3,808	500	7800	M & S Equipment				0	0	0
209,003	132,140	144,870		TOTAL MATERIALS	AND SE	RVICES		173,050	173,050	173,050
				CAPITAL OUTLAY						
0	0	12,000	8710 Civic Hall p	Equipment rojector				10,000	10,000	10,000
0	0	0	8800	Building Improvements				43,000	43,000	43,000
			Descrip	<u>otion</u>	<u>Units</u>	Amt/Unit	<u>Total</u>			
			City Ha	all - Muni Court Security Upgrades and Remo	lel 1	15,000	15,000			
			Chamb	per - Replace roof / gutters	1	28,000	28,000			
0	0	12,000		TOTAL CAPIT	AL OUTLA	<u>AY</u>		53,000	53,000	53,000
209,003	132,140	156,870		TOTAL REQU				226,050	226,050	226,050

2019 ACTUAL	2020 ACTUAL	2021 AMENDED BUDGET		Department : 01 - ADMINISTRATION Section : 005 - MAYOR & CITY COUNCIL Program : N/A	2022 PROPOSED BUDGET	2022 APPROVED BUDGET	2022 ADOPTEI BUDGE
				REQUIREMENTS			
				PERSONNEL SERVICES			
36,452	31,886	49,967	7000-05 City Recorder	Salaries & Wages - Regular Full Time - 0.60 FTE	42,324	42,324	42,324
0	5,248	0	7000-15	Salaries & Wages - Temporary	0	0	0
0	489	500	7000-20	Salaries & Wages - Overtime	0	0	0
0	0	300	7000-30	Salaries & Wages - Auto Allowance	0	0	0
1,979	2,226	3,042	7300-05	Fringe Benefits - FICA - Social Security	2,561	2,561	2,561
463	521	745	7300-06	Fringe Benefits - FICA - Medicare	614	614	614
8,120	9,623	14,515	7300-15	Fringe Benefits - PERS - OPSRP - IAP	12,297	12,297	12,297
0	0	0	7300-16	Fringe Benefits - PERS Employer Incentive Program	0	0	0
0	0	663	7300-18	Fringe Benefits - Retirement Benefit	0	0	0
8,241	4,405	5,336	7300-20	Fringe Benefits - Medical Insurance	4,462	4,462	4,462
1,400	600	750	7300-22	Fringe Benefits - VEBA Plan	600	600	600
65	51	70	7300-25	Fringe Benefits - Life Insurance	64	64	64
202	174	270	7300-30	Fringe Benefits - Long Term Disability	232	232	232
25	33	45	7300-35	Fringe Benefits - Workers' Compensation Insurance	38	38	38
14	13	15	7300-37	Fringe Benefits - Workers' Benefit Fund	14	14	14
291	291	501	7400-10	Fringe Benefits - Volunteers - Workers' Compensation Insurance	501	501	501
57,253	55,560	76,719		TOTAL PERSONNEL SERVICES	63,707	63,707	63,707
				MATERIALS AND SERVICES			
1,792	70,434	2,000	7520	Public Notices & Printing	1,500	1,500	1,500
467	483	500	7620	Telecommunications	450	450	450
120	422	200	7660	Materials & Supplies	200	200	200
874	1,091	1,000	7660-05	Materials & Supplies - Office Supplies	800	800	800
214	122	200	7660-15	Materials & Supplies - Postage	150	150	150
28,260	6,749	10,000	7750	Professional Services	5,030	5,030	5,030
			Descriptio Section 12 Council Se	25 Admin Fee 1 30 30			

				V. VIII.V.II. VIII						
2019 ACTUAL	2020 ACTUAL	2021 AMENDED BUDGET		Department : 01 - ADMINISTRA Section : 005 - MAYOR & CI Program : N/A		IL		2022 PROPOSED BUDGET	2022 APPROVED BUDGET	2022 ADOPTED BUDGET
0	500	15,000	7750-06 Continuing	Professional Services - Community the City Council's public communication efforts		h		5,000	5,000	5,000
10,860	11,725	17,456		M & S Computer Charges aterials & supplies costs shared city-wide				15,586	15,586	15,586
2,110	3,870	3,780	7840-03	M & S Computer Charges - City Co	uncil			1,680	1,680	1,680
			Descrip	<u>otion</u>	<u>Units</u>	Amt/Unit	<u>Total</u>			
			Office 3	365 licensing	7	240	1,680			
28,523	15,728	30,000	8005	Mayor/City Council Expenses				17,500	17,500	17,500
0	45,000	0	8016	Affordable Housing				10,000	10,000	10,000
			<u>Descrip</u>	<u>otion</u>	<u>Units</u>	Amt/Unit	<u>Total</u>			
			Enviror	nmental clean up services	1	10,000	10,000			
73,220	156,124	80,136		TOTAL MATERIALS	AND SE	RVICES		57,896	57,896	57,896
				CAPITAL OUTLAY						
0	1,329	0	8750 I.S. Fund ca	Capital Outlay Computer Charges apital outlay costs shared city-wide				1,719	1,719	1,719
0	1,329	0		TOTAL CAPITA	L OUTL	AY		1,719	1,719	1,719
130,473	213,013	156,855		TOTAL REQUIREMENTS			123,322	123,322	123,322	

2019 ACTUAL	2020 ACTUAL	2021 AMENDED BUDGET	Department : 01 - ADMINISTRATION Section : 008 - LEGAL Program : N/A	2022 PROPOSED BUDGET	2022 APPROVED BUDGET	2022 ADOPTED BUDGET
			RESOURCES			
			MISCELLANEOUS			
175	0	0 6600	Other Income	0	0	0
175	0	0	TOTAL MISCELLANEOUS	0	0	0
175	0	0	TOTAL RESOURCES	0	0	0

-	-			01 - GENERAL I OND			
2019 ACTUAL	2020 ACTUAL	2021 AMENDED BUDGET		Department : 01 - ADMINISTRATION Section : 008 - LEGAL Program : N/A	2022 PROPOSED BUDGET	2022 APPROVED BUDGET	2022 ADOPTE BUDGE
				REQUIREMENTS			
				PERSONNEL SERVICES			
168,401	127,212	118,356	7000-05 City Attorney	Salaries & Wages - Regular Full Time	137,345	137,345	137,345
0	0	24,226	7000-10 Legal Assista	Salaries & Wages - Regular Part Time ant - 0.50 FTE	37,578	37,578	37,578
0	0	0	7000-15 Extra Help - I	Salaries & Wages - Temporary Legal - 0.13 FTE	4,140	4,140	4,14
0	31	200	7000-20	Salaries & Wages - Overtime	0	0	(
500	0	0	7000-37	Salaries & Wages - Medical Opt Out Incentive	0	0	(
9,986	7,354	8,852	7300-05	Fringe Benefits - FICA - Social Security	10,833	10,833	10,83
2,335	1,794	2,070	7300-06	Fringe Benefits - FICA - Medicare	2,597	2,597	2,59
41,258	17,807	52,387	7300-15	Fringe Benefits - PERS - OPSRP - IAP	51,406	51,406	51,40
0	0	0	7300-16	Fringe Benefits - PERS Employer Incentive Program	0	0	
20,597	8,616	22,642	7300-20	Fringe Benefits - Medical Insurance	24,620	24,620	24,62
3,350	0	4,000	7300-22	Fringe Benefits - VEBA Plan	1,500	1,500	1,50
180	59	172	7300-25	Fringe Benefits - Life Insurance	216	216	210
914	307	652	7300-30	Fringe Benefits - Long Term Disability	962	962	96
146	79	188	7300-35	Fringe Benefits - Workers' Compensation Insurance	230	230	23
39	11	28	7300-37	Fringe Benefits - Workers' Benefit Fund	38	38	3
0	3,175	5,902	7300-40	Fringe Benefits - Unemployment	0	0	(
247,707	166,445	239,675		TOTAL PERSONNEL SERVICES	271,465	271,465	271,46
				MATERIALS AND SERVICES			
1,309	332	600	7540 Costs shared	Employee Events I city-wide for employee training, materials, and events.	400	400	40
0	0	0	7545 Westlaw lega	Subscriptions al research subscriptions.	5,400	5,400	5,40
5,987	1,127	10,000	Professional	Travel & Education association conferences, seminars, and workshops including travel and meal sional memberships, dues, professional reference materials for the City Attorney.	3,300	3,300	3,30
1,600	2,400	2,500	7610-05	Insurance - Liability	2,300	2,300	2,30
983	980	1,000	7620	Telecommunications	1,000	1,000	1,00
1,827	510	2,000	7660-05	Materials & Supplies - Office Supplies	500	500	50

				V. VIII.						
2019 ACTUAL	2020 ACTUAL	2021 AMENDED BUDGET		Department : 01 - ADMINISTR Section : 008 - LEGAL Program : N/A	ATION			2022 PROPOSED BUDGET	2022 APPROVED BUDGET	2022 ADOPTED BUDGET
76	69	150	7660-15	Materials & Supplies - Postage				150	150	150
275	1,578	500		Professional Services Attorney with legal assistance on projects of	her than city	prosecutorial	services.	1,000	1,000	1,000
9,243	153,004	112,000		Professional Services - Legal prosecutor services to provide City Attorney	with assista	nce.		81,928	81,928	81,928
3,305	3,283	4,888		M & S Computer Charges aterials & supplies costs shared city-wide				3,842	3,842	3,842
0	7,887	240	7840-08	M & S Computer Charges - Legal				720	720	720
			<u>Descrip</u> Office 3	<u>tion</u> 65 licensing	<u>Units</u> 3	Amt/Unit 240	<u>Total</u> 720			
24,605	171,170	133,878		TOTAL MATERIALS	AND SE	RVICES		100,540	100,540	100,540
				CAPITAL OUTLAY						
0	372	0	8750 I.S. Fund ca	Capital Outlay Computer Charges pital outlay costs shared city-wide				424	424	424
0	372	0		TOTAL CAPITA	AL OUTLA	<u>\Y</u>		424	424	424
272,312	337,987	373,553		TOTAL REQU	IREMENT	S		372,429	372,429	372,429

2019 ACTUAL	2020 ACTUAL	2021 AMENDED BUDGET		Department : 01 - ADMINISTRATION Section : 011 - COMMUNITY SERVICES Program : N/A	2022 PROPOSED BUDGET	2022 APPROVED BUDGET	2022 ADOPTED BUDGET
				RESOURCES			
				MISCELLANEOUS			
0	0	0	6405	Donations - Administration	0	0	0
0	0	0	6490 Public dona	Donations - Public Art ations for the Public Art Program	0	0	0
28,000	21,895	10,000		Donations - Public Art - Dedicated ations for specific pieces of artwork for the Public Art Program	10,000	10,000	10,000
28,000	21,895	10,000		TOTAL MISCELLANEOUS	10,000	10,000	10,000
28,000	21,895	10,000		TOTAL RESOURCES	10,000	10,000	10,000

2019 ACTUAL	2020 ACTUAL	2021 AMENDED BUDGET		Department : 01 - ADMINISTRATION Section : 011 - COMMUNITY SERVICES Program : N/A	2022 PROPOSED BUDGET	2022 APPROVED BUDGET	2022 ADOPTEI BUDGE
				REQUIREMENTS			
				MATERIALS AND SERVICES			
0	1,110	5,000	7720-03	Repairs & Maintenance - Public Art	2,000	2,000	2,000
13,474	7,911	12,400	City contribu	Holiday Lighting ution to community-wide Holiday Lighting Program, a public/private partnership, electrical charges for 3rd Street kiosks.	12,400	12,400	12,400
7,115	4,553	12,000		M&S Downtown Public Art Program Il support of Downtown Public Art Program includes pedestal construction and ariums.	10,000	10,000	10,000
0	0	0	8012-05 Public art pu	M&S Downtown Public Art Program - Donations - Public Art urchases funded through revenue account 6490, Donations-Public Art.	0	0	0
2,000	13,895	10,000	8012-10 Public donat Program; fur	M&S Downtown Public Art Program - Donations - Dedicated tions for purchase of specific pieces of artwork for the Downtown Public Art nded through revenue account 6490-10, Donations-Public Art-Dedicated.	10,000	10,000	10,000
5,000	0	0	8015	Community Services	0	0	0
14,350	14,000	14,000		McMinnville Downtown Association pution to the McMinnville Downtown Association in-lieu of a Downtown Economic at District assessment.	14,000	14,000	14,000
22,500	22,500	22,500		Yamhill Co - YCTA portation program support increased in FY21; YCTA extending service hours and	22,500	22,500	22,500
72,694	83,301	178,000	8060	Economic Development	75,000	75,000	75,000
137,133	147,270	253,900		TOTAL MATERIALS AND SERVICES	145,900	145,900	145,900
				CAPITAL OUTLAY			
26,000	8,000	0	8712-10	Capital Outlay Downtown Public Art Program - Donations - Dedicated	0	0	0
26,000	8,000	0		TOTAL CAPITAL OUTLAY	0	0	0
63,133	155,270	253,900		TOTAL REQUIREMENTS	145,900	145,900	145,900

901 2 0 0 0 0 0 0 0				VI - GENERAL FUND			
2019 ACTUAL	2020 ACTUAL	2021 AMENDED BUDGET		Department : 01 - ADMINISTRATION Section : 012 - HUMAN RESOURCES Program : N/A	2022 PROPOSED BUDGET	2022 APPROVED BUDGET	2022 ADOPTED BUDGET
				REQUIREMENTS			
				PERSONNEL SERVICES			
110,324	131,201	118,268	7000-05 Human Res	Salaries & Wages - Regular Full Time ources Manager - 1.00 FTE	92,530	92,530	92,530
0	0	0	7000-10 Administrati	Salaries & Wages - Regular Part Time ve Assistant - 0.25 FTE	11,777	11,777	11,777
1,073	3,240	2,550	7000-15 Extra Help -	Salaries & Wages - Temporary Administrative - 0.25 FTE	6,500	6,500	6,500
0	202	200	7000-20	Salaries & Wages - Overtime	0	0	0
0	0	2,500	7000-25	Salaries & Wages - City Employee Recognition	0	0	0
0	0	300	7000-30	Salaries & Wages - Auto Allowance	0	0	0
6,536	8,003	7,571	7300-05	Fringe Benefits - FICA - Social Security	6,703	6,703	6,703
1,529	1,893	1,805	7300-06	Fringe Benefits - FICA - Medicare	1,607	1,607	1,607
17,016	30,498	33,987	7300-15	Fringe Benefits - PERS - OPSRP - IAP	31,228	31,228	31,228
0	0	0	7300-16	Fringe Benefits - PERS Employer Incentive Program	0	0	0
0	0	662	7300-18	Fringe Benefits - Retirement Benefit	0	0	0
19,664	18,151	17,784	7300-20	Fringe Benefits - Medical Insurance	20,609	20,609	20,609
3,817	2,250	2,400	7300-22	Fringe Benefits - VEBA Plan	1,500	1,500	1,500
147	138	140	7300-25	Fringe Benefits - Life Insurance	162	162	162
641	616	646	7300-30	Fringe Benefits - Long Term Disability	572	572	572
90	104	109	7300-35	Fringe Benefits - Workers' Compensation Insurance	100	100	100
32	31	55	7300-37	Fringe Benefits - Workers' Benefit Fund	58	58	58
0	907	1,699	7300-40	Fringe Benefits - Unemployment	0	0	0
160,869	197,234	190,676		TOTAL PERSONNEL SERVICES	173,346	173,346	173,346
				MATERIALS AND SERVICES			
130	0	500	7520	Public Notices & Printing	100	100	100
0	0	500	7530	Training	0	0	0
2,858	5,316	4,000		Travel & Education I association conferences, seminars and workshops including travel and meal ssional memberships, dues, subscriptions, and reference materials.	1,000	1,000	1,000
0	0	0	7579	Employee Recognition	2,500	2,500	2,500
508	581	800	7620	Telecommunications	550	550	550

2019 ACTUAL	2020 ACTUAL	2021 AMENDED BUDGET		Department : 01 - ADN Section : 012 - HUN Program : N/ A				2022 PROPOSED BUDGET	2022 APPROVED BUDGET	2022 ADOPTED BUDGET
729	30	1,000	7660	Materials & Supplies				750	750	750
253	101	500	7660-05	Materials & Supplies - Office	e Supplies			200	200	200
60	38	200	7660-15	Materials & Supplies - Post	age			100	100	100
1,718	48,209	10,000	7750	Professional Services				5,000	5,000	5,000
			<u>Descrip</u> Section	<u>tion</u> 125 Admin Fee	<u>Units</u> 1	Amt/Unit 60	<u>Total</u> 60			
			Misc Pr	ofessional Services	1	4,940	4,940			
0	938	1,396	7840	M & S Computer Charges				1,921	1,921	1,921
3,491	31,262	240	7840-12	M & S Computer Charges -	Human Resource	es		720	720	720
			<u>Descrip</u> Office 3	<u>tion</u> 65 licensing	<u>Units</u> 3	Amt/Unit 240	<u>Total</u> 720			
9,747	86,476	19,136		TOTAL MATE	RIALS AND SE	RVICES		12,841	12,841	12,841
				CAPITAL OUTLAY						
0	106	0	8750	Capital Outlay Computer C	harges			211	211	211
0	106	0		TOTAL (CAPITAL OUTLA	<u>AY</u>		211	211	211
170,616	283,816	209,812		TOTAL	REQUIREMENT	rs		186,398	186,398	186,398

FINANCE DEPARTMENT



General Fund – Finance

2021 - 2022 Proposed Budget --- Budget Summary

Budget Highlights

The finance department is responsible for maintaining the financial integrity of the City and providing a wide range of financial support services. The finance department ensures the timeliness and accuracy of financial information, the adequacy of internal accounting and budgetary controls, and safekeeping of the City's financial assets.

The finance department proposed budget for next year seeks to strengthen McMinnville's ability to prioritize and deliver municipal services with discipline and focus. It reflects a staffing level of 4.85, consistent with the current year, though a furlough program scheduled for late FY21 and early FY22 of over 20 days for each staff member will result in some service delays for our internal customers and plans for business process improvements as we prioritize mandatory deadlines and the highest priority financial services in our portfolio.

Core Services

Accounting

- Provide accounting services for all City financial operations, including payroll and fringe benefits, accounts payable, accounts receivable, and general ledger accounting
- Prepare the Annual Comprehensive Financial Report (ACFR), coordinate the annual financial audit, maintain unmodified audit opinions
- Administer property and liability insurance claims
- Administer collection of Transient Lodging Taxes and other revenue sources
- Assist City departments, as needed, on various financial issues, including internal control development and compliance

Budgeting and Financial Planning

 Prepare the City's annual budget, providing long-term forecasting and on-going monitoring of the budget

- o Coordinate issuance and management of the City's debt
- Support grants and other project activities to meet fiscal compliance requirements

Treasury Services

- Manage investment of public funds consistent with state law to assure the on-going ability of the city to meet its financial obligations
- o Ensure quality, efficient banking and merchant services operations
- Support strong internal control structures and training for cash handling processes throughout the organization

Future Challenges and Opportunities

The finance department is working towards:

- Support of a process to identify and maximize one-time and ongoing resource options available to the city in order to build a more sustainable financial trajectory for city services that includes analysis of potential revenue options in terms of social equity and environmental impact (triple bottom line)
- Alignment of departmental activities as well as staffing skill sets with the City's strategic and long-range financial planning and continuing to develop and refine financial forecasting methodology
- Implementation of existing New World functionality and other costeffective tools to enhance public visibility of city finances, accrue efficiencies across the city and benefit city employees
- Continue partnering with departments to identify opportunities for maximizing operating efficiencies, while promoting internal controls and compliance
- Focus on risk management in area of treasury and insurance

General Fund – Finance

The financial impacts of the Covid-19 pandemic on the municipal organization and the larger community are still significant unknowns at the time of drafting this budget. During FY21, the finance department shifted resources to manage the supplemental funding available to us during the pandemic and we will continue to do that as further relief efforts are enacted at the federal and/or state levels.

One highlight of this difficult period is the ability of the finance department to work effectively from home. The finance department, with the support of information services, literally made the move to remote working arrangements overnight upon issuance of the governor's Executive Order 20-07 with social distancing requirements for workplaces on March 17, 2020. The finance team has worked effectively on a remote basis throughout the entirety of FY21.

The current FY21 period also saw implementation of the Campaign Finance Ordinance which placed responsibility for managing that election communications compliance program in the finance department. The inaugural cycle for the local ordinance was the November 2020 election.



Mac-Town 2032 Strategic Plan

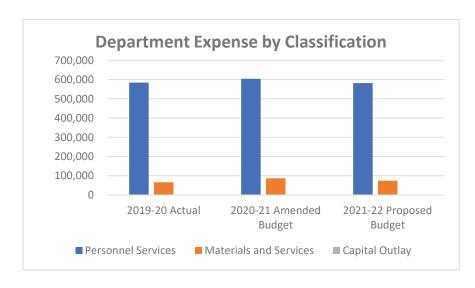
The finance department reviewed its contributions to the Strategic Plan Priorities:

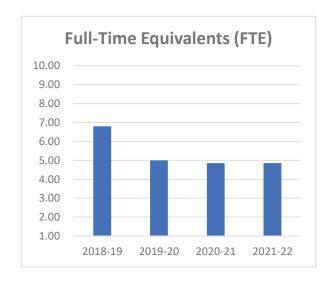
Mo	:Minnville MAC-2032 S	trategic Priority	Finance Contribution
	CITY GOVERNMENT CAPACITY	Strengthen the City's ability to prioritize and deliver municipal services with discipline and focus	Prepare the Fiscal forecast Manage the budget process Play lead role with all fiscal compliance issues
	COMMUNITY SAFETY & RESILIENCY	Proactively plan for and responsively maintain a safe and resilient community	Support risk management and assure insurance coverage for municipality and workforce
(5)	ECONOMIC PROSPERITY	Provide economic opportunity for all residents through sustainable growth across a balanced array of traditional and innovative industry sectors	Manage collection and disbursement of Transient Lodging taxes, and Downtown Economic Improvement District assessment, franchise fee
	ENGAGEMENT & INCLUSION	Create a culture of acceptance and mutual respect that acknowledges differences and strives for equity	Strive for supportive, problem solving engagement with all departments and members of the public
	GROWTH & DEVELOPMENT CHARACTER	Guide growth and development strategically, responsively, and responsibly to enhance our unique character	Provide financial services for Urban Renewal District Assist with debt issuance and management

	2019-20 Actual	2020-21 Amended Budget	2021-22 Proposed Budget	Budget Variance
- Revenue				
Charges for Services	28,584	24,000	26,400	2,400
Miscellaneous	72	100	100	0
Revenue Total	28,656	24,100	26,500	2,400
Expenses				
Personnel Services	584,624	604,330	582,067	(22,263)
Materials and Services	65,864	86,472	73,976	(12,496)
Capital Outlay	850	0	1,130	1,130
Expenses Total	651,338	690,802	657,173	(33,629)
Unrestricted Resources Required	(622,682)	(666,702)	(630,673)	36,029

	Adopted	Adopted	Adopted	Proposed
	2018-19	2019-20	2020-21	2021-22
Full-Time Equivalents (FTE)	6.80	5.00	4.85	4.85

Note: 2019-20 reduction is due to outsourcing of Ambulance Billing





General Fund – Finance

2021 – 2022 Proposed Budget --- Core Services

Core Services

High Priority Services

- Prepare budget in accordance with state law, provide framework for preparing budget and making prudent near-term financial choices
- Maintain and provide ongoing training for financial system across the city; implement technology enhancements
- Provide data and analysis to support both short and longer term financial planning
- · Assure annual required financial reporting and audit, federal single audit when required

Medium High Priority Services

- Treasury services provide banking, merchant services, credit card/purchasing cards
- Benefits management insurance, retirement, ancillary programs
- Provide accurate and timely payroll consistent with state/fed law, city policy and bargaining agreements
- · Assure fiscal compliance, support fund managers, mandatory federal and state reporting
- Timely deposit of funds and accurate recording of revenues
- Assist in setting up purchase orders, assure strong internal controls for new vendors
- Grants support fed and state and private to meet compliance requirements and support financial planning for critical programs

Medium Priority Services

- Assure timely payment and accurate recording of expenses
- Debt Assist with necessary paperwork to sell bonds or secure bank loans, assure legal budgeting requirements for tax levy
- Cash flow management, manage investments according to the city's investment policy

Medium Low Priority Services

- Provide centralized accounts receivable billing function
- Produce annual Comprehensive Annual Financial Report and seek Government Finance Officers Association award
- Produce annual unclaimed property report
- Risk management activities with general liability and workers comp insurance programs, coordinate property and general liability claims
- Implement and enforce campaign finance ordinance

Services Not Currently Being Provided

- Capital Improvement Plan budget program
- · Enhanced cash flow management and investment program
- Produce public facing financial status graphics and metrics
- Training program cash handling, finance policies, Personally Identifiable Information (PII) practices
- Design and implement a fraud, waste and abuse program
- Assure Emergency Operations finance operations in the event of a declared emergency and ongoing training and readiness requirements
- Support departmental purchasing needs such as maintaining city-wide surplusing options, interaction with state's procurement system ORPIN, evaluating procurement/purchasing options, vehicle/equipment specialty firms, etc.





General Fund – Finance

1983	Finance Department transitions City accounting system to mainframe computer using Group 4 software	200 7	Implementation new Enterprise Resource System (ERP) Phase 1: general ledger,	2019	Financial system functionality additions with implementation of e-Suite and HR Portal
1988	Finance Department purchases first PC which is shared and primarily used for budget preparation	2008	procurement, revenue collections, and miscellaneous billing ERP implementation Phase	2020	Draft an updated reserve policy for the city as a whole as critical component of drive towards a sustainable financial future
1989	First year City of McMinnville Comprehensive Annual Financial Report awarded the		2: payroll processing and position budgeting, annual budget preparation		
	Government Financial Officers' Associations' Certificate of Achievement for Excellence in Financial Reporting	2014	Affordable Care Act reporting requirements implemented		
2003	Governmental Accounting Standard Board Statement No. 34 implemented in City's June	2015	Merina & Co, LLP appointed City financial auditor		
	30, 2003 Comprehensive Annual Financial Report. GASB #34 is major revision of	2016	Oregon sick leave law implemented		
	governmental generally accepted accounting principles (GAAP)	2019	Ambulance billing outsourced to third party provider		
2003	Property lien searches available via Internet	2019	Marcia Baragary, Finance Director retires after 10 years with the City.		

				0. 02.12.17.12			
2019 ACTUAL	2020 ACTUAL		:D	Department : 03 - FINANCE Section : 013 - ACCOUNTING Program : N/A	2022 PROPOSED BUDGET	2022 APPROVED BUDGET	2022 ADOPTEI BUDGE
				RESOURCES			
				CHARGES FOR SERVICES			
20,775	28,584	584 24,00	Net Assets on- liens. Title cor	On-Line Lien Search Fees -line lien search program allows title companies to check any property for City mpanies are billed \$25 per lien search; City pays \$12 per search through ccount 7750-27, Professional Services-Net Assets.	26,400	26,400	26,400
20,775	28,584	584 24,00	0	TOTAL CHARGES FOR SERVICES	26,400	26,400	26,400
				MISCELLANEOUS			
2,463	72	72 10		Other Income - Finance Finance Department collections.	100	100	100
2,463	72	72 10	0	TOTAL MISCELLANEOUS	100	100	100
23,237	28,656	656 24,1	00	TOTAL RESOURCES	26,500	26,500	26,500

01 - GENERAL FUND

,	•			UI - GENERAL FUND			
2019 ACTUAL	2020 ACTUAL	2021 AMENDED BUDGET		Department : 03 - FINANCE Section : 013 - ACCOUNTING Program : N /A	2022 PROPOSED BUDGET	2022 APPROVED BUDGET	2022 ADOPTE BUDGE
				REQUIREMENTS			
				PERSONNEL SERVICES			
-1,584	-114	0	7000	Salaries & Wages	0	0	0
372,479	354,199	361,245			355,250	355,250	355,250
0	4,537	0	7000-15	Salaries & Wages - Temporary	0	0	C
757	3,553	5,000	7000-20	Salaries & Wages - Overtime	0	0	0
0	0	0	7000-37	Salaries & Wages - Medical Opt Out Incentive	1,200	1,200	1,200
-1,157	683	0	7300	Fringe Benefits	0	0	0
22,154	21,583	22,706	7300-05	Fringe Benefits - FICA - Social Security	21,565	21,565	21,565
5,181	5,048	5,310	7300-06	Fringe Benefits - FICA - Medicare	5,169	5,169	5,169
99,760	100,445	105,982	7300-15	Fringe Benefits - PERS - OPSRP - IAP	108,524	108,524	108,524
0	0	0	7300-16	Fringe Benefits - PERS Employer Incentive Program	0	0	0
71,440	78,754	88,604	7300-20	Fringe Benefits - Medical Insurance	78,836	78,836	78,836
11,000	13,250	12,550	7300-22	Fringe Benefits - VEBA Plan	8,638	8,638	8,638
540	500	524	7300-25	Fringe Benefits - Life Insurance	524	524	524
1,921	1,773	1,966	7300-30	Fringe Benefits - Long Term Disability	1,930	1,930	1,930
229	305	331	7300-35	Fringe Benefits - Workers' Compensation Insurance	319	319	319
118	107	112	7300-37	Fringe Benefits - Workers' Benefit Fund	112	112	112
582,839	584,624	604,330		TOTAL PERSONNEL SERVICES	582,067	582,067	582,067
				MATERIALS AND SERVICES			
556	149	500	7500	Credit Card Fees	0	0	0
2,571	1,273	3,500	7520	Public Notices & Printing	2,000	2,000	2,000
1,855	707	900	7540 Costs share	Employee Events d city-wide for employee training, materials, and events.	700	700	700
15,799	9,613	16,500	16,500 7550 Travel & Education Professional association dues, subscriptions, staff training, continuing professional education, software provider conference, etc.		12,000	12,000	12,000
4,900	5,000	4,000	7610-05	Insurance - Liability	4,300	4,300	4,300
3,362	3,558	3,800	7000	Telecommunications	3,500	3,500	3,500

City of McMinnville Budget Document Report

2019 ACTUAL	2020 ACTUAL	2021 AMENDED BUDGET		Department : 03 - FINANC Section : 013 - ACCOU Program : N/A				2022 PROPOSED BUDGET	2022 APPROVED BUDGET	2022 ADOPTE BUDGE
4,986	6,186	5,000	7660-05	Materials & Supplies - Office S	upplies			3,500	3,500	3,500
1,436	551	2,500	7660-10	Materials & Supplies - Office S	upplies Invent	ory		500	500	500
3,721	4,270	4,000	7660-15	Materials & Supplies - Postage	•			3,200	3,200	3,200
0	0	0	7720-06	Repairs & Maintenance - Equip	oment			0	0	(
9,503	7,396	12,000	7750	Professional Services				1,230	1,230	1,23
			Section	ion se Allocation 125 Admin Fee e Professional Services	<u>Units</u> 1 1 1	Amt/Unit 1,000 130 100	<u>Total</u> 1,000 130 100			
2,393	2,244	2,300	7750-24	Professional Services - Audit				2,100	2,100	2,10
			<u>Descrip</u> Audit Fe	<u>ion</u> e Allocation	<u>Units</u> 1	<u>Amt/Unit</u> 2,100	<u>Total</u> 2,100			
9,684	12,192	10,000	liens. Title o	Professional Services - Net As n-line lien search program allows title co ompanies are billed \$25 per lien search arch Fees. City pays Net Assets \$12 pe	ompanies to chec revenue recorde			12,000	12,000	12,00
0	0	0	7750-57	Professional Services - Finance	ing Administra	ation		0	0	
3,502	2,644	3,500		Maintenance & Rental Contractioner / copier lease and per page cost.	ts			2,500	2,500	2,50
0	0	0	7800-03	M & S Equipment - Office				0	0	
7,555	7,504	11,172		7840 M & S Computer Charges S. Fund materials & supplies costs shared city-wide				10,246	10,246	10,24
4,183	2,577	6,800	7840-05	M & S Computer Charges - Ac	counting			16,200	16,200	16,20
			Descript	<u>ion</u>	<u>Units</u>	Amt/Unit	<u>Total</u>			
				c printer maintenance	1	300	300			
			Scanne		1	1,000	1,000			
				computers / docking stations	3	2,400	7,200			
				65 licensing cking software app	5 1	240 6,500	1,200 6,500			
76,005	65,864	86,472	2001	TOTAL MATERIA	ALS AND SEF		0,000	73,976	73,976	73,97
				CAPITAL OUTLAY						
0	850	0		Capital Outlay Computer Char bital outlay costs shared city-wide	ges			1,130	1,130	1,13
0	850	0		TOTAL CAPITAL OUTLAY			1,130	1,130	1,13	
658,844	651,338	690,802	TOTAL REQUIREMENTS			657,173	657,173	657,17		

2019	2020	2021		Department : 03 - FINANCE	2022	2022	2022
ACTUAL	ACTUAL	AMENDED BUDGET		Section: 016 - AMBULANCE BILLING Program: N/A	PROPOSED BUDGET	APPROVED BUDGET	ADOPTED BUDGET
				REQUIREMENTS			
				PERSONNEL SERVICES			
71,531	0	0	Ambulance	Salaries & Wages - Regular Full Time billing was outsourced in 2019-20. Ambulance Fund budget includes \$120,000 in services for contracting with billing company.	0	0	0
34,815	0	0	7000-10	Salaries & Wages - Regular Part Time	0	0	0
5,482	0	0	7000-20	Salaries & Wages - Overtime	0	0	0
900	0	0	7000-37	Salaries & Wages - Medical Opt Out Incentive	0	0	0
6,836	0	0	7300-05	Fringe Benefits - FICA - Social Security	0	0	0
1,599	0	0	7300-06	Fringe Benefits - FICA - Medicare	0	0	0
32,018	0	0	7300-15	Fringe Benefits - PERS - OPSRP - IAP	0	0	0
13,660	0	0	7300-20	Fringe Benefits - Medical Insurance	0	0	0
2,000	0	0	7300-22	Fringe Benefits - VEBA Plan	0	0	0
198	0	0	7300-25	Fringe Benefits - Life Insurance	0	0	0
470	0	0	7300-30	Fringe Benefits - Long Term Disability	0	0	0
75	0	0	7300-35	Fringe Benefits - Workers' Compensation Insurance	0	0	0
45	0	0	7300-37	Fringe Benefits - Workers' Benefit Fund	0	0	0
169,628	0	0		TOTAL PERSONNEL SERVICES	0	0	0
				MATERIALS AND SERVICES			
45	0	0	7750	Professional Services	0	0	0
45	0	0		TOTAL MATERIALS AND SERVICES	0	0	0
169,673	0	0		TOTAL REQUIREMENTS	0	0	0

ENGINEERING DEPARTMENT

Budget Highlights

During fiscal year 2021-22, the Engineering staff will continue to provide project management, design, bid document and specification development, contract administration, inspection, and other technical assistance in support of advancing the City's goal to plan and construct capital projects, including:

- Complete the construction of the NE High School Basin Sanitary Sewer Rehabilitation project (Wastewater Capital Fund);
- Complete the Water Reclamation Facility Administration Building roof replacement (Wastewater Capital Fund);
- Complete the Airport Taxiway Apron & Taxilane Rehabilitation Project (Airport Fund);
- Complete the procurement and installation of an emergency stand-by generator at the Cozine Pump Station (Wastewater Capitol Fund);
- Continue the design of the Solids Treatment Capacity Improvements project – formerly named the Biosolids and Grit System Expansion project (Wastewater Capital Fund);
- Begin the construction of the Three Mile Lane force main (Wastewater Capital Fund) in conjunction with ODOT's Three Mile Lane bridge replacement project;
- Application of slurry sealcoat on various City streets (Transportation Fund);
- Design and installation of a new traffic signal at the Baker Creek Road / Michelbook Lane intersection (Transportation Fund);

- Begin the update of the Transportation System Master Plan (Transportation Fund);
- Begin the update of the Sanitary Sewer Conveyance System Master Plan (Wastewater Capital Fund);
- Begin the update of the Water Reclamation Facilities Master Plan (Wastewater Capital Fund);
- Begin the development of a plan to address the Willamette River mercury TMDL, required to be complete by September 2022 (Wastewater Capital Fund);
- Begin the design of the Chandlers Addition Sewer Rehabilitation project (Wastewater Capital Fund); and
- Begin the design of the Water Reclamation Facility administration building upgrade project (Wastewater Capital Fund);

These projects will help to meet the Strategic Plan Goals of Community Safety & Resiliency and the objective to develop resiliency targets for critical infrastructure.

Core Services

- Monitor public infrastructure improvements constructed as part of privately funded development projects.
- Manage the City's transportation, wastewater, storm sewer, and airport infrastructure and systems.
- Provide project management services for the City's capital improvement projects.
- Administer the City's private sewer lateral replacement program.
- Maintain and update the City's public infrastructure records, including Geographic Information System (GIS), Hansen sanitary sewer maintenance system, as-built drawings, system maps, plats, etc.

- Perform "Call Before You Dig" utility locates.
- These services help meet the Goal of City Government Capacity and the objective of identifying and focusing on the City core services

Future Challenges and Opportunities

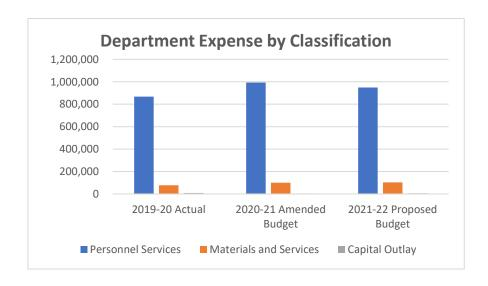
- Develop and/or maintain adequate funding sources to implement projects in the updated infrastructure master plans, i.e., wastewater, storm drainage, and transportation.
- Develop a plan to address the Willamette River Basin Mercury TMDL and develop a Storm Water Utility to fund improvements required for compliance.
- Build redundancy for critical functions within the department.

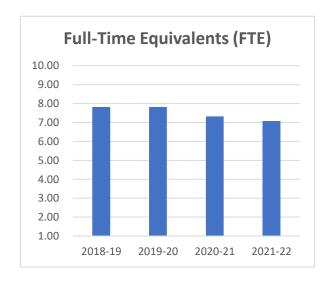


To date, the Engineering Department has evaluated over 2,300 private sewer laterals.

	2019-20 Actual	2020-21 Amended Budget	2021-22 Proposed Budget	Budget Variance
Revenue				
Charges for Services	90,927	50,000	100,000	50,000
Miscellaneous	1,578	500	750	250
Revenue Total	92,505	50,500	100,750	50,250
Expenses				
Personnel Services	867,118	992,812	948,263	(44,549)
Materials and Services	77,049	100,425	103,388	2,963
Capital Outlay	8,668	5,000	6,177	1,177
Expenses Total	952,835	1,098,237	1,057,828	(40,409)
Unrestricted Resources Required	(860,331)	(1,047,737)	(957,078)	90,659

	Adopted 2018-19	Adopted 2019-20	Adopted 2020-21	Proposed 2021-22
Full-Time Equivalents (FTE)	7.82	7.82	7.32	7.08





Core Services

High Priority Services

- Manage the City's transportation, wastewater, storm sewer, and airport infrastructure and systems.
- Provide project management services for the City's capital improvement projects.
- Monitor public infrastructure improvements constructed as part of privately funded development projects.
- Perform "Call Before You Dig" utility locates.

Medium High Priority Services

- Administer the City's private sewer lateral replacement program.
- Maintain and update the City's public infrastructure records, including Geographic Information System (GIS), Hansen sanitary sewer maintenance system, as-built drawings, system maps, plats, etc.

1992	City adds Assistant City Engineer position.
1996	City creates a Geographic Information System (GIS).
1997	City Council adopts private lateral sewer ordinance defining the responsibilities for property owners to repair defective sewer laterals. Engineering Department assumes administration of ordinance.
1997	Community Development Department reorganized related to Measure 47/50, but with the ultimate goal of a one-stop development center includes

Engineering, Building, Planning, Airport, Wastewater Services, Park

Maintenance and Public Works.

City Manager appoints City's first

Public Works Director.

1967

2005	City completes the purchase of
	the OMI Regional Building to
	create the new Community
	Development Center for the
	Engineering, Building, and
	Planning Departments.

- 2007 Engineering, Building, and Planning Departments complete move to the Community Development Center.
- 2008 The Engineering Department issues and tracks 46 right-of-way permits for Verizon Northwest's FIOS fiber optic network installation throughout the City.
- **2015** A second Project Manager position was added.
- 2017 Administrative Assistant II Public Affairs position was added.



The Engineering Department received 2,353 locate requests in 2020.

2019 ACTUAL	2020 ACTUAL		2021 AMENDED BUDGET	Section : N/A		2022 APPROVED BUDGET	2022 ADOPTE BUDGE
				RESOURCES			
				CHARGES FOR SERVICES			
24,610	90,927	90,927		Engineering Fees veloper charges for City inspection and plan review of development projects at the rate of for first \$100,000 and 3% over \$100,000 of project costs.	100,000	100,000	100,000
24,610	90,927	90,927	50,000	TOTAL CHARGES FOR SERVICES	100,000	100,000	100,000
				MISCELLANEOUS			
541	1,578	1,578	500 6600	00-96 Other Income - Engineering	750	750	750
541	1,578	1,578	500	TOTAL MISCELLANEOUS	750	750	750
25,151	92,505	92,505	50,500	TOTAL RESOURCES	100,750	100,750	100,750

01 - GENERAL FUND

2019 ACTUAL	2020 ACTUAL	2021 AMENDED BUDGET		Department : 05 - ENGINEERING Section : N/A Program : N/A	2022 PROPOSED BUDGET	2022 APPROVED BUDGET	2022 ADOPTE BUDGE
				REQUIREMENTS			
				PERSONNEL SERVICES			
7,377	-8,400	0	7000	Salaries & Wages	0	0	C
588,629	516,215	570,771	Engineering Project Man GIS / CAD S Engineering	Salaries & Wages - Regular Full Time Development Director - 1.00 FTE Services Manager - 1.00 FTE lager - 1.00 FTE System Specialist - 1.00 FTE Technician - 2.00 FTE ve Specialist II - Public Affairs - 1.00 FTE	552,741	552,741	552,741
0	0	0	7000-10	Salaries & Wages - Regular Part Time	0	0	(
7,548	6,061	11,288	7000-15 Extra Help -	Salaries & Wages - Temporary Engineering - 0.08 FTE	2,992	2,992	2,992
320	10	500	7000-20	Salaries & Wages - Overtime	200	200	200
6,480	6,480	6,480	7000-30 Community	Salaries & Wages - Auto Allowance Development Director's \$540 per month automobile allowance.	0	0	C
0	0	0	7000-37	Salaries & Wages - Medical Opt Out Incentive	0	0	C
3,569	-3,295	0	7300	Fringe Benefits	0	0	C
35,444	30,903	35,431	7300-05	Fringe Benefits - FICA - Social Security	33,634	33,634	33,634
8,477	7,435	8,541	7300-06	Fringe Benefits - FICA - Medicare	8,061	8,061	8,061
163,684	158,692	181,702	7300-15	Fringe Benefits - PERS - OPSRP - IAP	166,421	166,421	166,421
0	0	0	7300-16	Fringe Benefits - PERS Employer Incentive Program	0	0	C
114,507	121,573	141,716	7300-20	Fringe Benefits - Medical Insurance	149,636	149,636	149,636
18,633	19,500	22,500	7300-22	Fringe Benefits - VEBA Plan	21,000	21,000	21,000
774	657	756	7300-25	Fringe Benefits - Life Insurance	756	756	756
3,139	2,702	3,058	7300-30	Fringe Benefits - Long Term Disability	3,012	3,012	3,012
7,044	8,455	9,878	7300-35	Fringe Benefits - Workers' Compensation Insurance	9,624	9,624	9,624
179	131	191	7300-37	Fringe Benefits - Workers' Benefit Fund	186	186	186
965,805	867,118	992,812		TOTAL PERSONNEL SERVICES	948,263	948,263	948,263
				MATERIALS AND SERVICES			
1,147	785	1,200		Employee Events and city-wide for employee training, materials, and events.	1,000	1,000	1,000
7,808	10,207	10,000	Membership	Travel & Education os in professional organizations, registrations for conferences and seminars, City continuing education, and reference materials.	10,000	10,000	10,000

City of McMinnville Budget Document Report

2019 ACTUAL	2020 ACTUAL	2021 AMENDED BUDGET		Department : 05 - ENGINEERI I Section : N/A Program : N/A	NG			2022 PROPOSED BUDGET	2022 APPROVED BUDGET	2022 ADOPTED BUDGET
2,542	1,503	3,600	7590	Fuel - Vehicle & Equipment				2,500	2,500	2,500
3,886	3,622	4,150	7600 Departmen	Electric & Natural Gas t's share of Community Development Center's	electricity e	xpense, ~38%		4,150	4,150	4,150
6,900	7,400	8,000	7610-05	Insurance - Liability				8,100	8,100	8,100
1,500	1,700	2,100	7610-10	Insurance - Property				2,100	2,100	2,100
7,608	8,562	9,000	7620	Telecommunications				9,000	9,000	9,000
4,105	4,169	4,400	7650 Departmen ~38%.	Janitorial t's share of Community Development Center ja	ınitorial serv	rice and supply	costs,	5,300	5,300	5,300
6,835	6,074	10,300		Materials & Supplies afety equipment, office, engineering, and surve	eying materi	ials and suppli	es.	10,000	10,000	10,000
1,158	298	2,000	7720 Vehicle and	7720 Repairs & Maintenance Vehicle and equipment repairs and maintenance.				1,650	1,650	1,650
7,146	2,718	3,800	7720-08 Departmen	Repairs & Maintenance - Building Fit's share of Community Development Center's		improvements	s, ~38%.	5,700	5,700	5,700
1,708	1,772	4,300	service, ala	Repairs & Maintenance - Building I t's share of routine building maintenance costs irm and lighting repair and maintenance, gutter te, and carpet cleaning, ~38%.	including p	est control, ga		4,300	4,300	4,300
1,797	3,705	6,900	7750	Professional Services				7,040	7,040	7,040
			<u>Descri</u>	<u>ption</u>	<u>Units</u>	Amt/Unit	<u>Total</u>			
			Audit F	ee Allocation	1	1,600	1,600			
				n 125 Admin Fee	1	140	140			
			,	de Professional Services	1	300	300			
			Miscel Develo	laneous Professional Services - Community opment	1	5,000	5,000			
46	0	0	7790	Maintenance & Rental Contracts				0	0	0
2,325	2,922	4,400		Maintenance & Rental Contracts - Center t's share of Community Development Center's				4,000	4,000	4,000
9,283	9,230	12,345	7840	maintenance; and copier lease, ~38%. M & S Computer Charges haterials & supplies costs shared city-wide				10,668	10,668	10,668
11,944	12,383	13,930	7840-10	M & S Computer Charges - Engine	ering			17,880	17,880	17,880

2019 ACTUAL	2020 ACTUAL	2021 AMENDED BUDGET		Department : 05 - ENGINEERING Section : N/A Program : N/A	}			2022 PROPOSED BUDGET	2022 APPROVED BUDGET	2022 ADOPTEI BUDGET
			<u>Descrip</u>	<u>tion</u>	<u>Units</u>	Amt/Unit	<u>Total</u>			
			Hansen Maint, V	sewer database 25%-shared with Street,Park	1	3,500	3,500			
				cview 17%-shared with an,Eng,Street,WWS	1	2,200	2,200			
			AutoCA	D maintenance-66% shared with Planning	1	2,600	2,600			
			Adobe (Creative Cloud maintenance	1	1,300	1,300			
			Office 3	65 licensing	7	240	1,680			
			Printer		1	1,800	1,800			
			Plotter r	naintenance	1	1,200	1,200			
			Desktop	replacements	2	1,800	3,600			
77,736	77,049	100,425		TOTAL MATERIALS A	ND SEI	RVICES		103,388	103,388	103,388
				CAPITAL OUTLAY						
0	1,046	0	8750 I.S. Fund ca	Capital Outlay Computer Charges pital outlay costs shared city-wide				1,177	1,177	1,177
7,295	0	5,000	8750-10	Capital Outlay Computer Charges - E	ngineer	ing		5,000	5,000	5,000
3,704	7,623	0	8850	Vehicles				0	0	0
10,999	8,668	5,000		TOTAL CAPITAL	OUTLA	<u>AY</u>		6,177	6,177	6,177
,054,540	952,835	1,098,237		TOTAL REQUIR	EMENT	S		1,057,828	1,057,828	1,057,828

PLANNING DEPARTMENT

<u>Organization Set – Section</u>	<u>s </u>
 Administration 	01-07-001
 Current Planning 	01-07-025
 Long Range Planning 	01-07-028
 Code Compliance 	01-07-031

Planning transitioned to utilizing new Sections, as outlined above.

2020 Actual, 2021 Amended budget, and 2022 Proposed budget are in the new Sections.

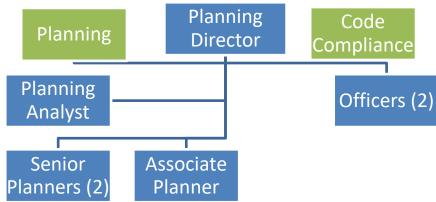
2019 Actual amounts continue to be in the Planning Department (01-07).

Budget Highlights

The mission of the City of McMinnville is to deliver high-quality services in collaboration with partners for a prosperous, safe and livable community. The Planning Department achieves this by providing excellent customer service, public engagement, and proactive planning programs. This mission drives the department's work and service to the community. It is achieved through implementing the City of McMinnville's Comprehensive Plan and its subset of plans, codes and strategies that provide a visionary and comprehensive approach to community building, livability, commerce and public health. The Planning Department's role is to facilitate the continual community dialogue to strategically update and implement these plans to provide a high quality of life for both current and future generations, and at the same time maintain a sustainable business model of municipal tax base and service levels.

The Planning Department Fund supports two programs – *Planning, and Code Compliance and Community Relations.*

In 2020, the Planning Fund was restructured to better capture revenue and expenses associated with each program in the Planning Fund – Administrative, Current Planning, Long Range Planning and Code Compliance.



Organizational structure for the Planning/Code Compliance Program

Summary of Core Services

(Detailed matrix is provided at the end of this budget summary)

Current Planning

- Direct and administer the day-to-day land use, development, and zoning related activities of the City.
- Process land-use applications per regulatory compliance.

Long-Range Planning

- Maintain and update the comprehensive plan; analyze and forecast economic and growth-related trends; and, assist in the preparation of public facility master plans.
- Initiate strategic long-range plans that reflect the community's values and opportunities.
- Inform the City Council on matters of land use policy that affect McMinnville.

Citizen Involvement

- Staff and support six citizen involvement committees Affordable Housing Committee, Economic Vitality Leadership Council, Historic Landmarks Committee, Landscape Review Committee, Planning Commission, Urban Renewal Advisory Committee.
- Ensure that the City is reaching out and allowing opportunities for public input and engagement in city planning activities.

Economic Development

- Advise and assist public, business and industry, and other agencies directly or indirectly involved in McMinnville's economic development.
- Serve as partner with McMinnville Industrial Promotions (MIP), McMinnville Area Chamber of Commerce, McMinnville Economic Development Partnership (MEDP), the McMinnville Downtown Association (MDA), and Visit McMinnville.
- o Staff the McMinnville Urban Renewal Agency.

Code Compliance and Community Relations

- Respond to code enforcement complaints and work towards voluntary compliance with the appropriate tools necessary to abate and enforce as necessary to ensure compliance.
- Develop a property nuisance program that encourages pride of ownership.

PLANNING PROGRAM: The Planning program provides four primary services: current planning, long-range planning, citizen involvement, and economic development. With 4.85 FTEs, the Planning Department in 2020 issued 48 land-use decisions and staffed six city committees - the Affordable Housing Task Force, Economic Vitality Leadership Council, Historic Landmarks Committee, Landscape Review Committee, Planning Commission and Urban Renewal Advisory Committee; and partnered with McMinnville Economic Development Partnership, McMinnville Chamber of Commerce, McMinnville Downtown Association and Visit McMinnville on promoting McMinnville for economic development opportunities, business investment and job creation, and staffing the McMinnville Economic Vitality Leadership Council.

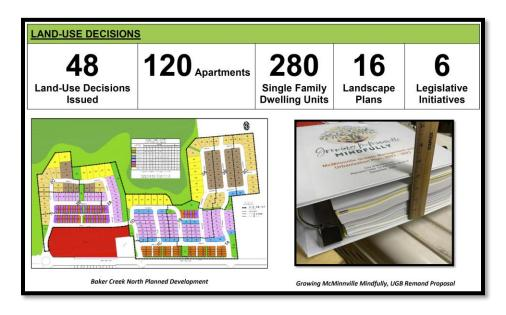
The Planning program also initiates and facilitates community dialogues about how the community would like to see McMinnville grow now and in the future. These efforts include supporting specially appointed Citizen Advisory Committees and Technical Advisory Committees that help lead the community through the dialogue.

In 2020, the Planning Program supported two significant long-range planning projects with 42 volunteers on citizen advisory committees:

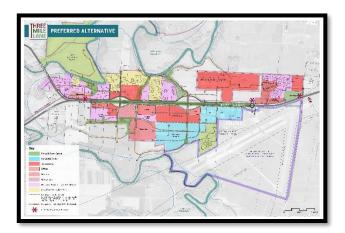
- City Center Housing Strategy
- Three Mile Lane Area Plan

2020 ACCOMPLISHMENTS: Planning

In 2020, planning continued to focus on housing and long-range planning. Several planned developments and subdivisions were approved or amended with a variety of housing types, open space opportunities and a focus on protecting natural resources, park development and trail connectivity.



Three Mile Lane Area Plan, Preferred Concept



UGB Expansion: Planning also developed a solution for the McMinnville Growth Management and Urbanization Plan 2013 Court of Appeals remand to amend the Urban Growth Boundary and add 662.40 acres of gross buildable acres for housing, employment and livability amenities serving a future population of 44,055 people.





Residential Site and Design Review Standards: In preparation for responding to the state's mandate to allow "Missing Middle Housing" in all single-family residential zones, the planning team worked with the Planning Commission on rewriting the City's Zoning Ordinance for residential development creating design and development standards for tiny houses, single family dwelling units, duplexes, triplexes, and quadplexes, cottage clusters, townhomes, apartments, accessory dwelling units and single room occupancy units. This will allow the City to develop a variety of different housing types in McMinnville serving all incomes and household needs.

Emergency Business Assistance Grants: The Planning Department applied for grants from Biz Oregon to distribute \$57,000 of emergency business assistance grants to 22 local businesses who were not able to access PPP funds during the COVID event.

CDBG Manufactured Home Repair Grants: In partnership with the Yamhill Affordable Housing Corporation, the Planning Department awarded \$299,000 of CDBG grants to 33 households for manufactured home repairs.

GRANT PROJECTS	
EMERGENCY BUSINESS ASSISTANCE GRANTS	MANUFACTURED HOME REPAIR GRANTS
Issued \$57,000 to 22 Business for COVID business assistance.	In partnership with the Yamhill County Affordable Housing Corporation, awarded \$299,200 CDBG grants to 33 households for manufactured home repairs.



Shaping Up – Missing Middle Housing – Residential Site and Design Review Standards Informational Materials.

Adjusting to the COVID Pandemic: On March 13, 2020, the Planning Department closed its in-person permit counter to the public and immediately launched a virtual permitting and planning environment. 80% of the planners went into a remote work environment, working from home, and continued to provide 100% of the planning programs with the aid of e-permitting software and zoom meetings. Staff continued to process permits, provide inspections, meet with developers to discuss their projects, and support monthly committee meetings, enabling 61 public meetings, and 1363 volunteer hours as the community continued to plan for McMinnville's future.

ENGAGED CITIZEN INVOLVEMENT					
VOLUNTEER COMMITTEES					
Planning Commission	6 Standing Committees				
Historic Landmarks Committee	149 Volunteers Meeting Monthly				
Landscape Review Committee					
Affordable Housing Task Force	61 Public Meetings				
Economic Vitality Leadership Council	1363 Volunteer Hours				
Urban Renewal Advisory Committee	\$28,555 Volunteer Value				



CODE COMPLIANCE AND COMMUNITY RELATIONS:

In 2018, the City's Code Enforcement program transitioned to the Planning Department and was retitled to Code Compliance and Community Relations. With a goal of voluntary code compliance and neighborhood revitalization, two code compliance officers were hired.

2020 ACCOMPLISHMENTS: Code Compliance

Annual Caseload Review: The code compliance officers worked on 498 cases achieving voluntary compliance on 90% of the cases.

CASELOAD						
400	000/	Category	Total			
498	90%	Home-operated business	7			
Cases	Voluntary	Animals	19			
Cases	Compliance	Noise	72			
		Structure	45			
		Weeds	87			
		Nuisance	120			
		Health & Safety	42			
		Misc.	106			
		Homeless Camps	31			
		TOTAL	498			

Code Updates: In 2020, the Code Compliance team continued its evaluation and update of the McMinnville Municipal Code as it pertains to nuisances, this time focusing on dangerous buildings (Chapter 15). The intent of this update was to ensure that the McMinnville Muncipal Code was up to date with state laws and regulations and to provide the City with a structured program to ensure life safety and livability standards for McMinnville residents living in their homes.

Community Clean Up Projects: The Code Compliance team initiated two community clean-up events prior to the advent of the COVID pandemic.

Graffiti Clean-Up – Code Compliance staff organized a weekend of graffiti cleanup and removal with local volunteers and supplies donated by local businesses. Ten properties were impacted by the clean-up program.



Mobile Home Park Clean-Up — Code Compliance staff assisted in facilitating a neighborhood wide cleanup effort in southwest McMinnville. Working with the residents of a mobile home park, five 20-yard dumpsters were filled within 24 hours.

Assisting with COVID Community Needs: When the COVID pandemic made it difficult for people to access medications and food, the Code Compliance team partnered with local agencies to help deliver these products to home-bound households.

Food-Box Delivery: Code Compliance partnered with Yamhill County Community Action Partnership to deliver food boxes to households on a weekly basis. 790 food boxes were delivered to local households.



790 Food Boxes Were Delivered to McMinnville Households

Medication Pick-Up and Delivery: After researching what they could do to help, the Code Compliance team developed a medication pick-up and delivery program. They partnered with local pharmacies to pick up and deliver medications to persons who were not able to leave their homes due to health concerns. 71 prescriptions were delivered to homebound residents through McMinnville. The Code Compliance team also partnered with the Yamhill County Emergency Management to ensure that those people who lived in the county outside of the city limits could also get their prescriptions delivered to them.

The Planning Department's 2021-22 proposed budget will allow the Department to offer the following services:

- Current Planning: Continue to provide timely response to current planning responsibilities.
- Long Range Planning: Continue to build on the growth planning accomplished in 2020 by inventorying and developing policies for development in regards to natural hazards, natural resources and cultural resources; initiate and partner with city utilities to update public facility plans for the Transportation System Plan, Wastewater Conveyance Plan and Water Master Plans; and to develop McMinnville's first Area Plan for the Fox Ridge Road UGB area, working with property owners and community stakeholders.
- Public Outreach and Engagement: Identify and utilize the tools available to expand community engagement in long-range planning discussions that is broad in scope and engages a demographic profile representative of the community.
- Citizen Involvement: Continue to support citizen engagement and participation in the Planning Commission, Historic Landmarks Committee, Landscape Review Committee, McMinnville Affordable Housing Committee, McMinnville Economic Vitality Leadership Council and McMinnville Urban Renewal Advisory Committee.
- Economic Development: Support the McMinnville Economic Development Partnership, McMinnville Chamber of Commerce, McMinnville Downtown Association and Visit McMinnville in economic development projects, business support and business recruitment. Meet with businesses to discuss their project needs and interests in order to support their successful growth.
- Urban Renewal: Provide comprehensive staff support and guidance to McMinnville's Urban Renewal program.
- Code Compliance/Enforcement: a comprehensive centralized code compliance and enforcement program that serves the City of McMinnville.

LONG RANGE PLANNING



UPDATE GOAL INVENTORIES AND POLICIES

Plan	Timeframe	Comments
Natural Hazards Inventory	2021	Landslides, Fires, Earthquakes
Natural Hazards Policy	2021	How to develop in these areas
Natural Resources Inventory	2021	Tree Copses, Heritage Trees, Ecological Environments, Wetlands
Natural Resources Policy	2021	Identifying what needs to be saved, and how to save it.
Cultural Resources Inventory	2021	Historic and archaeological resources and how to protect them

Mac-Town 2032 Strategic Plan Planning Department Focus

In early 2019, the City Council adopted Mac-Town 2032, a strategic plan which will guide the City for the next decade or so. The Planning Department supports this strategic plan by ensuring decision that we make are made with the strategic plan principles, values and strategies in mind. For fiscal year 2021-22 the Planning Department will support the Plan in the following manner:

Values – Stewardship, Equity, Courage and Accountability:

The Planning Department incorporates the strategic plan's value in everything that it does and will continue to focus on stewardship of services and resources, serving the community, striving for inclusivity and public engagement in planning processes and accountability through code compliance.

Goals – The Strategic Plan is structured with seven overarching goals with strategic objectives and actions to achieve those objectives. Below is a chart of the goals, strategic objectives and actions that the Planning Department is working on to advance the Strategic Plan and serve the community.

City Government Capacity – Strengthen the City's ability to prioritize and deliver municipal services with discipline and focus.

Strategy: Develop and foster local and regional partnerships

 Planning/code compliance staff strategically participates in local and regional partnerships as members of many different association boards, state-wide policy committees and regional collaboratives.

Strategy: Gain efficiencies from technology and equipment investments.

 Planning/code compliance staff transitioned to a new Accela software permitting system in 2019 and incorporated a new Bluebeam software system in 2020 for electronic plan review during the Pandemic.

Strategy: Identify and focus on the city's core services

• Planning/code compliance staff have been working towards a full cost recovery system for permitting services and nuisance abatement.

Civic Leadership – Encourage a variety of leadership development opportunities to foster a culture of civic pride and involvement.

Strategy: Attract and develop future leaders.

- The Planning Department works with all of its citizen committees to ensure a safe and respectful environment for engagement and participation.
- The Planning Department has solicited youth members for all of its commissions, committees and project advisory committees..

Community Safety and Resiliency – Proactively plan for and responsively maintain a safe and resilient community.

Strategy: Build a community culture of safety.

- In 2020, Code Compliance staff worked on revising Chapter 15 of the MMC for building and construction safety, as well as becoming certified in the application and enforcement of the International Property Maintenance Code.
- Code Compliance staff will work on accreditation for the program.

Strategy: Develop resiliency targets for critical infrastructure.

- In 2019, Code Enforcement was revamped to create an administrative process that is more streamlined and efficient.
- In 2021, Planning staff will identify and develop mitigation plans for natural and man-made hazards relative to development and growth planning.

Engagement and Inclusion – Create a culture of acceptance and mutual respect that acknowledges differences and strives for equity.

Strategy: Improve access by identifying and removing barriers to participation.

• In 2021, Planning and Code Compliance will translate all applications and program brochures into Spanish. .

Growth & Development Character – Guide growth and development strategically, responsively, and responsibly to enhance our unique character.

Strategy: Define the unique character through a community process that articulates our core principles.

- In 2021, planning staff will be working with the community on updating several Comprehensive Plan chapters and policies.
- In 2021, Planning will work with the Communications Specialist to develop and implement a Public Engagement Charter.
- In 2021, Planning will work with the Planning Commission on a Residential Site and Design Development Standards package for all housing types in McMinnville.

Strategy: Strategically plan for short and long-term growth and development that will create enduring value for the community.

- In 2021, Planning will work with utility partners to update the Transportation System Plan, Wastewater Conveyance Plan and Water Master Plan to plan for infrastructure support in the new urban growth boundary area.
- In 2021, Planning will work with property owners and community stakeholders on a Fox Ridge Road Area Plan to plan for future growth in that area.

Housing Opportunities – Create diverse housing opportunities that support great neighborhoods.

Strategy: Collaborate to improve the financial feasibility of diverse housing development opportunities.

• In 2021, the City will continue to work with federal delegates advocating for a Principal City designation with the Community Development Block Grant program.

Housing Opportunities cont. – Create diverse housing opportunities that support great neighborhoods.

Strategy: Conduct thorough and timely planning and forecasting to ensure that regulatory frameworks and land supply align with market –driven housing needs.

- In 2021, the City will amend the 2020 Buildable Lands Inventory, Housing Needs Analysis, and Housing Strategy to incorporate the recently approved MGMUP UGB amendment, and then work with a Project Advisory Committee to develop efficiency measures for accommodating any additional need identified with a goal of adoption by December 2023 to become compliant with HB 2003 (2019 Legislative Session).
- In 2021, the Planning Department will initiate work on a Housing Production Strategy to become compliant with HB 2003 (2019 Legislative Session).

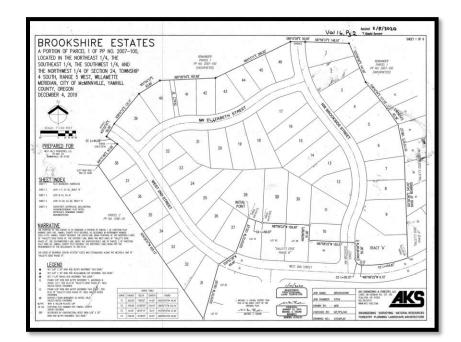
Economic Prosperity – Provide economic opportunity for all residents through sustainable growth across a balanced array of traditional and innovative industry sectors.

In 2019, the City of McMinnville adopted the MAC Town 2032 Economic Development Strategic Plan to support its Economic Prosperity goal. The City collaborates with McMinnville Economic Development Partnership, Visit McMinnville, McMinnville Downtown Association, and the McMinnville Chamber of Commerce to implement the Plan. Below are some highlights that the Planning Department is working on from that plan to support this goal.

- Evaluate existing land use patterns and zoning in the downtown to ensure that land is being used for its highest and best use in the city center.
- Improve McMinnville's sense of place through thoughtful design.
- Improve key gateways into and through McMinnville with coordinated design interventions that reflect McMinnville's brand.
- As new infrastructure projects are planned and completed, ensure that the design serves McMinnville's sense of place.
- Vet the findings of McMinnville's most recent Economic Opportunities Analysis to clarify commercial and industrial land capacity; complete supplemental analyses as needed.

Future Challenges and Opportunities

- Catching up on delinquent long-range planning activities will continue to be an issue for the City of McMinnville. With constrained resources, the Planning Department will need to continue to be creative and innovative about updating state and federally mandated plans and undertaking the critical strategic planning necessary for McMinnville to continue to grow in the manner that the community would like to see.
- Need to develop an internal electronic filing database for both internal and external efficiencies as current filing systems rely on paper copies that are disparate, not easy to access with limited indexing.
- Update the McMinnville Comprehensive Plan and Zoning Ordinance to reflect the values of the community and to ensure that future growth is enhancing what is unique about McMinnville. Many foundational documents have not been updated significantly since the 1980s and 1990s, (comprehensive plan, zoning ordinance and strategic plans) are severely outdated.
- With the approach of the City's Sesquicentennial (150th Birthday) in 2032, the City is in a perfect position to undertake a Comprehensive Plan and Community Visioning process in preparation for MAC's 150th birthday celebration.
- Innovative ideas and programs should be supported and accessed by providing adequate training and support for planning staff and volunteers on the department's various committees.
- Provide on-going training to staff and elected and appointed officials regarding land use.
- Develop a code enforcement program that is strategic, communitybased and focused on voluntary compliance with a performance metric of 80% voluntary compliance.
- Implementation of the economic development strategy that was developed in 2018-19.

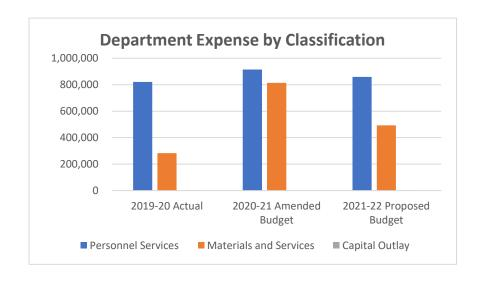


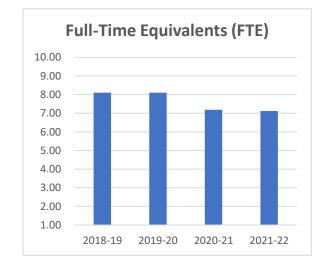


Department Cost Summary

	2019-20 Actual	2020-21 Amended Budget	2021-22 Proposed Budget	Budget Variance
Revenue -		<u> </u>	<u> </u>	
Fines and Forfeitures	0	7,500	7,500	0
Intergovernmental	9,570	226,200	10,000	(216,200)
Licenses and Permits	131,449	75,000	90,000	15,000
Miscellaneous	180	0	0	0
Revenue Total	141,199	308,700	107,500	(201,200)
Expenses				
Personnel Services	820,552	914,435	858,696	(55,739)
Materials and Services	282,777	814,065	493,249	(320,816)
Capital Outlay	1,204	0	1,586	1,586
Expenses Total	1,104,533	1,728,500	1,353,531	(374,969)
Unrestricted Resources Required	(963,334)	(1,419,800)	(1,246,031)	173,769

	Adopted	Adopted	Adopted	Proposed
	2018-19	2019-20	2020-21	2021-22
Full-Time Equivalents (FTE)	8.10	8.10	7.19	7.12





Core Services

High Priority Services (Service Priority 1)

- Current planning land-use application review and approval.
 - Application Intake and Review for completeness
 - Prepare and maintain the appropriate public record for land use applications as required by State Statutes, Oregon Administrative Rules, and local code requirements.
 - o Notification to partner agencies and public regarding proposed application
 - Staff review for compliance with state regulations, city codes and policies, and development of draft decision document with background information and legal findings.
 - o Facilitation of public process of review and final decision-making
- Long range planning state compliance and strategic growth planning
 - o Manage compliance with state laws and regulations for long-range planning program.
 - o Strategize timing and resources to accomplish long-range planning that is regulatory compliant and engages public for input
 - o Provide project management and guidance for long-range planning projects, coordinating with appropriate local, regional and state partners and engaging the public.
 - o Develop and write long-range plans that are regulatory compliant and reflect community values.
 - Develop projects, programs, and public processes to address any special planning projects or land use studies (e.g. City Center Housing Strategy, Downtown Parking Study, Natural Resource and Hazard Plan, etc.).
 - Oversee consultant services when necessary to complete land use planning projects or studies, developing Requests for Proposals (RFPs), negotiating scope of work and budgets with consultants, managing consultant work tasks, and approving invoices for contracted services.
- Develop, maintain and update the Comprehensive Plan, Development Code, and Other Codes and Agreements
 - Develop draft comprehensive plan language and development code language that is compliant with state regulations and reflects community values.
 - o Administer and amend the Comprehensive Plan and Development Code as appropriate.
 - o Interpret the Comprehensive Plan and Development Code and apply to legal land-use decisions.
- Promote and support Citizen Involvement in planning
 - Staff and support citizen involvement committees Planning Commission, Historic Landmarks Committee, Landscape Review Committee, Affordable Housing Committee, Economic Vitality Leadership Council
 - Training to key committees to know their obligations and responsibilities.
 - Ensure that the City is reaching out and providing opportunities for public input and engagement in city planning activities.

Medium High Priority Services (Service Priority 2)

- Customer Service and Consultation
 - o Help customers navigate the land-use system and process.
 - o Be a resource for property research and project due diligence.
 - Work with property owners, developers, and future applicants in advance of land use and development proposals, providing guidance and advise on preliminary plans to ensure project consistency with City codes, policies, and procedures.
 - Respond to inquiries on land use matters from general public, property owners, developers, and other community members.
 Work with range of customers and citizens with differing levels of familiarity with planning and development issues. Advise on alternative courses of action to meet customer/citizen's goals while being consistent with city codes and policies.
- Administer the McMinnville Urban Renewal Program
 - o Staff and support the McMinnville Urban Renewal Agency and McMinnville Urban Renewal Advisory Committee.
 - o Ensure regulatory compliance in program development
 - o Manage the Urban Renewal Property Assistance Program and Project Development.
- Education and Information
 - o Inform the City Council on matters of land-use policy that affect McMinnville.
 - o Provide presentations to community groups and organizations on land use planning programs and topics. Attend public meetings and open houses related to land use planning projects.
- Support Development Projects
 - o Review building permit applications for consistency with City codes and policies related to land use and zoning.
 - Inspect active development projects for consistency with approved plans and applicable City standards and policies related to land use and zoning.
- Growth Planning
 - Coordinate with County to develop, update, and administer the UGB management agreement and other IGAs as may be needed.
 - Process Annexations and Annexation Agreements

Medium Priority Services (Service Priority 3)

- Manage land use applications and building permits in City's permitting system (Accela), completing actions necessary to approve and process applications/permits and include appropriate comments for documentation of City decisions and for future reference.
- Assist in providing land use and zoning code interpretation for Code Compliance Officers when assistance is needed in those topic areas related to complaints and potential violations.
- Coordinate and lead pre-application meetings with property owners, developers, contractors, and future applicants, bringing together staff from other City departments and outside agencies that have jurisdiction over proposed development projects.
- Coordinate with internal departments and other agencies when necessary to ensure coordinated City response to development requests and proposals.
- Maintain bonds/escrow logs for deferred infrastructure improvements.
- Research and keep abreast of federal, regional, and state policies and analyze their relationship to City codes, policies, and procedures. Analyze potential code or policy amendments for how they align with community goals and vision, and how they would impact community's growth and development.
- Represent McMinnville on local, regional and statewide planning groups, boards, and project advisory committees.
- Retain public record of land-use decisions.

Medium Low Priority Services (Service Priority 4)

- Manage Short Term Rental/Resident Occupied Short Term Rental and Home Occupation Renewal Invoices and Payments.
- Prepare mailing lists for neighborhood meetings when requested.
- Administer Tree City USA program.
- Manage Certified Local Government Program

Core Services

High Priority Services (Service Priority 1)

- Code Enforcement
 - o Receive complaints of code violation from the public, City staff and others.
 - Enforce applicable city codes (public nuisances, zoning ordinance, building and property maintenance codes) as they relate
 to health, safety, welfare, construction and community preservation.
 - o Evaluate information pertaining to applicable codes and ordinances and recommends appropriate course of action.

Code Compliance

- Contact responsible parties and prepare compliance letter, and issues notices and citations.
- o Resolve complex and sensitive code violation issues by striving for voluntary compliance.
- Solicit vendors for property abatements and insures costs are appropriately billed or applied as liens as necessary.
- o Prepare case information for legal proceeding, and acts as City representative in hearings and presents evidence.

Medium High Priority Services (Service Priority 2)

- Community Relations
 - Respond to inquiries from the public, city staff, and others, interpreting and explaining City codes, ordinances, policies and procedures pertaining to code compliance.
 - o Coordinate community cleanup events and other service projects with local and regional partners as appropriate.

Inform

- Prepares activity reports for Planning Department and City Council.
- o Research best practices and trends in codes being utilized in communities similar to McMinnville and makes recommendation to City Council as requested.

1856 W.T. Newby plats townsite that is to become McMinnville on five-acres just west of the present McMinnville Library. .



- According to *The Register*,
 McMinnville has "300
 residents with five stores, three
 blacksmith shops, two wagon
 shops, one silversmith, one shoe
 shop, two doctors, one flour mill,
 and no licensed beer or grog
 saloons."
- **1900** US Census Bureau estimates McMinnville's population at 1,420.
- First zoning ordinance adopted establishing zoning districts, directing the location of industry and trade, and regulating height of buildings.



- First McMinnville Planning Commission appointed.
- 1968 McMinnville adopts its first downtown master plan, "Planning for the Central Area."



- 1970 City population passes 10,000 residents.
- 1981 City adopts its first comprehensive land use plan. The Oregon Land Conservation and Development Commission (LCDC) approves the plan in 1983.
- 1993 City residents exceed more than 20,000.

- 1996 City voters pass a Charter amendment requiring voterapproved annexation. By 2010, the voters approved 48 of 52 proposed annexations.
- 1999 City planners work with the Downtown Steering Committee to update the Downtown Master Plan.
- The total number of housing units in McMinnville surpasses 10,000.
- **2004** Following more than a decade of explosive growth, McMinnville is Oregon's 15th most populated city at over 30,000 people.
- Planning Department helps establish the McMinnville Economic Development Partnership (MEDP).



Planning Department relocates to the new Community Development Center (CDC).

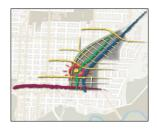


2008 City Council adopts its first comprehensive Sign Ordinance and large format "Big Box" commercial design standards.

Assists in completion and adoption of the City's first Transportation System Plan.



2011 Initiated the Northeast Gateway Plan and Implementation Strategy.



2011 Assisted Council through
Tax Increment Financing
education and assessment
for the NE Gateway District
and historic downtown.

2012 A Council appointed Economic Opportunities Analysis Committee begins update of the 2001 EOA.

2012 An Urban Renewal
Feasibility Study is initiated
to examine the possible
creation of a local urban
renewal district.



2013 Principal Planner Ron Pomeroy elected MDA Board President.

2014 The Council holds public hearings and adopts the Northeast Gateway Planned Development Overlay.

The Council adopts the City's first Urban Renewal Plan.
The 175-acre district includes land within the Northeast Gateway and historic downtown areas.



2014 The Council adopts an updated Economic Opportunities Analysis.

2014 Department awarded a
Certified Local Government
grant to assist the MDA in
historic preservation and
education efforts.

2015 Department begins managing a Community Development Block Grant to assist low income homeowners with critical home repairs.

Assists Council through reviewing and adopting zoning regulations addressing legal marijuana related businesses.



- Planning Director Heather Richards and new Associate Planner, Chuck Darnell, are hired
- Building Division moves to the Planning Department to colocate development services.
- **2018** Code Enforcement moves to the Planning Department.
- 2020 City Council and Yamhill County Board of County Commissioners adopt the McMinnville Growth Management Urbanization Plan Remand Update expanding the urban growth boundary by 662.40 acres.



2019 ACTUAL	2020 ACTUAL	2021 AMENDED BUDGET		Department : 07 - PLANNING Section : N/A Program : N/A	2022 PROPOSED BUDGET	2022 APPROVED BUDGET	2022 ADOPTEI BUDGE
				RESOURCES			
				LICENSES AND PERMITS			
0	0	0 42	210	Business License	0	0	0
126,896	0	0 42	250-03	Planning Fees - Land Use Fees	0	0	0
0	0	0 42	250-20	Planning Fees - Annexation Fees	0	0	0
15,165	0	0 42	250-25	Planning Fees - Building Permit Review Fees	0	0	0
0	0	0 42	250-30	Planning Fees - Election Fees - Annexations	0	0	0
42,061	0	0		TOTAL LICENSES AND PERMITS	0	0	0
				INTERGOVERNMENTAL			
1,277	0	0 45	535	Federal NPS CLG Grant	0	0	0
0	0	0 47	775-15	ODOT State Grants - Transportation & Growth Mgt(TGM)	0	0	0
30,000	0	0 47	778	OR Dept of Land Conservation & Dev (DLCD)	0	0	0
31,277	0	0		TOTAL INTERGOVERNMENTAL	0	0	0
				FINES AND FORFEITURES			
0	0	0 61	115	Code Enforcement	0	0	0
0	0	0		TOTAL FINES AND FORFEITURES	0	0	0
				MISCELLANEOUS			
0	0	0 63	360	Grants	0	0	0
657	0	0 66	600-99	Other Income - Planning	0	0	0
657	0	0		TOTAL MISCELLANEOUS	0	0	0
73,996	0	0		TOTAL RESOURCES	0	0	0

			OT - GENERAL I OND			
2019 ACTUAL	2020 ACTUAL	2021 AMENDED BUDGET	Department : 07 - PLANNING Section : N/A Program : N/ A	2022 PROPOSED BUDGET	2022 APPROVED BUDGET	2022 ADOPTE BUDGE
			REQUIREMENTS			
			PERSONNEL SERVICES			
4,551	0	0 7000	Salaries & Wages	0	0	(
449,090	0	0 7000-05	Salaries & Wages - Regular Full Time	0	0	(
0	0	0 7000-15	Salaries & Wages - Temporary	0	0	(
2,086	0	0 7000-20	Salaries & Wages - Overtime	0	0	(
0	0	0 7000-32	Salaries & Wages - Moving Allowance	0	0	(
3,529	0	0 7300	Fringe Benefits	0	0	C
27,152	0	0 7300-05	Fringe Benefits - FICA - Social Security	0	0	C
6,350	0	0 7300-06	Fringe Benefits - FICA - Medicare	0	0	C
93,177	0	0 7300-15	Fringe Benefits - PERS - OPSRP - IAP	0	0	(
85,039	0	0 7300-20	Fringe Benefits - Medical Insurance	0	0	(
15,700	0	0 7300-22	Fringe Benefits - VEBA Plan	0	0	(
706	0	0 7300-25	Fringe Benefits - Life Insurance	0	0	(
2,533	0	0 7300-30	Fringe Benefits - Long Term Disability	0	0	C
5,654	0	0 7300-35	Fringe Benefits - Workers' Compensation Insurance	0	0	C
152	0	0 7300-37	Fringe Benefits - Workers' Benefit Fund	0	0	(
695,717	0	0	TOTAL PERSONNEL SERVICES	0	0	C
			MATERIALS AND SERVICES			
648	0	0 7500	Credit Card Fees	0	0	C
5,002	0	0 7520	Public Notices & Printing	0	0	(
1,362	0	0 7540	Employee Events	0	0	(
22,771	0	0 7550	Travel & Education	0	0	(
1,564	0	0 7590	Fuel - Vehicle & Equipment	0	0	(
3,783	0	0 7600	Electric & Natural Gas	0	0	(
2,900	0	0 7610-05	Insurance - Liability	0	0	(
1,100	0	0 7610-10	Insurance - Property	0	0	(
7,371	0	0 7620	Telecommunications	0	0	(
	0	0 7650	Janitorial	0	0	(

2019 ACTUAL	2020 ACTUAL	2021 AMENDED BUDGET		Department : 07 - PLANNING Section : N/A Program : N/A	2022 PROPOSED BUDGET	2022 APPROVED BUDGET	2022 ADOPTED BUDGET
26,661	0	0	7660	Materials & Supplies	0	0	0
915	0	0	7710	Materials & Supplies - Grants	0	0	0
33	0	0	7720	Repairs & Maintenance	0	0	0
6,818	0	0	7720-08	Repairs & Maintenance - Building Repairs	0	0	0
1,647	0	0	7720-10	Repairs & Maintenance - Building Maintenance	0	0	0
141,646	0	0	7750	Professional Services	0	0	0
32,293	0	0	7750-04	Professional Services - Grants	0	0	0
0	0	0	7750-30	Professional Services - Annexation Elections	0	0	0
9,219	0	0	7790-20	Maintenance & Rental Contracts - Community Development Center	0	0	0
8,112	0	0	7840	M & S Computer Charges	0	0	0
18,161	0	0	7840-15	M & S Computer Charges - Planning	0	0	0
296,003	0	0		TOTAL MATERIALS AND SERVICES	0	0	0
				CAPITAL OUTLAY			
0	0	0	8750	Capital Outlay Computer Charges	0	0	0
0	0	0	8750-15	Capital Outlay Computer Charges - Planning	0	0	0
0	0	0		TOTAL CAPITAL OUTLAY	0	0	0
991,721	0	0		TOTAL REQUIREMENTS	0	0	0

			· · · · · · · · · · · · · · · · · · ·			
2019 ACTUAL	2020 ACTUAL	2021 AMENDED BUDGET	Department : 07 - PLANNING Section : 001 - ADMINISTRATION Program : N /A	2022 PROPOSED BUDGET	2022 APPROVED BUDGET	2022 ADOPTED BUDGET
			RESOURCES			
			LICENSES AND PERMITS			
0	0	0 4210	Business License	0	0	0
0	0	0	TOTAL LICENSES AND PERMITS	0	0	0
			MISCELLANEOUS			
0	180	0 6600-99	Other Income - Planning	0	0	0
0	180	0	TOTAL MISCELLANEOUS	0	0	0
0	180	0	TOTAL RESOURCES	0	0	0

				OI - GENERAL I OND			
2019 ACTUAL	2020 ACTUAL	2021 AMENDED BUDGET		Department : 07 - PLANNING Section : 001 - ADMINISTRATION Program : N/A	2022 PROPOSED BUDGET	2022 APPROVED BUDGET	2022 ADOPTE BUDGE
				REQUIREMENTS			
				PERSONNEL SERVICES			
0	2,468	0	7000	Salaries & Wages	0	0	C
0	39,262	22,058		Salaries & Wages - Regular Full Time ector - 0.10 FTE alyst - 0.15 FTE	21,939	21,939	21,939
0	0	0	7000-20	Salaries & Wages - Overtime	0	0	(
0	170	0	7300	Fringe Benefits	0	0	(
0	2,375	1,367	7300-05	Fringe Benefits - FICA - Social Security	1,327	1,327	1,327
0	555	320	7300-06	Fringe Benefits - FICA - Medicare	318	318	318
0	11,439	6,886	7300-15	Fringe Benefits - PERS - OPSRP - IAP	7,083	7,083	7,083
0	0	0	7300-16	Fringe Benefits - PERS Employer Incentive Program	0	0	(
0	7,445	4,886	7300-20	Fringe Benefits - Medical Insurance	5,060	5,060	5,060
0	1,200	750	7300-22	Fringe Benefits - VEBA Plan	750	750	750
0	43	26	7300-25	Fringe Benefits - Life Insurance	26	26	26
0	216	122	7300-30	Fringe Benefits - Long Term Disability	120	120	120
0	734	419	7300-35	Fringe Benefits - Workers' Compensation Insurance	417	417	417
0	9	9	7300-37	Fringe Benefits - Workers' Benefit Fund	5	5	5
0	65,916	36,843		TOTAL PERSONNEL SERVICES	37,045	37,045	37,045
				MATERIALS AND SERVICES			
0	0	0	7500	Credit Card Fees	0	0	C
0	0	0	7520	Public Notices & Printing	0	0	(
0	55	300	7540 Costs shared	Employee Events d city-wide for employee training, materials, and events.	400	400	400
0	0	0	7550	Travel & Education	0	0	(
0	0	0	7590	Fuel - Vehicle & Equipment	0	0	(
0	3,526	4,000		Electric & Natural Gas share of Community Development Center electricity expense.	4,000	4,000	4,000
0	7,500	7,400	7610-05	Insurance - Liability	7,100	7,100	7,100
•	1,800	1 900	7610-10	Insurance - Property	1,900	1,900	1,900
0	1,000	1,000	7010 10	modrance Troporty	1,000	1,000	.,

_	-			OI - OLIVENAL I OI	110					
2019 ACTUAL	2020 ACTUAL	2021 AMENDED BUDGET		Department : 07 - PLAN Section : 001 - ADMII Program : N /A				2022 PROPOSED BUDGET	2022 APPROVED BUDGET	2022 ADOPTE BUDGE
0	4,067	4,300		Janitorial				5,200	5,200	5,200
0	976	7,500	7660	s share of Community Development C Materials & Supplies ies and work station support.	enter janitorial serv	rice and supply	/ costs.	7,500	7,500	7,500
0	0	0	7710	Materials & Supplies - Grants	s			0	0	(
0	0	0	7720	Repairs & Maintenance				0	0	(
0	2,646	3,700	7720-08 Department	Repairs & Maintenance - Bui s share of Community Development C		improvements	S.	5,550	5,550	5,550
0	1,726	4,200	7720-10	Repairs & Maintenance - Bui	lding Maintenan	ce		4,200	4,200	4,200
0	175	2,200	7750	Professional Services				2,700	2,700	2,700
				tion se Allocation le Professional Services	<u>Units</u> 1 1	Amt/Unit 2,500 200	<u>Total</u> 2,500 200			
0	0	0	7750-04	Professional Services - Gran	its			0	0	(
0	7,251	0		Maintenance & Rental Contra Center e, HVAC, Fire/Security Alarm, Parking		-		8,500	8,500	8,500
0	1,271	1,746	`	nare of CDC Building) M & S Computer Charges				1,601	1,601	1,60
0	817	240	7840-16	M & S Computer Charges - P	Planning Adminis	stration		240	240	240
v	0		<u>Descrip</u>	•	<u>Units</u>	Amt/Unit 240	<u>Total</u> 240			
0	32,921	42,486		TOTAL MATER	RIALS AND SEI	RVICES		53,891	53,891	53,89 ⁻
				CAPITAL OUTLAY						
0	145	0	8750	Capital Outlay Computer Cha	arges			177	177	17
0	0	0	8750-16	Capital Outlay Computer Cha	arges - Planning	Administra	tion	0	0	
0	145	0		TOTAL C	APITAL OUTLA	<u>AY</u>		177	177	17
0	98,982	79,329		TOTAL	REQUIREMENT			91,113	91,113	91,113

2019 ACTUAL	2020 ACTUAL	2021 AMENDED BUDGET		Department : 07 - PLANNING Section : 025 - CURRENT PLANNING Program : N/A	2022 PROPOSED BUDGET	2022 APPROVED BUDGET	2022 ADOPTED BUDGET
				RESOURCES			
				LICENSES AND PERMITS			
0	88,869	50,000	Fees for pro	Planning Fees - Land Use Fees occasing land use applications (e.g. variances, conditional use permits, zone d plan amendments).	65,000	65,000	65,000
0	42,580	25,000	4250-25 Fees to cover applications	Planning Fees - Building Permit Review Fees er Planning Division costs associated with the review of building permit .	25,000	25,000	25,000
0	131,449	75,000		TOTAL LICENSES AND PERMITS	90,000	90,000	90,000
0	131,449	75,000		TOTAL RESOURCES	90,000	90,000	90,000

01 - GENERAL FUND

				01 - GENERAL I OND			
2019 ACTUAL	2020 ACTUAL	2021 AMENDED BUDGET		Department : 07 - PLANNING Section : 025 - CURRENT PLANNING Program : N/A	2022 PROPOSED BUDGET	2022 APPROVED BUDGET	2022 ADOPTE BUDGE
				REQUIREMENTS			
				PERSONNEL SERVICES			
0	0	0	7000	Salaries & Wages	0	0	(
0	170,567	187,433	Senior Plan Associate P	Salaries & Wages - Regular Full Time rector - 0.25 FTE ner - 1.00 FTE rlanner - 0.50 FTE nalyst - 0.55 FTE	184,521	184,521	184,52
0	0	0	7000-10	Salaries & Wages - Regular Part Time nnician - Combined Depts - 0.22 FTE	9,952	9,952	9,95
0	382	2,500	7000-20	Salaries & Wages - Overtime	0	0	
0	0	0	7300	Fringe Benefits	0	0	
0	10,373	11,776	7300-05	Fringe Benefits - FICA - Social Security	11,764	11,764	11,76
0	2,426	2,754	7300-06	Fringe Benefits - FICA - Medicare	2,820	2,820	2,82
0	52,957	58,531	7300-15	Fringe Benefits - PERS - OPSRP - IAP	61,989	61,989	61,98
0	0	0	7300-16	Fringe Benefits - PERS Employer Incentive Program	0	0	
0	31,871	34,948	7300-20	Fringe Benefits - Medical Insurance	36,742	36,742	36,74
0	4,750	5,140	7300-22	Fringe Benefits - VEBA Plan	5,200	5,200	5,20
0	243	258	7300-25	Fringe Benefits - Life Insurance	280	280	28
0	943	1,026	7300-30	Fringe Benefits - Long Term Disability	1,062	1,062	1,06
0	3,189	3,541	7300-35	Fringe Benefits - Workers' Compensation Insurance	3,516	3,516	3,51
0	47	91	7300-37	Fringe Benefits - Workers' Benefit Fund	71	71	7
0	277,747	307,998		TOTAL PERSONNEL SERVICES	317,917	317,917	317,91
				MATERIALS AND SERVICES			
0	1,208	5,000		Credit Card Fees o offer credit card payment services - monthly and percentage of overall credit ctions.	3,000	3,000	3,00
0	6,106	8,000	7520 Legal notice	Public Notices & Printing es for public hearings, public open houses, printing brochures, forms and surveys.	6,000	6,000	6,00
0	310	300	7540 Costs share	Employee Events and city-wide for employee training, materials, and events.	400	400	40
0	3,138	6,000		Travel & Education os in professional organizations (APA, ORAPA, ULI, ICMA); staff training, ommissoner training.	6,000	6,000	6,00
	460		7590	Fuel - Vehicle & Equipment	300	300	30

City of McMinnville Budget Document Report

2019 ACTUAL	2020 ACTUAL	2021 AMENDED BUDGET		Department : 07 - PLANNIN Section : 025 - CURREN Program : N/A				2022 PROPOSED BUDGET	2022 APPROVED BUDGET	2022 ADOPTEI BUDGE
0	1,931	0	7620	Telecommunications				0	0	0
0	1,040	7,500		Materials & Supplies ies and work station support.				2,500	2,500	2,500
0	0	0	7710	Materials & Supplies - Grants				0	0	0
0	0	19,000	7750	Professional Services				4,000	4,000	4,000
			Descrip	<u>vtion</u>	<u>Units</u>	Amt/Unit	<u>Total</u>			
			Transcr	riptionist - Planning Commission	1	4,000	4,000			
0	0	0	7750-04	Professional Services - Grants				0	0	0
0	5,314	6,536	7840	M & S Computer Charges				6,813	6,813	6,813
0	1,299	5,280	7840-17	M & S Computer Charges - Plan	ning Current			2,230	2,230	2,230
			<u>Descrip</u>	<u>vtion</u>	<u>Units</u>	Amt/Unit	<u>Total</u>			
			ESRI so	oftware share - 12.5%	1	1,100	1,100			
			AutoCA	D maintenance share	1	650	650			
			Office 3	365 licensing	2	240	480			
0	20,805	58,116		TOTAL MATERIA	LS AND SEI	RVICES		31,243	31,243	31,243
				CAPITAL OUTLAY						
0	602	0	8750	Capital Outlay Computer Charge	es			752	752	752
0	0	0	8750-17	Capital Outlay Computer Charge	es - Planning	Current		0	0	0
0	602	0		TOTAL CAP	ITAL OUTLA	<u>AY</u>		752	752	752
0	299,155	366,114		TOTAL REG	QUIREMENT	S		349,912	349,912	349,912

2019 ACTUAL	2020 ACTUAL	2021 AMENDED BUDGET	Department : 07 - PLANNING Section : 028 - LONG RANGE PLANNING Program : N/A	2022 PROPOSED BUDGET	2022 APPROVED BUDGET	2022 ADOPTED BUDGET
			RESOURCES			
			INTERGOVERNMENTAL			
0	9,570	1,200	Federal NPS CLG Grant ederal National Park Service Certified Local Government grant for historic ogram.	10,000 preservation	10,000	10,000
0	0	225,000	OR Dept of Land Conservation & Dev (DLCD) echnical Assistance and Planning grants.	0	0	0
0	9,570	226,200	TOTAL INTERGOVERNMENTAL	<u> </u>	10,000	10,000
0	9,570	226,200	TOTAL RESOURCES	10,000	10,000	10,000

•	•			01 - GENERAL I OND			
2019 ACTUAL	2020 ACTUAL	2021 AMENDED BUDGET		Department : 07 - PLANNING Section : 028 - LONG RANGE PLANNING Program : N/A	2022 PROPOSED BUDGET	2022 APPROVED BUDGET	2022 ADOPTEI BUDGE
				REQUIREMENTS			
				PERSONNEL SERVICES			
0	0	0	7000	Salaries & Wages	0	0	0
0	149,145	166,920	Senior Plan Associate P	Salaries & Wages - Regular Full Time rector - 0.30 FTE ner - 1.00 FTE rlanner - 0.50 FTE nalyst - 0.20 FTE	166,891	166,891	166,891
0	0	0	7000-10 Permit Tech	Salaries & Wages - Regular Part Time nnician - Combined Depts - 0.11 FTE	4,976	4,976	4,976
0	27,387	63,000	7000-15	Salaries & Wages - Temporary	0	0	0
0	382	2,500	7000-20	Salaries & Wages - Overtime	0	0	0
0	0	0	7300	Fringe Benefits	0	0	0
0	10,792	14,409	7300-05	Fringe Benefits - FICA - Social Security	10,396	10,396	10,396
0	2,524	3,371	7300-06	Fringe Benefits - FICA - Medicare	2,492	2,492	2,492
0	45,097	59,114	7300-15	Fringe Benefits - PERS - OPSRP - IAP	53,756	53,756	53,756
0	0	0	7300-16	Fringe Benefits - PERS Employer Incentive Program	0	0	0
0	24,766	26,968	7300-20	Fringe Benefits - Medical Insurance	29,066	29,066	29,066
0	3,700	4,000	7300-22	Fringe Benefits - VEBA Plan	4,150	4,150	4,150
0	205	216	7300-25	Fringe Benefits - Life Insurance	232	232	232
0	825	914	7300-30	Fringe Benefits - Long Term Disability	942	942	942
0	3,197	4,416	7300-35	Fringe Benefits - Workers' Compensation Insurance	3,176	3,176	3,176
0	44	82	7300-37	Fringe Benefits - Workers' Benefit Fund	61	61	61
0	268,063	345,910		TOTAL PERSONNEL SERVICES	276,138	276,138	276,138
				MATERIALS AND SERVICES			
0	0	10,000	Legal notice	Public Notices & Printing es for public hearings, public open houses, printing brochures, forms and surveys ge planning projects	10,000	10,000	10,000
0	255	300	7540	Employee Events	400	400	400
0	4,707	6,000	7550	ad city-wide for employees training, materials and events. Travel & Education os in professional organizations. Staff training. Planning Commissioner training.	6,000	6,000	6,000
0	1,931	0	7620	Telecommunications	0	0	0
	•						

				UI - GENERAL FUNL	•					
2019 ACTUAL	2020 ACTUAL	2021 AMENDED BUDGET	AMENDED Section: 028 - LONG RANGE PLANNING						2022 APPROVED BUDGET	202: ADOPTE BUDGE
0	4,414	10,000		Materials & Supplies es and work station support.				5,000	5,000	5,00
0	0	0	7710	Materials & Supplies - Grants Materials and Supplies				0	0	
0	190,789	395,700	7750	Professional Services				329,500	329,500	349,50
			Descrip	<u>tion</u>	<u>Units</u>	Amt/Unit	<u>Total</u>			
			Legal Expenses			20,000	20,000			
			Area Pla	an	1	150,000	150,000			
		Transcriptionist			1	4,500	4,500			
			Consult	ant Services	1	30,000	30,000			
			Resider	ntial Code Package - HB 2001	1	40,000	40,000			
				nventory	1	25,000	25,000			
				Planning	1	50,000	50,000			
				CLG Match	1	10,000	10,000			
			FY21 co	onsultancy moved to FY22 timing	1	20,000	20,000			
0	8,023	226,200	7750-04	Professional Services - Grants				10,000	10,000	10,00
			<u>Descrip</u>	<u>tion</u>	<u>Units</u>	Amt/Unit	<u>Total</u>			
			NPS - C	CLG Grant	1	10,000	10,000			
0	2,131	3,310	7840	M & S Computer Charges				3,394	3,394	3,39
0	1,299	4,380	7840-18 M & S Computer Charges - Planning Long Range				2,230	2,230	2,23	
			<u>Descrip</u>	<u>tion</u>	<u>Units</u>	Amt/Unit	<u>Total</u>			
			ESRI so	oftware share - 12.5%	1	1,100	1,100			
			AutoCA	D maintenance	1	650	650			
			Office 3	65 licensing	2	240	480			
0	213,548	655,890		TOTAL MATERIA	LS AND SEI	RVICES		366,524	366,524	386,52
				CAPITAL OUTLAY						
0	241	0	8750	Capital Outlay Computer Charge	es			374	374	3
0	0	0	8750-18 Capital Outlay Computer Charges - Planning Long Range					0	0	
0	241	0	TOTAL CAPITAL OUTLAY				374	374	37	
			TOTAL REQUIREMENTS					643,036	643,036	663,03

				0. <u>01.12.17.12.1</u>			
2019 ACTUAL	2020 ACTUAL	2021 AMENDED		Department : 07 - PLANNING Section : 031 - CODE COMPLIANCE	2022 PROPOSED	2022 APPROVED	2022 ADOPTED
	7.0.07.2	BUDGET	Gestion : 001 - 000E com Elano		BUDGET	BUDGET	BUDGET
				Program : N/A			
				RESOURCES			
				FINES AND FORFEITURES			
0	0	7,500	6115	Code Enforcement	7,500	7,500	7,500
				n-compliance with City ordinances and reimbursement to City for costs for			
			involuntary a	abatement.			
0	0	7,500		TOTAL FINES AND FORFEITURES	7,500	7,500	7,500
				MISCELLANEOUS			
0	0	0	6407-31	Donations-Planning - Code Compliance	0	0	0
0	0	0		TOTAL MISCELLANEOUS	0	0	0
0	0	7,500		TOTAL RESOURCES	7,500	7,500	7,500

			OI - GENERAL I OND			
2019 2020 ACTUAL ACTUAL A	2021 AMENDED BUDGET		Department : 07 - PLANNING Section : 031 - CODE COMPLIANCE Program : N/A	2022 PROPOSED BUDGET	2022 APPROVED BUDGET	2022 ADOPTE BUDGE
			REQUIREMENTS			
			PERSONNEL SERVICES			
0 0	0	7000	Salaries & Wages	0	0	0
0 123,782		Planning Direction Planning And Code Comple	Salaries & Wages - Regular Full Time ector - 0.10 FTE alyst - 0.10 FTE liance Officer II - 1.00 FTE liance Officer I - 1.00 FTE	134,336	134,336	134,336
0 0		7000-10 Permit Techi	Salaries & Wages - Regular Part Time nician - Combined Depts - 0.04 FTE	1,659	1,659	1,659
0 0	0	7000-20	Salaries & Wages - Overtime	0	0	0
0 0	0	7300	Fringe Benefits	0	0	0
0 7,435	8,427	7300-05	Fringe Benefits - FICA - Social Security	8,231	8,231	8,231
0 1,739	1,972	7300-06	Fringe Benefits - FICA - Medicare	1,973	1,973	1,973
0 33,814	37,114	7300-15	Fringe Benefits - PERS - OPSRP - IAP	39,998	39,998	39,998
0 0	0	7300-16	Fringe Benefits - PERS Employer Incentive Program	0	0	0
0 30,997	31,986	7300-20	Fringe Benefits - Medical Insurance	33,104	33,104	33,104
0 4,600	4,661	7300-22	Fringe Benefits - VEBA Plan	4,652	4,652	4,652
0 238	238	7300-25	Fringe Benefits - Life Insurance	244	244	244
0 687	748	7300-30	Fringe Benefits - Long Term Disability	748	748	748
0 2,316	2,565	7300-35	Fringe Benefits - Workers' Compensation Insurance	2,554	2,554	2,554
0 47	77	7300-37	Fringe Benefits - Workers' Benefit Fund	97	97	97
0 3,170	0	7300-40	Fringe Benefits - Unemployment	0	0	0
0 208,825	223,684		TOTAL PERSONNEL SERVICES	227,596	227,596	227,596
			MATERIALS AND SERVICES			
0 0		7500 Transactiona	Credit Card Fees al fees for paying code enforcement fines with credit card.	100	100	100
0 1,000	4,000		Public Notices & Printing als for door hangers, property notices, certified mailings.	4,000	4,000	4,000
0 292			Employee Events d city-wide for employee training, materials and events.	300	300	300
0 3,923	6,000		Travel & Education s in OCEA, staff training.	3,000	3,000	3,000
0 496	1,000	7590	Fuel - Vehicle & Equipment	1,000	1,000	1,000

2019 ACTUAL	2020 ACTUAL	2021 AMENDED BUDGET		Department : 07 - Section : 031 - Program : N/A	PLANNING CODE COMPLIANCE			2022 PROPOSED BUDGET	2022 APPROVED BUDGET	2022 ADOPTEI BUDGE
0	1,931	4,000	7620	Telecommunications				4,000	4,000	4,000
0	0	600	7630	Uniforms				600	600	600
0	4,652	10,000	7660 Office suppl	Materials & Supplies ies, work station support, neight	porhood clean-up supplies	S.		7,500	7,500	7,500
0	0	0	7660-25	Materials & Supplies - 0	Grants			0	0	0
0	0	0	7680-31	Materials & Supplies - Donations - Code Compliance				0	0	0
0	0	28,000	7750	Professional Services				18,050	18,050	18,050
				125 Admin Fee s Officer	<u>Units</u> 1 1 1	Amt/Unit 50 3,000 15,000	Total 50 3,000 15,000			
0	1,911	2,793	7840	M & S Computer Charg	es			2,561	2,561	2,561
0	1,299	780	7840-19	M & S Computer Charg	es - Planning Code C	ompliance		480	480	480
			Descrip Office 3	<u>tion</u> 65 licensing	<u>Units</u> 2	Amt/Unit 240	<u>Total</u> 480			
0	15,502	57,573		TOTAL M	ATERIALS AND SEI	RVICES		41,591	41,591	41,591
				CAPITAL OUTLAY						
0	217	0	8750	Capital Outlay Comput	er Charges			283	283	283
0	0	0	8750-19	Capital Outlay Comput	er Charges - Planning	Code Enfo	rcement	0	0	0
0	217	0		TOT	AL CAPITAL OUTLA	<u>4Y</u>		283	283	283
0	224,544	281,257		TO	TAL REQUIREMENT			269,470	269,470	269,470

POLICE DEPARTMENT

<u>Organization Set – Sections</u>	Organization Set #
Chief's Office	01-11-040
 Field Operations 	01-11-043
 Investigations and Support 	01-11-046

Budget Highlights

The McMinnville Police Department is committed to the safety and livability of our community. The 2021-22 proposed budget reflects our best efforts to ensure community safety, the investigation of criminal activity, and solving community livability issues. This year's budget reflects no new additional personnel or added hours in part time paid staff. Due to a 3.5 million-dollar budget gap, this fiscal year the police department will hold one full time police officer vacancy, as well as one part time office specialist.

Core Services

Field Operations

- Emergency and non-emergency calls-for-service response
- Initial and follow-up investigation of misdemeanor crimes and violations
- Initial investigation of felony crimes
- Traffic enforcement
- Serious injury crash investigations
- Special event coverage
- Participation in multi-agency accident investigation team
- Subpoena service

Investigations and Support Division

- Investigation of mandated and serious felony crimes, i.e., homicide, rape, child abuse, etc.
- Investigation of all serious person and property crimes
- High School and Middle School Resource Officers (SRO's)
- Public Information
- Emergency Management
- Liaison to State and Federal agencies
- Code and Parking enforcement
- Evidence and found property management and disposal
- Professional standards and Accreditation

Administrative

- Budget, Accounts Payable, Payroll
- Police records management and reporting required by law
- o Records requests, i.e., information, police report copies, etc.
- Volunteer Coordination
- Community Relations
- Facilitate community safety and educational events, i.e., National Night Out, Kids' Bicycle and Safety Fair, Parent-aid Drug Awareness Program, Coffee with a Cop, and Senior Citizen Safety and Awareness programs.

Professional Standards

To ensure the highest standards and best practices in law enforcement, the McMinnville Police Department maintains Accreditation through the Oregon Accreditation Alliance (OAA). Accreditation through the Alliance helps to ensure that the department's policies and practices are consistent with Oregon and Federal law, as well as state and national standards. In the spring of 2019, the Police Department was reaccredited through the OAA, and we will look to renew our state accreditation in 2022. As such, we will continue to follow OAA standards as we prepare for reaccreditation.

2021-2022 Budgeted Organizational Structure

- 1 Chief of Police
- 2 Captain
- 1 Administrative Sergeant
- 4 Patrol Sergeants
- 4 Corporals
- 22 Police Officers
- 1 Detective Sergeant
- 6 Detectives

- 1 Support Services Manager
- 3 Records Specialists
- 1 Evidence and Property Tech
- 1 Office Specialist (PT Evidence)
- 1 Parking Enforcement Officer
- 1 Office Specialist Asst. (P/T)
- 1 Facilities Maintenance (P/T)
- 2 School Resource Officers

The Future of MPD and Opportunities for Growth

The Future of MPD

The Police Department continues to provide services to our City and citizens during what I would characterize as both a challenging and progressive time in policing across our nation. The heightened scrutiny of our profession makes policing more complex than in years past. However, with all the complexities and challengers our staff face, MPD welcomes the hyper scrutiny and looks forward to being our best every day. We are empowered with great authority and responsibility in our community, and we stand ready to serve.

Over the last two and a half years we have been fortunate to add 6 sworn positions to our police department which has allowed us to increase our capacity in our detective section, School Resource section, as well as our Evidence section. We appreciate the faith our City and City Council have in us to be there for them. As we bring new officers on board to our department, it is critical that they see their role in community as both role models and leaders. The community deserves the best possible police department that provides services that other cities of comparable size provide. We are uniquely positioned right now to prepare the department to move forward in ways we have never seen. We have a tight knit team, we have hired employees who fit our organizational culture, and we are moving forward with the vision of making McMinnville the safest place to live, learn, work, and play. We will be a values driven organization.

Opportunities for Growth

Without a doubt the biggest strength the police department has are its employees and volunteers. They are intelligent, thoughtful, and dedicated to providing the best service possible to our citizens. Our staff is among the best and brightest in the State of Oregon, and we are continually looking for ways to improve the services we provide. We continue to have a great relationship with our citizens and City Council which is a strength that not all law enforcement agencies have.

As our organization grows older, MPD needs to ensure we are building a bench of future leaders. We have proposed the rank of

corporal to our organizational structure to provide formalized leadership opportunities, as well as provide for increased direct supervision of officers as our work and calls for service become more scrutinized and complex. This past year we were able to promote four new corporals to help with patrol supervision. It is imperative that MPD is not caught in a leadership void as our current employees in formal leadership positions inch closer to retirement.

As always, it is our commitment to the City that we have the best trained and most responsive police department possible. We will remain engaged with both our public and private partners, and search for new ways of being better tomorrow then we were today.

Mac-Town 2032 Strategic Plan Police Department Focus

In early 2019 the City Council adopted Mac-Town 2032, a strategic plan which will guide the city for the next decade or so. The MPD will support this strategic plan by ensuring decisions we make are made with the strategic plan in mind. For fiscal year 2020-21 the MPD will support plan in the following manner.

City Government Capacity

- Develop and foster local and regional partnerships
 - The police department works with local partners to bring expanded services to our city. These partners included local, state, and federal public safety organizations, such as Oregon State Police, Federal Bureau of Investigation, and Department of Human Services. We will continue to foster these relationships, as well as our inter county partnerships with YCSO, Newberg Dundee PD, Carlton PD and Yamhill PD.
- Invest in the City's Workforce
 - Police staff regularly attend in-service training, training conferences, and other training opportunities to grow their technical skills and reaffirm their core competencies. Each employee is encouraged to seek

- training opportunities to enrich themselves and bring added value back to the department.
- As mentioned previously we will be investing in formal leadership roles for MPD employees through the rank police corporal. In addition, we will be bringing in training which focuses on employee wellness. We have identified emotional wellness as essential components of having successful employees, and have stood up a formal Peer Support program in partnership with Responder Life
- We have funding for a voluntary annual mental wellness check for police department employees. This program aligns with the PD's desire to promote positive changes in the general wellness of our employees.



MPD workout room. Employee Wellness

Community Safety & Resiliency

- Build a community culture of safety (consider best practices)
 - Our organization is built upon safety as our number one priority. We continually train, plan, and debrief incidents to ensure we are completing our jobs with safety in the forefront of our minds.
- Provide exceptional police services
 - Our organization is accredited by an independent body known as the Oregon Accreditation Alliance (OAA). In the spring of 2019, we were once again reaccredited by the OAA as proof we are maintaining the highest standards and have shown proof that we are adhering to the OAA's best practice models. We will continue to follow this best practices and look forward to our reaccreditation in 2022.
- Lead and Plan for Emergency Preparedness
 - We will continue to train and engage with our local partners in planning for emergency preparedness. We have historically worked with the MSD on active shooter exercises to prepare our employees, and educated MSD staff on how to respond in the event we encountered these types of incidents. In addition, we will look for opportunities to train with the MFD and other city entities to enhance our response to disasters both natural and manmade.

Engagement and Inclusion

- Actively protect people from Discrimination & Harassment
 - MPD will actively seek out and hold those persons responsible who commit biased based crimes.
 - As a part of Oregon's statewide STOP Program, in July of 2019 MPD began reporting to the State of Oregon all officer self-initiated contacts with citizens to ensure that biased based policing is not taking place. This

program was implemented by the Oregon State Legislature to ensure policing contacts are taking place for valid reasons and without discrimination or harassment.

Celebrate diversity of McMinnville

- MPD engages with the Hispanic community through Spanish speaking staff and having forms in Spanish. Our ongoing work with Unidos' ALERT team is a model program for law enforcement which seeks to ensure our PD is engaging with the Latino population in a meaningful and purposeful manner. We will continue to seek out opportunities to expand our outreach programs and engage with the Latino population.
- Grow City's employees and Boards and Commissions to reflect our community.
 - MPD will continue to look to bring in a diverse workforce which reflects our City's demographic makeup. We will seek opportunities for our staff to take part in boards or committees which will open up opportunities to forge new relationships with our diverse city and its citizens.
 - MPD brought in an outside consultant in FY 20-21 to assist and train our staff in understanding the principles of diversity, equity, and inclusion training. We will continue to seek out opportunities to deepen our understanding of our community through deeper discussions.

Economic Prosperity

• Maintain and enhance our high quality of life

Although one would not think of police department as having a role in economic prosperity, we find ourselves on the frontline of ensuring we maintain our city's high quality of life. MPD will continuously strive to meet the expectations of our citizens and business community by ensuring it is safe and livable. Our crime rate is a direct reflection on the livability of our city, and MPD will ensure that we are proactive and attentive to the needs of our city and citizens so that we may all prosper. I am happy to report that that in 2019 our City's crime rate reduced by just over 10%.



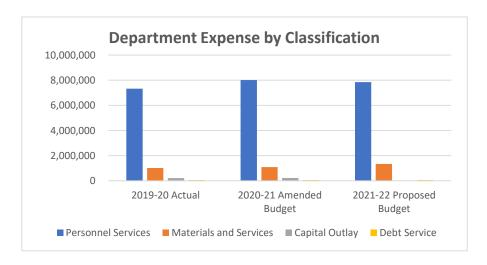
In 2020 MPD began the purchase of hybrid Ford Explorers to replace older vehicles. Hybrid vehicles will save on fuel costs and have less impact on our environment

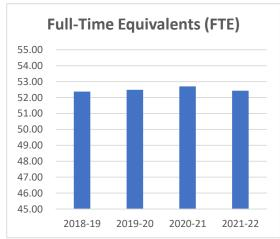
General Fund - Police 2021 - 2022 Proposed Budget

Department Cost Summary

	2019-20 Actual	2020-21 Amended Budget	2021-22 Proposed Budget	Budget Variance
Revenue				
Charges for Services	47,021	53,255	54,370	1,115
Fines and Forfeitures	0	0	0	0
Intergovernmental	87,530	116,000	500,200	384,200
Licenses and Permits	33,237	40,000	30,000	(10,000)
Miscellaneous	84,600	67,392	49,940	(17,452)
Other Financing Source	0	0	0	0
Revenue Total	252,388	276,647	634,510	357,863
Expenses				
Personnel Services	7,335,876	8,014,370	7,846,259	(168,111)
Materials and Services	1,017,154	1,085,394	1,333,890	248,496
Capital Outlay	220,024	230,926	8,759	(222,167)
Debt Service	63,792	63,794	63,793	(1)
Expenses Total	8,636,846	9,394,484	9,252,701	(141,783)
Unrestricted Resources Required	(8,384,458)	(9,117,837)	(8,618,191)	499,646

	Adopted	Adopted	Adopted	Proposed
	2018-19	2019-20	2020-21	2021-22
Full-Time Equivalents (FTE)	52.37	52.49	52.70	52.43





External Core Services

High Priority Services

- All uniformed officers respond to emergency and non-emergency calls for service.
- Conduct criminal investigations to hold offenders accountable.
- School Resource Officers provide law enforcement services that align with common goals in partnership with the McMinnville School District.
- Detectives conduct complex investigations related to serious person and property crimes (ex. homicides, child and adult sex crimes, robberies etc).
- Process and account for evidence through best practices and ensure that evidence and property taken in is accurately
 accounted for.
- Respond to parking complaints in both prohibited and timed parking areas.
- Testify at both the local, state, and federal level involving cases which have resulted in prosecution.

Medium High Priority Services

- Traffic enforcement utilizing officer discretion through education and enforcement of state and local laws.
- Crime scene processing by our evidence section.
- Front office/record section assist and handle low level questions related to complaints or citizens inquires.
- Process records requests from citizens or other entities we are required to provide timely responses to information sought by external requestors.
- Emergency Management coordination with local, state, and federal partners

Medium Priority Services

- School Resource Officers provide classroom instruction to students and staff.
- Park Ranger program supervision and support for our seasonal staff
- Sex offender registration
- · Review permit requests that support local business
- Provide large scale event planning that support local and regional goals (ex. downtown festivals, Oregon International Air Show).

Medium Low Priority Services

- Community outreach and educational opportunities (ex. Chamber leadership program presentations)
- Community events such as Shop with a Cop, National Night Out, Tip a Cop, partnerships with Special Olympics.
- Provide training to our citizens through formal presentations to our community partners
- Courier services delivery or reports and mail to support our criminal justice partners.
- Coordinate animal control services with our partner Homeward Bound Pets
- Social media management to inform our citizenry about events and what his occurring within the police department.
- Coordination of our second-hand dealer program.

2016	Detective Section caseload continues to see a significant	2018	City Council authorizes the hiring of 2 additional police
	increase, detectives add additional detective to unit.		officers to enhance police services.
2016	City Council authorizes the hiring of 3 additional police officers to enhance police services.		MPD takes over the Park Ranger program from the Parks and Recreation Department.
2016	Department continues Latino community outreach through the aLERT program.		MPD responds to citizen complaints about behavioral issues in City Parking lots and the Parking Structure. A code
2016	Department receives Reaccreditation Award from		of conduct ordinance is adopted by City Council
	Oregon Accreditation Alliance	2019	MPD adds Corporals to their
2017	City Council authorizes the Police Department to hire 1 additional Police Officer, and		rank structure to add capacity to their leadership and provide for succession planning.
	1 Code Enforcement position.	2019	MPD begins reinforcing
2017	Police Department moves to purchasing Ford Explorer SUV's to		employee wellness by beginning to stand up a formal Peer Support Team, and updating our gym through donations.
	provide more room for the officers and		MPD partnered with the City Council, other City Departments, and private
	their equipment		partners to roll out a
2017	MPD and Parks and Rec Department stand up the Downtown Safety Task Force to address downtown behavior issues.		Prohibited Camping Ordinance to deal with chronic behavioral and criminal activity taking place within our City.

MPD receives its 2nd reaccreditation award from the Oregon Accreditation Alliance.

MPD and the City recognize the importance of officer wellness and enter into an agreement with the MPA to begin officer wellness checkups.

2020

2020

The COVID-19 pandemic requires MPD to curtail some City services. MPD closes our front office to the public, and we have little to no school resource officer deployment. Traffic enforcement is limited.

MDP canine Axell retires due to an aggressive medical issue. He later passes away.

MPD launches updated radio system, moving from an analog to digital platform with encryption.

POLICE DEPARTMENT Chief's Office

Organization Set – Programs	Organization Set #
 Administration 	01-11-040-501
 Records 	01-11-040-580
 IS – Technology 	01-11-040-589
 Community Education 	01-11-040-592

,			01 - GENERAL FUND			
2019 ACTUAL	2020 ACTUAL	2021 AMENDED	Department : 11 - POLICE Section : 040 - CHIEF'S OFFICE	2022 PROPOSED	2022 APPROVED	2022 ADOPTE BUDGE
		BUDGET	Program: 501 - ADMINISTRATION	BUDGET	BUDGET	BUDGE
			RESOURCES			
			LICENSES AND PERMITS			
39,749	33,237	40,000	4490 Licenses & Permits - Misc Permit fee for second hand merchants and pawnbrokers. K9 licensing fee received quarterly from Yamhill County.	30,000	30,000	30,000
39,749	33,237	40,000	TOTAL LICENSES AND PERMITS	30,000	30,000	30,000
			INTERGOVERNMENTAL			
3,733	3,331	3,000	4560 BVP Grant Federal Bulletproof Vest Partnership Grant which funds 50% of the bulletproof vest purchases.	3,200	3,200	3,200
0	0	0	4596-16 OR Criminal Justice Commission - CESF Grant	0	0	0
0	0		4597-05 US Department of Justice - JAG-Body Worn/In Car Cameras Grant application to be submitted for body worn and in-car video cameras	385,000	385,000	385,000
2,932	1,611	0	4600 Traffic Safety Grant-DUII	0	0	0
4,733	0	0	4605 Traffic Safety Grant-Speed	0	0	0
0	1,595	0	4609 Distracted Driving Enforcement Grant	0	0	0
1,645	0	0	4610 Traffic Safety Grant-Safety Belt	0	0	0
13,043	6,536	3,000	TOTAL INTERGOVERNMENTAL	388,200	388,200	388,200
			CHARGES FOR SERVICES			
10,031	10,720	9,500	Fees charged by the Police Department per service: 25 Video or audio recording per listen 15 Non criminal fingerprinting 20 Photocopy per police report	10,500	10,500	10,500
950	0	500	5350 Registration Fees Fees received for department hosted trainings	500	500	500
29,560	30,152	30,755	5400-30 Property Rentals - YCOM Yamhill Communications Agency (YCOM) rental of space in Police Department for emergency communications operation.	31,370	31,370	31,370
40,541	40,871	40,755	TOTAL CHARGES FOR SERVICES	42,370	42,370	42,370
			MISCELLANEOUS			
3,300	4,630	8,600	6400 Donations - Police	4,000	4,000	4,000

2019 ACTUAL	2020 ACTUAL	2021 AMENDED BUDGET	Department : 11 - POLICE Section : 040 - CHIEF'S OFFICE Program : 501 - ADMINISTRATION	2022 PROPOSED BUDGET	2022 APPROVED BUDGET	2022 ADOPTED BUDGET
17,863	7,192	0	6600-05 Other Income - Workers' Comp Reimbursement Workers compensation time-loss reimbursements while injured worker is unable to work due to on-the-job injury. Also, State of Oregon employer-at-injury Program pays 50% of light duty wages for any employee placed on an official light duty job for up to t	0	0	0
0	0	0	6600-22 Other Income - Airshow	10,000	10,000	10,000
0	0	250	6600-25 Other Income - PD Reserves Revenue received for police reserve coverage of special events, primarily from Linfield College and McMinnville School District #40.	250	250	250
6,000	0	0	Other Income - Park Rangers McMinnville Downtown Association support to help fund Downtown Park Ranger Program.	0	0	0
46,401	72,779	55,000	6600-95 Other Income - Police Miscellaneous police revenue including unclaimed property and surplus property sale; police officer witness fees for appearing in other than Municipal Court, such as before the Grand Jury or Circuit Court; and special event police officer coverage	20,000	20,000	20,000
73,564	84,600	63,850	TOTAL MISCELLANEOUS	34,250	34,250	34,250
166,897	165,244	147,605	TOTAL RESOURCES	494,820	494,820	494,820

J				VI - GENERAL FUND			
2019 ACTUAL	2020 ACTUAL	2021 AMENDED		Department : 11 - POLICE Section : 040 - CHIEF'S OFFICE	2022 PROPOSED	2022 APPROVED	202: ADOPTE
		BUDGET	Program: 501 - ADMINISTRATION		BUDGET	BUDGET	BUDGE
				REQUIREMENTS			
				PERSONNEL SERVICES			
7,842	-6,361	0	7000	Salaries & Wages	0	0	(
208,855	214,057	217,865	7000-05 Police Chief Support Serv	Salaries & Wages - Regular Full Time - 1.00 FTE vices Manager - 1.00 FTE	210,759	210,759	210,759
20,815	24,105	23,073	7000-10	Salaries & Wages - Regular Part Time alist I - 0.60 FTE*	0	0	(
			*Position will	be vacant for Fiscal Year 2021-22.			
4,200	4,200	4,200	7000-30 Police Chief's	Salaries & Wages - Auto Allowance s \$350 per month automobile allowance.	4,200	4,200	4,200
300	0	0	7000-37	Salaries & Wages - Medical Opt Out Incentive	0	0	(
8,387	-1,042	0	7300	Fringe Benefits	0	0	(
13,898	14,386	14,775	7300-05	Fringe Benefits - FICA - Social Security	13,005	13,005	13,00
3,283	3,412	3,555	7300-06	Fringe Benefits - FICA - Medicare	3,117	3,117	3,11
64,605	79,035	80,021	7300-15	Fringe Benefits - PERS - OPSRP - IAP	72,326	72,326	72,32
0	0	0	7300-16	Fringe Benefits - PERS Employer Incentive Program	0	0	(
40,070	47,654	48,450	7300-20	Fringe Benefits - Medical Insurance	42,772	42,772	42,77
17,500	7,000	7,000	7300-22	Fringe Benefits - VEBA Plan	6,000	6,000	6,00
324	324	324	7300-25	Fringe Benefits - Life Insurance	216	216	210
1,254	1,289	1,308	7300-30	Fringe Benefits - Long Term Disability	1,144	1,144	1,14
3,738	5,351	5,988	7300-35	Fringe Benefits - Workers' Compensation Insurance	5,777	5,777	5,77
62	57	60	7300-37	Fringe Benefits - Workers' Benefit Fund	46	46	4
7	2	50	7400-10	Fringe Benefits - Volunteers - Workers' Compensation Insurance	50	50	50
395,139	393,469	406,669		TOTAL PERSONNEL SERVICES	359,412	359,412	359,41
				MATERIALS AND SERVICES			
1,071	654	500	7500	Credit Card Fees	1,300	1,300	1,30
766	603	,	_	Public Notices & Printing or employment positions, community events, and newspaper subscriptions.	0	0	(
1,187	2,630	2,200	7530	Training	800	800	80
5,386	5,282	6,100	7540 Costs shared	Employee Events d city-wide for employee training, materials, and events.	8,400	8,400	8,400

2019 ACTUAL	2020 ACTUAL	2021 AMENDED BUDGET		Department : 11 - POLICE Section : 040 - CHIEF'S OFI Program : 501 - ADMINISTRATION	_			2022 PROPOSED BUDGET	2022 APPROVED BUDGET	2022 ADOPTED BUDGET
9,294	4,333	5,600	7550 Membership	Travel & Education as and training for Chief, Support Services Ma				1,500	1,500	1,500
633	1,091	3,000	7570	Dept Employee Recognition volunteers, and reserves appreciation dinner	-	ertificates, etc.		1,500	1,500	1,500
619	848	1,000	7590	Fuel - Vehicle & Equipment				1,000	1,000	1,000
119,000	124,900	131,600	7610-05	Insurance - Liability				144,700	144,700	144,700
13,000	12,900	18,400	7610-10	Insurance - Property				23,900	23,900	23,900
8,507	11,932	10,460	7620	Telecommunications				9,820	9,820	9,820
			<u>Descrip</u>	<u>tion</u>	<u>Units</u>	Amt/Unit	<u>Total</u>			
			•	ones - Chief, records, volunteers	12	135	1,620			
				n - landlines	10	650	6,500			
				es for fire alarm panels fee for emergency operations landlines	12 1	100 500	1,200 500			
974	1,138	1,500	7630-05 Uniforms for	Uniforms - Employee	ı	300	300	500	500	500
11,179	11,075	12,000		Materials & Supplies				11,000	11,000	11,000
0	0	0	7660-25	Materials & Supplies - Grants				0	0	0
3,300	4,630	3,500		Materials & Supplies - Donations d supplies purchases funded by revenue acc	ount 6400, [Donations - Po	lice.	4,000	4,000	4,000
0	0	0	7710-16	Materials & Supplies - Grants - CE	SF Grant			820	820	820
155	1,609	1,000	7720-14	Repairs & Maintenance - Vehicles				750	750	750
57,065	124,681	60,674	7750	Professional Services				62,550	62,550	62,550
			<u>Descrip</u>	<u>tion</u>	<u>Units</u>	Amt/Unit	<u>Total</u>			
			Audit Fe	ee Allocation	1	14,400	14,400			
				125 Admin Fee	1	50	50			
			,	le Professional Services ard Bound Pets - kennel fee	1 12	2,000	2,000			
				ard Bound Pets - kermer ree ard Bound Pets - contract to release dogs	12	2,375 425	28,500 5,100			
				ipport Program	1	5,500	5,500			
				ee annual wellness check	1	500	500			
			Labor la	aw attorney services	1	5,000	5,000			
			Misc se	rvices (flash alert / language line)	1	1,500	1,500			
0	0	0	7750-04	Professional Services - Grants				0	0	0
1,298	0	0	7750-10	Professional Services - Training				0	0	0
41,093	44,387	41,100	7790	Maintenance & Rental Contracts				34,970	34,970	34,970
0	885	500	7800	M & S Equipment				0	0	0

2019 ACTUAL	2020 ACTUAL	2021 AMENDED BUDGET		Department : 11 - POLICE Section : 040 - CHIEF'S OFFICE Program : 501 - ADMINISTRATION	2022 PROPOSED BUDGET	2022 APPROVED BUDGET	2022 ADOPTED BUDGET
9,576	9,006	6,000	7820	M & S Equipment - Grants	6,400	6,400	6,400
0	0	0	7820-10 Anticipated of	M & S Equipment - Grants - Justice Assistance Grant (JAG) grant funding to purchase body worn and in-car cameras	385,000	385,000	385,000
0	0	0	7820-16	M & S Equipment - Grants - CESF Grant	0	0	0
284,104	362,582	306,134		TOTAL MATERIALS AND SERVICES	698,910	698,910	698,910
679,243	756,051	712,803		TOTAL REQUIREMENTS	1,058,322	1,058,322	1,058,322

2019 ACTUAL	2020 ACTUAL						2022 PROPOSED BUDGET	2022 APPROVED BUDGET	2022 ADOPTE BUDGE
					REMENTS				
				PERSONNEL SERVICES					
158,807	170,178	180,717	7000-05 Police Record	Salaries & Wages - Regular Fullds Specialist - 3.00 FTE	II Time		172,381	172,381	172,381
363	197	1,209	7000-20	Salaries & Wages - Overtime			2,008	2,008	2,008
9,540	10,210	11,276	7300-05	Fringe Benefits - FICA - Social	Security		10,555	10,555	10,555
2,231	2,388	2,637	7300-06	Fringe Benefits - FICA - Medica	nre		2,528	2,528	2,528
35,385	45,663	49,032	7300-15	Fringe Benefits - PERS - OPSR	P - IAP		50,799	50,799	50,799
0	0	0	7300-16	Fringe Benefits - PERS Employ	er Incentive Program		0	0	0
50,187	52,249	55,032	7300-20	Fringe Benefits - Medical Insur	ance		55,032	55,032	55,032
1,238	1,200	1,200	7300-22	Fringe Benefits - VEBA Plan			1,350	1,350	1,350
324	324	324	7300-25	Fringe Benefits - Life Insurance	9		324	324	324
825	849	928	7300-30	Fringe Benefits - Long Term Di	sability		920	920	920
100	137	260	7300-35	Fringe Benefits - Workers' Con	pensation Insurance		286	286	286
68	62	69	7300-37	Fringe Benefits - Workers' Ben	efit Fund		69	69	69
259,068	283,456	302,684		TOTAL PERSO	NNEL SERVICES		296,252	296,252	296,252
				MATERIALS AND SERVICES	<u>s</u>				
659	0	1,500	7550	Travel & Education			0	0	0
661	1,009	1,050	7630-05	Uniforms - Employee			0	0	0
4,293	5,722	5,000	7660	Materials & Supplies			5,000	5,000	5,000
165	172	0	7750	Professional Services			100	100	100
			Description 1	<u>on</u> 25 Admin Fee	Units Amt/Unit 1 100	<u>Total</u> 100			
0	429	500	7800	M & S Equipment			0	0	0
14,049	6,021	6,130	8040	Regional Automated Info Netw	ork		6,200	6,200	6,200
19,827	13,352	14,180		TOTAL MATERIA	LS AND SERVICES		11,300	11,300	11,300
278,895	296,808	316,864		TOTAL DE	QUIREMENTS		307,552	307,552	307,552

_	-		OI - OLIVLINAL I OI	10					
2019 ACTUAL	2020 ACTUAL	L AMENDED	Department : 11 - POLIC Section : 040 - CHIEF				2022 PROPOSED	2022 APPROVED	2022 ADOPTED
		BUDGET	Program: 589 - IS - TEC	HNOLOGY			BUDGET	BUDGET	BUDGET
				JIREMENTS					
			MATERIALS AND SERVIC	<u>ES</u>					
54,773	58,153	3 86,583	7840 M & S Computer Charges I.S. Fund materials & supplies costs shared city-wi	de			79,402	79,402	79,402
96,078	85,278	8 86,100	7840-20 M & S Computer Charges - P	olice			90,280	90,280	90,280
			<u>Description</u>	<u>Units</u>	Amt/Unit	<u>Total</u>			
			Central Square message switch support	1	3,300	3,300			
			Central Square e-ticketing import	1	1,400	1,400			
			Central Square remote support	1	400	400			
			Central Square mobile support	1	8,100	8,100			
			Central Square RMS maintenance	1	9,800	9,800			
			WebLEDS maintenance	1	1,200	1,200			
			E-ticketing maintenance-67% shared with Mur	ni Court 1	8,600	8,600			
			E-ticketing annual hosting fee	1	800	800			
			Netmotion maintenance - 50% shared with Fire	e, Amb 1	2,700	2,700			
			Office 365 licensing	47	240	11,280			
			EvidenceOnQ maintenance (with DigitalEvider	nce) 1	17,000	17,000			
			Printer replacement	1	1,200	1,200			
			Printer maintenance	1	1,000	1,000			
			Spare Zebra mobile printer	1	1,000	1,000			
			Desktop replacements	3	1,500	4,500			
			Mobile computer replacements	3	2,000	6,000			
			MDT repair	1	2,000	2,000			
			Data 911 hardware maintenance	1	10,000	10,000			
150,851	143,431	1 172,683	TOTAL MATER	IALS AND SE	RVICES		169,682	169,682	169,682
			CAPITAL OUTLAY						
0	6,590	0 0	8750 Capital Outlay Computer Cha	ırges			8,759	8,759	8,759
34,019	37,430	0 46,000	8750-20 Capital Outlay Computer Cha	rges - Police			0	0	0
34,019	44,020	0 46,000	TOTAL CA	8,759	8,759	8,759			
184,869	187,451	1 218,683	TOTAL R	EQUIREMENT	rs		178,441	178,441	178,441

2019 ACTUAL	2020 ACTUAL	2021 AMENDED BUDGET		Department : 11 - POLICE Section : 040 - CHIEF'S OFFICE Program : 592 - COMMUNITY EDUCATION	2022 PROPOSED BUDGET	2022 APPROVED BUDGET	2022 ADOPTED BUDGET
				REQUIREMENTS			
				MATERIALS AND SERVICES			
0	0	500	7520	Public Notices & Printing	0	0	0
4,708	4,073	5,500	7660	Materials & Supplies	4,200	4,200	4,200
4,708	4,073	6,000		TOTAL MATERIALS AND SERVICES	4,200	4,200	4,200
4,708	4,073	6,000		TOTAL REQUIREMENTS	4,200	4,200	4,200

POLICE DEPARTMENT Field Operations

<u>Organization Set – Programs</u>	Organization Set #
 Administration 	01-11-043-501
 Patrol 	01-11-043-553
 Traffic 	01-11-043-556
 Reserves 	01-11-043-562
 Canine 	01-11-043-565

•	•			OI - GENERALI O	ND					
2019 ACTUAL	2020 ACTUAL	2021 AMENDED		Department : 11 - POLI Section : 043 - FIEL I				2022 PROPOSED	2022 APPROVED	202: ADOPTE
		BUDGET		Program: 501 - ADMINISTRATION				BUDGET	BUDGET	BUDGE
				REG	QUIREMENTS					
				PERSONNEL SERVICES						
116,269	119,149	121,263	7000-05 Police Captair	Salaries & Wages - Regular n - 1.00 FTE	Full Time			128,882	128,882	128,882
2,820	2,880	2,880	7000-30 Police Captair	Salaries & Wages - Auto Alle 's \$240 per month automobile allow				2,880	2,880	2,880
7,216	7,426	7,697	7300-05	Fringe Benefits - FICA - Soc	ial Security			7,972	7,972	7,972
1,688	1,737	1,800	7300-06	Fringe Benefits - FICA - Med	dicare			1,911	1,911	1,911
37,208	44,772	45,548	7300-15	Fringe Benefits - PERS - OP	SRP - IAP			47,580	47,580	47,580
0	0	0	7300-16	Fringe Benefits - PERS Emp	oloyer Incentive F	Program		0	0	0
19,078	20,265	20,568	7300-20	Fringe Benefits - Medical Ins	surance			21,320	21,320	21,320
3,000	3,000	3,000	7300-22	Fringe Benefits - VEBA Plan	ı			3,000	3,000	3,000
108	108	108	7300-25	Fringe Benefits - Life Insura	108	108	108			
632	647	658	7300-30	Fringe Benefits - Long Term	636	636	636			
3,282	4,640	5,065	7300-35	Fringe Benefits - Workers' C	Compensation In	surance		4,905	4,905	4,905
23	20	23	7300-37	Fringe Benefits - Workers' E	Benefit Fund			23	23	23
191,323	204,645	208,610		TOTAL PER	SONNEL SERV	ICES		219,217	219,217	219,217
				MATERIALS AND SERVIO	CES					
349	705	1,600	7530	Training				500	500	500
954	480	1,000	7550 Membership a	Travel & Education and training				800	800	800
17,818	29,443	27,229		Telecommunications ommunications for entire Field Ope	rations Division.			27,204	27,204	27,204
			•		<u>Units</u> 12 12 1	Amt/Unit 533 1,684 600	<u>Total</u> 6,396 20,208 600			
1,102	856	900	7630-05	Uniforms - Employee				900	900	900
749	796	1,000	7660	Materials & Supplies				1,000	1,000	1,000
			Description Misc office	<u>on</u> e supplies	<u>Units</u> 1	<u>Amt/Unit</u> 1,000	<u>Total</u> 1,000			

				V. VIII.V.II.V.						
2019 ACTUAL	2020 ACTUAL	2021 AMENDED		Department : 11 - POLICE				2022 PROPOSED	2022 APPROVED	2022
ACTUAL	ACTUAL			Section: 043 - FIELD	OPERATIONS				BUDGET	ADOPTED BUDGET
		BUDGET		Program : 501 - ADMINI	STRATION			BUDGET	BUDGET	BUDGE
355	922	50	7750	Professional Services				50	50	50
			<u>Descr</u>	i <u>ption</u>	<u>Units</u>	Amt/Unit	<u>Total</u>			
			Section	n 125 Admin Fee	1	50	50			
0	0	200	7800	M & S Equipment				0	0	0
21,327	33,202	31,979		TOTAL MATER	RIALS AND SEI	RVICES		30,454	30,454	30,454
				CAPITAL OUTLAY						
0	0	0	8850	Vehicles				0	0	0
0	0	0		TOTAL C	APITAL OUTLA	<u>AY</u>		0	0	0
212,650	237,847	240,589		TOTAL REQUIREMENTS				249,671	249,671	249,671

U	•			UI - GLINLINAL I UIN						
2019 ACTUAL	2020 ACTUAL	2021 AMENDED BUDGET		Department : 11 - POLICE Section : 043 - FIELD O Program : 553 - PATROL				2022 PROPOSED BUDGET	2022 APPROVED BUDGET	2022 ADOPTE BUDGE
				-	REMENTS					
				PERSONNEL SERVICES						
2,270,380	2,445,647	2,532,724	Police Serge Police Corpo	Salaries & Wages - Regular Ful eant - Patrol - 4.00 FTE oral - Patrol - 4.00 FTE or - Patrol - 22.00 FTE*	II Time			2,519,535	2,519,535	2,519,535
			*One position	n will be vacant for Fiscal Year 2021-22	& three positions	will be vacant	until			
436,807	321,475	373,482	7000-20	Salaries & Wages - Overtime				373,453	373,453	373,453
164,103	168,427	180,184	7300-05	Fringe Benefits - FICA - Social	Security			175,586	175,586	175,586
38,820	39,689	42,137	7300-06	Fringe Benefits - FICA - Medica	are			41,946	41,946	41,946
695,196	849,976	988,203	7300-15	Fringe Benefits - PERS - OPSR	P - IAP			979,762	979,762	979,762
0	0	0	7300-16	Fringe Benefits - PERS Employ	er Incentive F	Program		0	0	C
483,002	525,956	540,632	7300-20	Fringe Benefits - Medical Insur	ance			514,076	514,076	514,076
9,225	9,025	9,150	7300-22	Fringe Benefits - VEBA Plan				9,450	9,450	9,450
3,065	3,219	3,182	7300-25	Fringe Benefits - Life Insurance	е			3,024	3,024	3,024
11,406	11,787	13,085	7300-30	Fringe Benefits - Long Term Di	sability			12,806	12,806	12,806
74,426	101,889	118,572	7300-35	Fringe Benefits - Workers' Con	npensation Ins	surance		118,033	118,033	118,033
811	748	702	7300-37	Fringe Benefits - Workers' Ben	efit Fund			671	671	671
19,849	12,960	15,002	7300-40	Fringe Benefits - Unemployme	nt			0	0	O
4,207,089	4,490,795	4,817,055		TOTAL PERSO	NNEL SERV	ICES		4,748,342	4,748,342	4,748,342
				MATERIALS AND SERVICES	<u>s</u>					
8,739	7,105	9,000	7550	Travel & Education				4,500	4,500	4,500
67,027	61,140	72,000	7590	Fuel - Vehicle & Equipment				73,000	73,000	73,000
29,973	20,032	27,000	7630-05 Equipment for	Uniforms - Employee or new hires, rain jacket and pants replace	cements, uniform	updates for p	atrol	27,000	27,000	27,000
12,924	16,162	13,992	7660	Materials & Supplies				13,992	13,992	13,992
			Trauma	tion s, CD's, forms and equipment for patrol kit supplies f stop sticks	<u>Units</u> 1 1 3	Amt/Unit 9,500 2,875 539	<u>Total</u> 9,500 2,875 1,617			
1,840	0	2,700	7720	Repairs & Maintenance	_		,-	2,700	2,700	2,700

			OI SEILENALI	•						
2020 ACTUAL	2021 AMENDED BUDGET		Section: 043 - FI	ELD OPERATIONS				2022 PROPOSED BUDGET	2022 APPROVED BUDGET	2022 ADOPTED BUDGET
39,800	40,000	7720-14	Repairs & Maintenance -	Vehicles				40,000	40,000	40,000
0	1,000			Vehicle Electronics	•			1,000	1,000	1,000
515	1,160	7750	Professional Services					560	560	560
		<u>Descrip</u>	<u>ion</u>	<u>Units</u>	<u> </u>	Amt/Unit	<u>Total</u>			
		Section	125 Admin Fee	1		560	560			
25,878	22,464	7800	M & S Equipment					0	0	0
170,632	189,316		TOTAL MA	TERIALS AND SE	RV	ICES		162,752	162,752	162,752
			CAPITAL OUTLAY							
176,004	184,926	8850	Vehicles					0	0	0
176,004	184,926		TOTAL	CAPITAL OUTLA	ΑY			0	0	0
			DEBT SERVICE							
58,541	55,511	9410-05 Lease princi)17·	-18 and 2018	3-19.	58,362	58,362	58,362
5,251	8,283	9410-10	Vehicle Lease/Purchase	· Interest				5,431	5,431	5,431
63,792	63,794		<u>TOT/</u>	AL DEBT SERVICI	E			63,793	63,793	63,793
4,901,224	5,255,091		TOTA	L REQUIREMENT	T.S			4,974,887	4,974,887	4,974,887
	39,800 0 515 25,878 170,632 176,004 176,004 58,541 5,251 63,792	ACTUAL AMENDED BUDGET BUDGET 39,800 40,000 0 1,000 515 1,160 25,878 22,464 170,632 189,316 176,004 184,926 176,004 184,926 58,541 55,511 5,251 8,283 63,792 63,794	ACTUAL AMENDED BUDGET 39,800 40,000 7720-14 0 1,000 7720-20 Video's, DVE 515 1,160 7750 Descript Section 25,878 22,464 7800 170,632 189,316 176,004 184,926 8850 176,004 184,926 58,541 55,511 9410-05 Lease princip 5,251 8,283 9410-10 63,792 63,794	Section : 043 - FI	ACTUAL AMENDED BUDGET Section : 043 - FIELD OPERATIONS Program : 553 - PATROL	Section : 043 - FIELD OPERATIONS	ACTUAL AMENDED BUDGET Section : 043 - FIELD OPERATIONS Program : 553 - PATROL	ACTUAL AMENDED BUDGET	ACTUAL AMENDED BUDGET	ACTUAL BUDGET Section : 043 - FIELD OPERATIONS PROPOSED BUDGET Program : 553 - PATROL

2019 ACTUAL	2020 ACTUAL	2021 AMENDED BUDGET	Department : 11 - POLICE Section : 043 - FIELD OPERATIONS Program : 562 - RESERVES	2022 PROPOSED BUDGET	2022 APPROVED BUDGET	2022 ADOPTED BUDGET
			RESOURCES			
			INTERGOVERNMENTAL			
0	0	0 5031	City of Dallas	0	0	0
0	0	0	TOTAL INTERGOVERNMENTAL	0	0	0
			MISCELLANEOUS			
0	0	0 6331	MVRT Academy Tuition	12,190	12,190	12,190
0	0	0	TOTAL MISCELLANEOUS	12,190	12,190	12,190
0	0	0	TOTAL RESOURCES	12,190	12,190	12,190

				OT - OLIVERAL I O						
2019	2020	2021		Department : 11 - POLI		2022	2022	202		
ACTUAL	ACTUAL	AMENDED BUDGET		Section: 043 - FIELI				PROPOSED BUDGET	APPROVED BUDGET	ADOPTI BUDG
				Program : 562 - RESER	REQUIREMENTS					
					UIREWENTS					
				PERSONNEL SERVICES						
53	695	1,500	7000-15 Extra Help -	Salaries & Wages - Tempora - Police Reserves - 0.02 FTE	ary			1,500	1,500	1,50
3	43	93	7300-05	Fringe Benefits - FICA - Soc	ial Security			91	91	9
1	10	22	7300-06	Fringe Benefits - FICA - Med	licare			22	22	2
0	114	0	7300-15	Fringe Benefits - PERS - OP	SRP - IAP			0	0	
2	28	61	7300-35	Fringe Benefits - Workers' C	compensation In	surance		61	61	6
0	0	1	7300-37	Fringe Benefits - Workers' B	Benefit Fund			1	1	
0	57	97	7300-40	Fringe Benefits - Unemploy	ment			0	0	
225	432	600	7400-05	Fringe Benefits - Volunteers	600	600	60			
883	838	1,100	7400-10	Fringe Benefits - Volunteers	1,100	1,100	1,10			
1,167	2,218	3,474		TOTAL PER	SONNEL SERV	ICES		3,375	3,375	3,37
				MATERIALS AND SERVICE	CES					
450	0	400	7550	Travel & Education				200	200	20
			Descrip	<u>otion</u>	<u>Units</u>	Amt/Unit	<u>Total</u>			
			Reserv	e officer membership dues	5	40	200			
1,084	914	1,000	7630-10	Uniforms - Volunteer				1,000	1,000	1,00
			<u>Descrip</u>		<u>Units</u>	Amt/Unit	<u>Total</u>			
		222		re uniform maintenance	1	1,000	1,000			
0	213	200		Materials & Supplies				200	200	20
0	0	0	7660-31	Materials & Supplies - Mid V	alley Reserve Tr	aining		12,190	12,190	12,19
1,534	1,128	1,600		TOTAL MATE	RIALS AND SE	RVICES		13,590	13,590	13,59
2,701	3,346	5,074		TOTAL	REQUIREMENT	TS.		16,965	16,965	16,96

2019 ACTUAL	2020 ACTUAL	2021 AMENDED	Department : 11 - POLICE Section : 043 - FIELD OPERATIONS	2022 PROPOSED	2022 APPROVED	2022 ADOPTED
		BUDGET	Program: 565 - CANINE	BUDGET	BUDGET	BUDGET
			RESOURCES			
			MISCELLANEOUS			
0	0	3,542 6400	Donations - Police	3,500	3,500	3,500
0	0	3,542	TOTAL MISCELLANEOUS	3,500	3,500	3,500
0	0	3,542	TOTAL RESOURCES	3,500	3,500	3,500

2019 ACTUAL	2020 ACTUAL	2021 AMENDED BUDGET		Department : 11 - POLICE Section : 043 - FIELD OP Program : 565 - CANINE	PERATIONS			2022 PROPOSED BUDGET	2022 APPROVED BUDGET	2022 ADOPTEI BUDGE
				REQUIR	REMENTS					
				MATERIALS AND SERVICES	<u></u>					
1,315	3,315	4,400	7550	Travel & Education				1,900	1,900	1,900
			Descr	<u>ption</u>	<u>Units</u>	Amt/Unit	<u>Total</u>			
			OR Po	lice canine fall conference	1	1,800	1,800			
			Memb	ership dues	1	100	100			
3,563	7,717	9,925	7660	Materials & Supplies				7,125	7,125	7,125
			Descr	<u>ption</u>	<u>Units</u>	Amt/Unit	<u>Total</u>			
			Medic	al, veterinary check ups	1	3,800	3,800			
			Dog fo	od	1	1,200	1,200			
			Trainir	ng aids, leashes, misc equipment	1	1,000	1,000			
			Board	ng	1	1,000	1,000			
			Licenc	es	1	125	125			
0	0	3,542	7680	Materials & Supplies - Donation	s			3,500	3,500	3,500
4,878	11,032	17,867		TOTAL MATERIAL	LS AND SE	RVICES		12,525	12,525	12,525
4,878	11,032	17,867		TOTAL REQUIREMENTS				12,525	12,525	12,525

POLICE DEPARTMENT Investigations & Support Division

<u> Organization Set – Programs</u>	Organization Set #
 Administration 	01-11-046-501
 Building Maintenance 	01-11-046-550
 Parking Enforcement 	01-11-046-559
 Investigations 	01-11-046-568
 Narcotics 	01-11-046-571
 School Resource 	01-11-046-574
 In-Service Training 	01-11-046-577
• Evidence	01-11-046-583
 Professional Standards 	01-11-046-586

,	•			UI - GENERAL FU	MD					
2019 ACTUAL	2020 ACTUAL	2021 AMENDED BUDGET		Department : 11 - POL Section : 046 - INVE Program : 501 - ADMII	STIGATIONS AND	SUPPORT		2022 PROPOSED BUDGET	2022 APPROVED BUDGET	2022 ADOPTE BUDGE
					QUIREMENTS					
				PERSONNEL SERVICES						
189,993	225,548	230,204		Salaries & Wages - Regular	Salaries & Wages - Regular Full Time - 1.00 FTE nt - Administration - 1.00 FTE				260,690	260,690
38,207	34,990	45,220	7000-15						40,000	40,000
3,302	3,748	4,000	7000-20	Salaries & Wages - Overtime				5,980	5,980	5,980
2,820	2,880	2,880	7000-30 Police Capta	Salaries & Wages - Auto Allowance n's \$240 per month automobile allowance.				2,880	2,880	2,880
14,186	16,200	17,503	7300-05	Fringe Benefits - FICA - Soc	cial Security			18,737	18,737	18,737
3,318	3,789	4,093	7300-06	Fringe Benefits - FICA - Me	dicare			4,489	4,489	4,489
63,728	87,216	92,979	7300-15	Fringe Benefits - PERS - OF	PSRP - IAP			102,863	102,863	102,863
0	0	0	7300-16	Fringe Benefits - PERS Em	ployer Incentive F	Program		0	0	0
30,842	37,715	38,982	7300-20	Fringe Benefits - Medical In	surance			39,730	39,730	39,730
3,450	3,450	3,450	7300-22	Fringe Benefits - VEBA Plan	n			3,450	3,450	3,450
185	216	216	7300-25	Fringe Benefits - Life Insura	ance			216	216	216
963	1,118	1,158	7300-30	Fringe Benefits - Long Tern	n Disability			1,146	1,146	1,146
6,906	10,627	11,807	7300-35	Fringe Benefits - Workers'	Compensation Ins	surance		11,469	11,469	11,469
85	74	84	7300-37	Fringe Benefits - Workers' I	Benefit Fund			78	78	78
0	85	0	7300-40	Fringe Benefits - Unemploy	ment			0	0	0
209	0	0	7400-10	Fringe Benefits - Volunteer	s - Workers' Com	pensation Ir	surance	0	0	0
358,192	427,657	452,576		TOTAL PER	RSONNEL SERV	'ICES		491,728	491,728	491,728
				MATERIALS AND SERVI	<u>CES</u>					
2,214	3,269	4,000	7550	Travel & Education				600	600	600
			<u>Descrip</u>	<u>tion</u>	<u>Units</u>	Amt/Unit	<u>Total</u>			
			Membe	•	2	100	200			
17 007	10.270	19 002	Training		1	400	400	16,932	16,932	16,932
17,987	19,279	18,093	Descrip	Telecommunications	Units	Amt/Unit	Total	10,332	10,932	10,332
			-	n - landlines 16	<u>011115</u> 12	696	8,352			
				ones - 15	12	670	8,040			
			•	e facility land line	12	45	540			

2019 ACTUAL	2020 ACTUAL	2021 AMENDED BUDGET		Department : 11 - POLICE Section : 046 - INVESTIGATION Program : 501 - ADMINISTRATION	2022 PROPOSED BUDGET	2022 APPROVED BUDGET	2022 ADOPTED BUDGET			
1,294	1,040	3,000	7630-05	Uniforms - Employee				100	100	100
			<u>Descrip</u>	<u>tion</u>	<u>Units</u>	Amt/Unit	<u>Total</u>			
			Uniform rangers	s for captain, administrative sergeant and park	1	100	100			
1,024	852	700	7660	Materials & Supplies				100	100	100
			Descrip	<u>tion</u>	<u>Units</u>	Amt/Unit	Total			
			Miscella	aneous supplies	1	100	100			
330	5,037	1,000	7720-16	Repairs & Maintenance - Radio & Pag	gers			400	400	400
22,205	29,656	32,050	7750	Professional Services				15,100	15,100	15,100
			Descrip	<u>tion</u>	<u>Units</u>	Amt/Unit	Total			
			Section	125 Admin Fee	1	100	100			
			Comput	ter forensics	1	15,000	15,000			
330	0	0	7800	M & S Equipment				0	0	0
9,863	6,214	10,150	7800-06	M & S Equipment - Weapons				0	0	0
55,247	65,346	68,993		TOTAL MATERIALS A	ND SE	RVICES		33,232	33,232	33,232
413,439	493,004	521,569		TOTAL REQUIREMENTS				524,960	524,960	524,960

01 - GENERAL FUND

2019 ACTUAL	2020 ACTUAL	2021 AMENDED BUDGET			OLICE IVESTIGATIONS AND S JILDING MAINTENANCE	SUPPORT		2022 PROPOSED BUDGET	2022 APPROVED BUDGET	2022 ADOPTEI BUDGE
				R	REQUIREMENTS					
				PERSONNEL SERVICE	<u> </u>					
46,120	48,085	46,735	7000-10 Facilities M	Salaries & Wages - Regu aintenance Technician - PD & Civ				45,187	45,187	45,187
66	0	0	7000-20	Salaries & Wages - Over	time			0	0	C
2,864	2,981	2,898	7300-05	Fringe Benefits - FICA - S	Social Security			2,734	2,734	2,734
670	697	678	7300-06	Fringe Benefits - FICA - I	Medicare			655	655	655
10,287	12,901	12,539	7300-15	Fringe Benefits - PERS -	OPSRP - IAP			13,126	13,126	13,126
0	0	0	7300-16	Fringe Benefits - PERS E	Employer Incentive F	rogram		0	0	0
47	19	22	7300-25	Fringe Benefits - Life Ins	urance			48	48	48
249	253	252	7300-30	Fringe Benefits - Long Te	erm Disability			258	258	258
1,278	1,779	1,729	7300-35	Fringe Benefits - Worker	s' Compensation Ins	surance		1,672	1,672	1,672
20	20	18	7300-37	Fringe Benefits - Worker	s' Benefit Fund			18	18	18
61,602	66,736	64,871		TOTAL P	ERSONNEL SERV	ICES		63,698	63,698	63,698
				MATERIALS AND SER	VICES					
41,348	41,813	45,000	7600	Electric & Natural Gas				45,000	45,000	45,000
2,500	2,600	2,700	7610-05	Insurance - Liability				2,800	2,800	2,800
8,800	9,500	10,600	7610-10	Insurance - Property				10,900	10,900	10,900
33	0	100	7630-05	Uniforms - Employee				100	100	100
31,782	32,100	31,785	7650-10	Janitorial - Services				31,785	31,785	31,785
2,319	3,134	3,000	7650-15	Janitorial - Supplies				3,000	3,000	3,000
56,361	58,236	60,725	7720-10	Repairs & Maintenance -	Building Maintenan	ce		45,125	45,125	45,125
			Mainte Materia	otion cleaning nance contracts als, operation and stock ts and maintenance	<u>Units</u> 1 1 1 1	Amt/Unit 750 39,250 2,050 3,075	Total 750 39,250 2,050 3,075			
143,143	147,383	153,910		TOTAL MA	TERIALS AND SEI	RVICES		138,710	138,710	138,710
				CAPITAL OUTLAY						
0	0	0	8710	Equipment				0	0	0
0	0	0		TOTA	L CAPITAL OUTLA	V		0	0	0

City of McMinnville Budget Document Report

2019 ACTUAL	2020 ACTUAL	2021 AMENDED BUDGET	Department : 11 - POLICE Section : 046 - INVESTIGATIONS AND SUPPORT Program : 550 - BUILDING MAINTENANCE	2022 PROPOSED BUDGET	2022 APPROVED BUDGET	2022 ADOPTED BUDGET
204,745	214,119	218,781	TOTAL REQUIREMENTS	202,408	202,408	202,408

2019 ACTUAL	2020 ACTUAL	2021 AMENDED BUDGET	Department : 11 - POLICE Section : 046 - INVESTIGATIONS AND SUPPORT Program : 559 - PARKING ENFORCEMENT	2022 PROPOSED BUDGET	2022 APPROVED BUDGET	2022 ADOPTED BUDGET
			RESOURCES			
			FINES AND FORFEITURES			
0	0	0 6115	Code Enforcement	0	0	0
0	0	0	TOTAL FINES AND FORFEITURES	0	0	0
0	0	0	TOTAL RESOURCES	0	0	0

,				UI - GENERAL FUND						
2019 ACTUAL	2020 ACTUAL	2021 AMENDED BUDGET		Department : 11 - POLICE Section : 046 - INVESTIGATIO Program : 559 - PARKING ENFOR	_	SUPPORT		2022 PROPOSED BUDGET	2022 APPROVED BUDGET	2022 ADOPTE BUDGE
				REQUIREM						
				PERSONNEL SERVICES						
60,190	62,598	64,662	7000-05 Parking Enfo	Salaries & Wages - Regular Full Tim procement Specialist - 1.00 FTE	е			66,025	66,025	66,025
0	0	233	7000-20	Salaries & Wages - Overtime				262	262	262
3,621	3,741	4,021	7300-05	Fringe Benefits - FICA - Social Secu	rity			4,010	4,010	4,010
847	875	941	7300-06	Fringe Benefits - FICA - Medicare				962	962	962
13,407	16,795	17,456	7300-15	Fringe Benefits - PERS - OPSRP - IA	P			19,285	19,285	19,285
0	0	0	7300-16	Fringe Benefits - PERS Employer Inc	centive F	Program		0	0	0
16,729	17,416	18,344	7300-20	Fringe Benefits - Medical Insurance				18,344	18,344	18,344
450	450	450	7300-22	Fringe Benefits - VEBA Plan				450	450	450
108	108	108	7300-25	Fringe Benefits - Life Insurance				108	108	108
325	324	344	7300-30	Fringe Benefits - Long Term Disabili	ty			352	352	352
1,759	2,509	2,647	7300-35	Fringe Benefits - Workers' Compens	ation In	surance		2,705	2,705	2,705
22	21	23	7300-37	Fringe Benefits - Workers' Benefit F	und			23	23	23
867	710	1,100	7400-10	Fringe Benefits - Volunteers - Worke	rs' Com	pensation In	surance	1,100	1,100	1,100
98,324	105,546	110,329		TOTAL PERSONNE	L SERV	/ICES		113,626	113,626	113,626
				MATERIALS AND SERVICES						
845	374	1,350	7550 Membership	Travel & Education s and training				50	50	50
			<u>Descrip</u>		<u>Units</u> 1	Amt/Unit	<u>Total</u>			
2,099	1,197	2 000	7590	nforcement of Oregon - membership Fuel - Vehicle & Equipment	1	50	50	1,300	1,300	1,300
1,010	269	,	7630-05	Uniforms - Employee				200	200	200
1,010	209	730	1 030-03	omiorina - Employee				200	200	200
829	518	2,000	7660 Tow charge	Materials & Supplies s, postal charges, tow stickers, parking permits				600	600	600
647	190	1,000	7720-14	Repairs & Maintenance - Vehicles				200	200	200
83	3,086	6,950	7750	Professional Services				300	300	300

2019 ACTUAL	2020 ACTUAL	2021 AMENDED BUDGET		Department: 11 - POLICE Section: 046 - INVESTIGATIONS AND SUPPORT Program: 559 - PARKING ENFORCEMENT			2022 PROPOSED BUDGET	2022 APPROVED BUDGET	2022 ADOPTED BUDGET
			<u>Description</u>	<u>Units</u>	Amt/Unit	<u>Total</u>			
			Section 125 Admin Fee	1	100	100			
			Department of motor vehicles (DMV) additional inquiries	1	200	200			
5,513	5,635	14,050	TOTAL MATERIALS	AND SE	RVICES		2,650	2,650	2,650
03,837	111,181	124,379	TOTAL REQU	IIREMENT	S		116,276	116,276	116,276

	one respons			UI - GENERAL FUI	עוי					
2019 ACTUAL	2020 ACTUAL	2021 AMENDED BUDGET		Department : 11 - POLIC Section : 046 - INVEST Program : 568 - INVESTI	TIGATIONS AND	SUPPORT		2022 PROPOSED BUDGET	2022 APPROVED BUDGET	2022 ADOPTE BUDGE
					JIREMENTS					
				PERSONNEL SERVICES						
598,975	560,665	642,957		Salaries & Wages - Regular F eant - Investigations - 1.00 FTE er - Investigations - 6.00 FTE	ull Time			612,689	612,689	612,689
11,162	2,968	10,000	7000-15 Extra Help -	Salaries & Wages - Temporar Investigations - 0.13 FTE	у			8,500	8,500	8,500
86,523	54,547	74,985	7000-20	Salaries & Wages - Overtime				47,015	47,015	47,015
3,150	3,150	3,150	7000-35 Detectives' \$	Salaries & Wages - Clothing A \$450 annual clothing allowance.	Allowance			3,150	3,150	3,150
42,381	37,897	45,327	7300-05	Fringe Benefits - FICA - Socia	al Security			40,688	40,688	40,688
10,060	8,911	10,600	7300-06	Fringe Benefits - FICA - Medic	care			9,734	9,734	9,734
189,781	204,853	245,939	7300-15	Fringe Benefits - PERS - OPS	RP - IAP			232,362	232,362	232,362
0	0	0	7300-16	Fringe Benefits - PERS Emplo	oyer Incentive F	Program		0	0	(
114,272	108,097	128,408	7300-20	Fringe Benefits - Medical Insu	urance			119,458	119,458	119,458
3,000	2,550	3,000	7300-22	Fringe Benefits - VEBA Plan				2,250	2,250	2,250
729	661	756	7300-25	Fringe Benefits - Life Insuran	ce			702	702	702
2,791	2,526	3,070	7300-30	Fringe Benefits - Long Term I	Disability			2,906	2,906	2,906
18,661	22,724	29,699	7300-35	Fringe Benefits - Workers' Co	mpensation In	surance		27,263	27,263	27,263
177	135	165	7300-37	Fringe Benefits - Workers' Be	enefit Fund			153	153	153
347	22	97	7300-40	Fringe Benefits - Unemploym	ent			0	0	0
1,082,008	1,009,706	1,198,153		TOTAL PERS	ONNEL SERV	/ICES		1,106,870	1,106,870	1,106,870
				MATERIALS AND SERVICE	E <u>S</u>					
11,356	4,139	15,200	7550	Travel & Education				6,400	6,400	6,400
			Descrip	<u>tion</u>	<u>Units</u>	Amt/Unit	<u>Total</u>			
				d child abuse summit de conference	7 7	450 450	3,150 3,150			
			Miscella	aneous trainings	1	100	100			
6,595	5,953	4,500	7590	Fuel - Vehicle & Equipment				3,500	3,500	3,500
2,234	915	1,750	7630-05	Uniforms - Employee				700	700	700
2,633	2,878	4,000	7660	Materials & Supplies				500	500	500
			<u>Descrip</u> Camera	<u>tion</u> a, batteries, and other supplies	<u>Units</u> 1	Amt/Unit 500	<u>Total</u> 500			

				• • • • • • • •						
2019 ACTUAL	2020 ACTUAL	2021 AMENDED BUDGET		Department : 11 - POLI Section : 046 - INVE : Program : 568 - INVE S	2022 PROPOSED BUDGET	2022 APPROVED BUDGET	2022 ADOPTE BUDGE			
8,000	1,652	4,000	7720-14	Repairs & Maintenance - Vel	hicles			1,250	1,250	1,250
3,620	2,846	1,080	7750	Professional Services				16,430	16,430	16,430
			<u>Descri</u>	<u>ption</u>	<u>Units</u>	Amt/Unit	<u>Total</u>			
			Section	125 Admin Fee	1	100	100			
			Comca	st internet line	1	480	480			
			The las	t option (TLO)	1	850	850			
			Transc	ription services	1	15,000	15,000			
2,793	1,367	1,700	7800	M & S Equipment				0	0	C
37,231	19,750	32,230		TOTAL MATER	RIALS AND SE	RVICES		28,780	28,780	28,780
				CAPITAL OUTLAY						
0	0	0	8850	Vehicles				0	0	(
0	0	0		TOTAL C	APITAL OUTL	<u>AY</u>		0	0	C
,119,239	1,029,456	1,230,383		TOTAL I	REQUIREMENT	S		1,135,650	1,135,650	1,135,650

20	2022	2022	Department : 11 - POLICE	2021	2020	2019
ADOP.	APPROVED	PROPOSED	Section: 046 - INVESTIGATIONS AND SUPPORT	AMENDED	ACTUAL	ACTUAL
BUD	BUDGET	BUDGET	Program : 571 - NARCOTICS	BUDGET		
			REQUIREMENTS			
			PERSONNEL SERVICES			
	0	0	Salaries & Wages - Regular Full Time	0 7000-05	0	0
	0	0	Salaries & Wages - Overtime	0 7000-20	0	0
	0	0	Salaries & Wages - Clothing Allowance	0 7000-35	0	0
	0	0	Fringe Benefits - FICA - Social Security	0 7300-05	0	0
	0	0	Fringe Benefits - FICA - Medicare	0 7300-06	0	0
	0	0	Fringe Benefits - PERS - OPSRP - IAP	0 7300-15	0	0
	0	0	Fringe Benefits - Medical Insurance	0 7300-20	0	0
	0	0	Fringe Benefits - VEBA Plan	0 7300-22	0	0
	0	0	Fringe Benefits - Life Insurance	0 7300-25	0	0
	0	0	Fringe Benefits - Long Term Disability	0 7300-30	0	0
	0	0	Fringe Benefits - Workers' Compensation Insurance	0 7300-35	-375	0
	0	0	Fringe Benefits - Workers' Benefit Fund	0 7300-37	0	0
	0	0	TOTAL PERSONNEL SERVICES	0	-375	0
			MATERIALS AND SERVICES			
	0	0	Travel & Education	0 7550	0	0
	0	0	Fuel - Vehicle & Equipment	0 7590	0	0
	0	0	Telecommunications	0 7620	57	57
	0	0	Uniforms - Employee	0 7630-05	0	0
	0	0	Materials & Supplies	0 7660	0	0
	0	0	Repairs & Maintenance - Vehicles	0 7720-14	0	0
	0	0	M & S Equipment	0 7800	0	0
	0	0	TOTAL MATERIALS AND SERVICES	0	57	57
	0	0	TOTAL REQUIREMENTS	0	-319	57

			0. 0			
2019 ACTUAL	2020 ACTUAL	2021 AMENDED BUDGET	Department : 11 - POLICE Section : 046 - INVESTIGATIONS AND SUPPORT Program : 574 - SCHOOL RESOURCE	2022 PROPOSED BUDGET	2022 APPROVED BUDGET	2022 ADOPTED BUDGET
			RESOURCES			
			INTERGOVERNMENTAL			
50,711	40,338	56,000	5020-05 McMinnville School Dist #40 - SRO - High School McMinnville School District #40 reimburses the City for 50% of School Resource Office salary and fringe benefits for the nine-month school year.	51,000 r's	51,000	51,000
47,455	40,655	57,000	5020-10 McMinnville School Dist #40 - SRO - Middle School McMinnville School District #40 reimburses the City for 50% of School Resource Office salary and fringe benefits for the nine-month school year.	61,000 r's	61,000	61,000
98,165	80,994	113,000	TOTAL INTERGOVERNMENTAL	112,000	112,000	112,000
98,165	80,994	113,000	TOTAL RESOURCES	112,000	112,000	112,000

				UT - GENERAL FUNL	•					
2019 ACTUAL	2020 ACTUAL	2021 AMENDED		Department : 11 - POLICE Section : 046 - INVESTION	SATIONS AND	SUPPORT		2022 PROPOSED	2022 APPROVED	2022 ADOPTE
		BUDGET		Program : 574 - SCHOOL R				BUDGET	BUDGET	BUDGE
				REQUIF	REMENTS					
				PERSONNEL SERVICES						
152,728	136,885	185,206	7000-05 Police Officer	Salaries & Wages - Regular Full - School Resource Officer - 2.00 FTE	l Time			179,896	179,896	179,896
6,066	5,590	9,489	7000-20	Salaries & Wages - Overtime				6,504	6,504	6,504
9,745	8,744	12,072	7300-05	Fringe Benefits - FICA - Social S	Security			11,287	11,287	11,287
2,279	2,045	2,824	7300-06	Fringe Benefits - FICA - Medica	re			2,703	2,703	2,703
42,952	43,146	61,789	7300-15	Fringe Benefits - PERS - OPSRI	P - IAP			62,277	62,277	62,277
0	0	0	7300-16	Fringe Benefits - PERS Employe	er Incentive P	rogram		0	0	0
30,729	27,454	36,688	7300-20	Fringe Benefits - Medical Insura	ance			36,688	36,688	36,688
963	800	750	7300-22	Fringe Benefits - VEBA Plan				600	600	600
198	162	216	7300-25	Fringe Benefits - Life Insurance	•			216	216	216
726	599	868	7300-30	Fringe Benefits - Long Term Dis	sability			844	844	844
4,492	5,529	7,943	7300-35	Fringe Benefits - Workers' Com	pensation Ins	surance		7,605	7,605	7,605
43	32	46	7300-37	Fringe Benefits - Workers' Bene	efit Fund			46	46	46
250,920	230,986	317,891		TOTAL PERSO	NNEL SERV	ICES		308,666	308,666	308,666
				MATERIALS AND SERVICES	<u>s</u>					
1,408	1,540	5,200	7550	Travel & Education				1,500	1,500	1,500
			Descripti		<u>Units</u>	Amt/Unit	Total			
			_	school resource officer conference	2	400	800			
			Child abo	use summit	2	150 200	300 400			
80	729	900	7660	Materials & Supplies	2	200	400	100	100	100
853	0		7800	M & S Equipment				0	0	C
2,341	2,268	6,100		TOTAL MATERIALS AND SERVICES				1,600	1,600	1,600
253,262	233,254	323,991		TOTAL REQUIREMENTS				310,266	310,266	310,266

2019 ACTUAL	2020 ACTUAL	2021 AMENDED BUDGET	Department : 11 - POLICE Section : 046 - INVESTIGATIONS AND SUPPORT Program : 577 - IN-SERVICE	2022 PROPOSED BUDGET	2022 APPROVED BUDGET	2022 ADOPTED BUDGET
			RESOURCES			
			CHARGES FOR SERVICES			
8,400	6,150	12,500	5380-02 Facility Rentals - Training Facility Revenue received from neighboring agencies for use of the Firearms Facility.	12,000	12,000	12,000
8,400	6,150	12,500	TOTAL CHARGES FOR SERVICES	12,000	12,000	12,000
8,400	6,150	12,500	TOTAL RESOURCES	12,000	12,000	12,000

				01 - GENERAL FUND						
2019 ACTUAL	2020 ACTUAL	2021 AMENDED BUDGET		Department : 11 - POLICE Section : 046 - INVESTIGATION Program : 577 - IN-SERVICE	NS AND	SUPPORT		2022 PROPOSED BUDGET	2022 APPROVED BUDGET	2022 ADOPTE BUDGE
				REQUIREME	NTS					
				MATERIALS AND SERVICES						
1,074	260	2,550	7550-05	Travel & Education - Defensive Taction	cs			550	550	550
			Descrip	tion	<u>Units</u>	Amt/Unit	Total			
			·	ve tactics instructor training course	1	550	550			
690	974	1,500	7550-10	Travel & Education - Driving Training				0	0	C
979	1,790	3,000	7550-20	Travel & Education - Firearms Trainin				500	500	500
			Descrip	tion	<u>Units</u>	Amt/Unit	<u>Total</u>			
				s instructor development course	1	500	500			
20,329	15,532	30,502		Materials & Supplies				15,000	15,000	15,000
			Descrip	tion_	<u>Units</u>	Amt/Unit	<u>Total</u>			
			Firearm	s ammunition - 223 training rounds	1	1,870	1,870			
			Firearm	s ammunition - 9mm training rounds	1	7,000	7,000			
			Firearm	s ammunition - 12 gauge training rounds	1	410	410			
			Firearm	s ammunition - instructor/demo training rounds	1	2,370	2,370			
			Firearm	s - targets	1	1,200	1,200			
			Firearm	s - cleaning equipment	1	300	300			
			Firearm	s - repairs, weapons, batteries and equipment	1	300	300			
			Firearm	s - eye and ear protection	1	300	300			
			Firearm	s - miscellaneous armorer's equipment	1	500	500			
				hal - 40mm ammunition	1	300	300			
			Trauma	First Aid - XSTAT training system	1	450	450			
5,291	1,152	15,000	7720-18	Repairs & Maintenance - Training Fac	cility			1,100	1,100	1,10
			<u>Descrip</u>	<u>tion</u>	<u>Units</u>	Amt/Unit	<u>Total</u>			
			Range	construction	1	600	600			
			Chem c	an rental	1	500	500			
5,888	7,162	5,800	7800	M & S Equipment				0	0	(
34,251	26,870	58,352		TOTAL MATERIALS A	ND SE	RVICES		17,150	17,150	17,150
34,251	26,870	58,352		TOTAL REQUIRE	EMENT	-c		17,150	17,150	17,150

				UI - GENERAL FUND						
2019 ACTUAL	2020 ACTUAL	2021 AMENDED BUDGET		Department : 11 - POLICE Section : 046 - INVESTIGA	ATIONS AND	SUPPORT		2022 PROPOSED BUDGET	2022 APPROVED BUDGET	2022 ADOPTE BUDGE
				Program : 583 - EVIDENCE REQUIRE	EMENTS					
=0.0=0	00.474	00.000		PERSONNEL SERVICES				05.044	05.044	05.044
59,656	62,174	63,968	7000-05 Police Evide	Salaries & Wages - Regular Full 1 ence and Property Technician - 1.00 FTE	Ime			65,641	65,641	65,641
5,456	13,027	17,803	7000-10	Salaries & Wages - Regular Part alist I - 0.48 FTE	Time			17,679	17,679	17,679
2,035	1,790	1,768	7000-20	Salaries & Wages - Overtime				1,310	1,310	1,310
4,109	4,717	5,188	7300-05	Fringe Benefits - FICA - Social Se	ecurity			5,122	5,122	5,122
961	1,103	1,214	7300-06	Fringe Benefits - FICA - Medicare	•			1,227	1,227	1,227
13,741	19,851	22,676	7300-15	Fringe Benefits - PERS - OPSRP	- IAP			24,660	24,660	24,660
0	0	0	7300-16	Fringe Benefits - PERS Employer	Incentive F	Program		0	0	0
16,729	17,416	18,344	7300-20	Fringe Benefits - Medical Insuran	ice			18,344	18,344	18,344
450	450	450	7300-22	Fringe Benefits - VEBA Plan				450	450	450
108	108	108	7300-25	Fringe Benefits - Life Insurance				108	108	108
326	324	344	7300-30	Fringe Benefits - Long Term Disa	bility			352	352	352
41	48	161	7300-35	Fringe Benefits - Workers' Comp	ensation Ins	surance		146	146	146
28	29	34	7300-37	Fringe Benefits - Workers' Benefi	it Fund			34	34	34
103,639	121,036	132,058		TOTAL PERSON	NEL SERV	ICES		135,073	135,073	135,073
				MATERIALS AND SERVICES						
113	65	900	7550	Travel & Education				100	100	100
			<u>Descrip</u>	tion police officers association membership	<u>Units</u> 2	Amt/Unit 50	<u>Total</u> 100			
495	293	400	7590	Fuel - Vehicle & Equipment	2	30	100	200	200	200
1,330	1,080		7630-05	Uniforms - Employee				200	200	200
4,530	7,270		7660	Materials & Supplies				5,000	5,000	5,000
1,000	7,270	0,. 00	Descrip		<u>Units</u>	Amt/Unit	<u>Total</u>	0,000	3,333	0,000
			Tow ch	arges, postage labels, packaging a supplies and equipment	1 1	4,500 500	4,500 500			
0	0	350	7720-14	Repairs & Maintenance - Vehicles	S			200	200	200

2019 ACTUAL	2020 ACTUAL	2021 AMENDED BUDGET		Department : 11 - POLICE Section : 046 - INVESTIGATIO Program : 583 - EVIDENCE	NS AND	SUPPORT		2022 PROPOSED BUDGET	2022 APPROVED BUDGET	2022 ADOPTE BUDGE
0	0	250	7790 Evidence	Maintenance & Rental Contracts estorage building alarm contract				750	750	750
			Desc	<u>cription</u>	<u>Units</u>	Amt/Unit	<u>Total</u>			
			Addit stora	tional alarm and rekeying of fenced area at bike age	1	750	750			
0	0	1,200	7800	M & S Equipment				0	0	(
6,468	8,707	9,800		TOTAL MATERIALS A	ND SE	RVICES		6,450	6,450	6,450
110,107	129,744	141,858		TOTAL REQUIR	REMENT	S		141,523	141,523	141,523

2019 ACTUAL	2020 ACTUAL	2021 AMENDED BUDGET		Department : 11 - POLICE Section : 046 - INVESTIGATIONS AND SUPPORT Program : 586 - PROFESSIONAL STANDARDS	2022 PROPOSED BUDGET	2022 APPROVED BUDGET	2022 ADOPTED BUDGET
				REQUIREMENTS			
				MATERIALS AND SERVICES			
1,550	1,705	2,000	7550	Travel & Education	1,705	1,705	1,705
0	0	200	7660	Materials & Supplies	200	200	200
1,550	1,705	2,200		TOTAL MATERIALS AND SERVICES	1,905	1,905	1,905
1,550	1,705	2,200		TOTAL REQUIREMENTS	1,905	1,905	1,905

MUNICIPAL COURT

<u>Organization Set – Sections</u>

- Court
- Parking Tickets

Organization Set #

01-13-060

01-13-063

Budget Highlights

The operations of the McMinnville Municipal Court support the City's mission to deliver high quality service for a prosperous, safe and livable community. The Municipal Court has risen to the challenge of the last year by designing and implementing a remote court that is seeing people and adjudicating traffic and misdemeanor cases on the same calendar it always has. With the vital support and collaboration of the information services department, the Municipal Court continues to serve the community and has conducted court remotely for the entirety of the current fiscal year.

The FY2021-22 budget reflects changes in staffing due to a realignment of staff duties across the municipal court and general administration services. Late FY21 and early FY22 furloughs will result in the cancelation of some upcoming court dates. Despite the significant staffing transitions of the last year, a comprehensive process of reviewing the Court's core services and development of a diversity, equity and inclusion plan have been additional highlights for the year that is closing in June.

One area of on-going study and concern is that of fines and fees and the equity of their application and overall structure. We also recognize that revenue from fines is declining; in FY21 much of that decrease could be attributed to the impact of a two-month closure of the municipal court during the early days of the pandemic but. A change in Oregon law ended the practice of suspending driver's licenses when court fines and fees are in arrears. While this is an important measure intended to improve equity for people with fewer economic resources who come before the court system, it will have an impact on reducing fees that the municipal court has historically budgeted as revenue to the City. The ultimate level of predictable fine revenue remains uncertain.

Core Services and Statistical Details

We strive to embrace the City's values in all that we do as responsible stewards of public assets and resources. We take pride in being compassionate and welcoming to all that interact with the court, as we proactively work to reduce barriers to access and participation in the court's programs and services many of which are compliance based rather than punitive.

Court takes place on Wednesdays, with court staff available remotely Monday through Friday.

Mac-Town 2032 Strategic Plan and the Municipal Court

The work of the court also supports many of the City's strategic priorities, as we endeavor to not only to contribute the community's overall feeling of safety in McMinnville, but also support the public's overall confidence in the City's government.



City Government Capacity

During FY21 the Court implemented significant defendant communications and dispositioning changes due to new business processes required with a remote court. These efforts align with the court's focus on eventually becoming a paperless court to work more efficiently.

We are in the implementation phase of providing an online payments option for the convenience of court participants we hope to have available before the end of FY2020-21.

The internal improvements continued over the course of this year have served the court well as it quickly adjusted to a largely remote-work staffing model. All staff have laptops with secure connections to vital software so we may continue to respond to public inquiries via phone, email and web-forms during normal business hours.



Community Safety & Resiliency

The work of the court provides a level of enforcement and accountability for lower level criminal offenses and violations that can have a very direct and negative impact on the quality of life in our community. We strive to not only hold people accountable for anti-social behaviors, but to also provide alternative treatment opportunities to help participants get back on the right track.

In response to the COVID-19 pandemic, the Municipal Court has followed the lead of the Oregon Supreme Court in the measures taken to protect the health and safety of the community and staff. On March 16, 2020, Judge Kaufman Noble issued the first Temporary Emergency Order, postponing all appearances for 60 days and then moved to updated emergency orders describing remote court and related processes that have been extended throughout the FY2020-21 year.

Sensitive to the financial pressures the pandemic, the Emergency Orders continue to include provisions designed to offer financial relief with more flexibility for payment plans and other measures.



Engagement & Inclusion

The Court is working proactively with local agencies to assist some of the community's most vulnerable offenders. Currently Champion Team, a local peer support nonprofit, has been attending Court to help people connect to benefits and services they are eligible for to address their specific needs. We also work with a representative of the local Veterans Administration to assist defendants who are veterans.

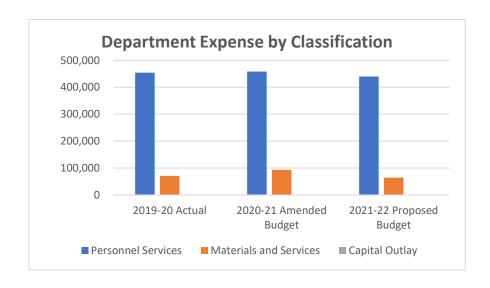
In the current year, the Municipal Court added a bi-lingual staffer to its team. Adding the Spanish language skill set greatly improves our ability to serve the almost 25% of the City's residents who identify as Latino or Hispanic according to US Census estimates for 2018.

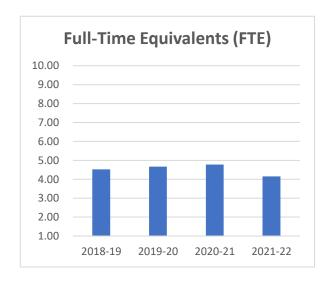
In the FY2021-22 year, the court will utilize its diversity, equity and inclusion plan to keep advancing its commitment to reducing barriers to inclusion and any negative impacts for equity in outcomes for all the people who appear before the municipal court.



	2019-20 Actual	2020-21 Amended Budget	2021-22 Proposed Budget	Budget Variance
Revenue				
Fines and Forfeitures	469,123	521,900	407,800	(114,100)
Miscellaneous	618	600	600	0
Revenue Total	469,741	522,500	408,400	(114,100)
Expenses				
Personnel Services	454,325	458,513	440,174	(18,339)
Materials and Services	70,870	93,372	64,366	(29,006)
Capital Outlay	850	0	1,272	1,272
Expenses Total	526,046	551,885	505,812	(46,073)
Unrestricted Resources Required	(56,304)	(29,385)	(97,412)	(68,027)

	Adopted	Adopted	Adopted	Proposed
	2018-19	2019-20	2020-21	2021-22
Full-Time Equivalents (FTE)	4.52	4.67	4.78	4.15





Core Services

High Priority Services

- Access to justice: hold court (in person or virtually); provide interpretation in court, information, educational resources on the
 justice system, forms in English and Spanish; partner with community organizations to facilitate access to virtual court; offer
 multiple payment options
- Protect and uphold constitutional rights to free speech, due process, rights of accused and equal protection: provide jury and bench trials; notice hearings; appoint attorneys; provide misdemeanor and traffic arraignments; hold hearings on restitution, release, sentencing, etc.; offer alternative sentencing options and "Fixit Ticket" program; offer payment plans and waivers of contract charges; set court dates in coordination with defendants; create fine guidelines applied to offense class based on permissible reductions to presumptive fines as allowed by State Statute
- Maintain separation of powers: ensure Oregon uniform citations and complaints are properly completed and filed in a timely manner with the Court
- Enforce the laws: enforce all misdemeanors, violations, and code violations that the Municipal Court has jurisdiction over (total violations in 2020: 1,815); enforce local ordinances; protect victim's rights through notifications and restitution requests
- Rehabilitation: establish partnerships in the community to provide services and support to defendants and victims
- Assure public access to court staff and assist with accessing forms/court sessions via traditional or remote methods

Medium High Priority Services

- Deliver State of Oregon Violations Bureau (ORS 153.800) services under the direction of the Court to process less serious traffic offenses and some non-traffic matters without the formality of a court appearance
- Provide and monitor probation and deferred sentences; coordinate probable cause affidavits; civil process enforcement
- Supervise bankruptcies, appeals, expunctions, jail bond procedures as applies in municipal court environments
- Act as custodian of all court related records; maintain accurate and timely case management of files, warrants, restitution disbursements, court appointed attorney payments; assure LEDS-CJIS compliance
- Assure best practices with cash handling, monthly balancing; remit proper state and county funds due in a timely manner
- Provide continuing education opportunities for staff

Medium Priority Services

- Protect and uphold constitutional rights: review police citations, cases, warrants, reports; draft complaints; provide discovery
- Maintain separation of powers: after review, make charging decisions; provide deferred sentences and a process to set aside convictions
- Rehabilitation: issue pre-collections letters when payment contracts become delinquent

Medium Low Priority Services

- Administer local parking ticket program including access to Court hearings and appeals
- Administer collections program according to best practices and equity considerations
- Support city-wide needs by accepting legal documents and deliveries, directing visitors, offering general notary services

- First entry in McMinnville
 Municipal Court docket—a
 disorderly conduct charge
 against Henry Johnson for
 "assaulting" the neighbors'
 children by "throwing things at
 them" --- fine of \$9.75.
- First drunk and disorderly charge, filed against Bud Turner --- fine of \$9.75.
- **184**7 First speeding charge. The defendant, James Badley, was arrested and jailed until sober, at which time he admitted he had been drunk, but pled innocent to the charge of riding faster than the law allowed by his own will. His horse had. indeed, exceeded four miles an hour, Mr. Badley said, but he also successfully argued that he had tried (but failed) to control the beast. He was picked up again within two weeks on charges of drunk and disorderly, but the horse didn't make another appearance.
- 1848 First trial. Defendants John Harvey and Martin Highley charged with selling spirituous, vinous, and malt liquors without a license.

- 1876 Being drunk and disorderly in the street or in any house within the town limits resulted in a fine of not less than \$3.00 and not more than \$20.00.
- Possession of or smoking a cigarette by a minor under 14 was punishable by a fine of \$5.00.
- 1971 First Municipal Court judge appointed. Before then, the City Recorder was responsible for justice.
- 1991 Personal computers first used for Municipal Court docket and citation tracking.
- 2004 Municipal Court transitions to windowsbased Caselle Software.
- 2006 Parking ticket processing transitions from an Excel spreadsheet to Caselle Software.

- **2009** Court sessions held in new Civic Hall.
- **2014** Honorable Cynthia Kaufman Noble appointed as Judge.
- **2017** Municipal Court Software upgraded.
- Municipal Court reorganization, moving from Legal Department to Finance Department and staffing roles re-defined to meet programmatic needs of the court including adding Spanish speaking capacity to the staff.
- 2020 Established a remote court in May 2020, one of the first municipal courts to re-open during the first months of the Covid-19 pandemic, utilizing technology to conduct all appearances via computers and smart phones.

2019 ACTUAL	2020 ACTUAL	2021 AMENDED BUDGET	Department : 13 - MUNICIPAL COURT Section : 060 - COURT Program : N/A	2022 PROPOSED BUDGET	2022 APPROVED BUDGET	2022 ADOPTEI BUDGE
			RESOURCES			
			FINES AND FORFEITURES			
578,997	454,888	502,500	Fines & Bail Forfeitures The City of McMinnville's share of the Municipal Court fine and bail collections from Polic Department issuance of citations into Municipal Court or Circuit Court.	400,000 e	400,000	400,000
622	409	400	Prior to 2012, individuals cited were assessed \$10 which was passed through to the Yam County Peer Court Program. The Court will continue to collect assessments on citations used prior to 2012.		300	300
2,356	1,748	1,000	Court Appointed Attorney Fees Municipal Court defendants charged with misdemeanors must be provided an attorney at expense if the defendants allege they can not afford to hire counsel. Whenever possible defendants are required to reimburse the City for court-appointed attorney costs.		1,500	1,500
581,975	457,046	503,900	TOTAL FINES AND FORFEITURES	401,800	401,800	401,800
			MISCELLANEOUS			
435	618	600	600-93 Other Income - Municipal Court	600	600	600
435	618	600	TOTAL MISCELLANEOUS	600	600	600
582,410	457,664	504,500	TOTAL RESOURCES	402,400	402,400	402,400

01 - GENERAL FUND

9				UI - GENERAL FUND			
2019 ACTUAL	2020 ACTUAL	2021 AMENDED BUDGET		Department : 13 - MUNICIPAL COURT Section : 060 - COURT	2022 PROPOSED BUDGET	2022 APPROVED BUDGET	202 ADOPTE BUDGE
				Program : N/A	200021		
				REQUIREMENTS			
				PERSONNEL SERVICES			
-592	1,176	0	7000	Salaries & Wages	0	0	(
231,637	220,251	217,355	Court Admir Senior Cour	Salaries & Wages - Regular Full Time ector - 0.15 FTE nistrator - 1.00 FTE t Clerk - 0.75 FTE I - 1.00 FTE	163,561	163,561	163,56
41,138	61,223	75,229		Salaries & Wages - Regular Part Time 0 FTE 1 - 0.60 FTE ourt - Interpreter - 0.10 FTE	84,956	84,956	84,95
8,341	9,722	11,350	7000-15	Salaries & Wages - Temporary	0	0	
427	6,403	2,000	7000-20	Salaries & Wages - Overtime	0	0	
500	0	0	7000-37	Salaries & Wages - Medical Opt Out Incentive	0	0	
130	-220	0	7300	Fringe Benefits	0	0	
16,816	17,693	18,266	7300-05	Fringe Benefits - FICA - Social Security	15,036	15,036	15,03
3,933	4,148	4,272	7300-06	Fringe Benefits - FICA - Medicare	3,603	3,603	3,60
60,326	59,504	58,194	7300-15	Fringe Benefits - PERS - OPSRP - IAP	76,255	76,255	76,25
0	0	0	7300-16	Fringe Benefits - PERS Employer Incentive Program	0	0	
51,066	49,871	46,002	7300-20	Fringe Benefits - Medical Insurance	61,138	61,138	61,13
8,600	7,917	6,700	7300-22	Fringe Benefits - VEBA Plan	8,363	8,363	8,36
412	374	422	7300-25	Fringe Benefits - Life Insurance	422	422	42
1,236	1,110	1,186	7300-30	Fringe Benefits - Long Term Disability	1,092	1,092	1,09
239	363	403	7300-35	Fringe Benefits - Workers' Compensation Insurance	337	337	33
97	88	104	7300-37	Fringe Benefits - Workers' Benefit Fund	89	89	8
0	454	2,900	7300-40	Fringe Benefits - Unemployment	0	0	
424,306	440,075	444,383		TOTAL PERSONNEL SERVICES	414,852	414,852	414,85
				MATERIALS AND SERVICES			
10,753	9,404	11,000		Credit Card Fees fees for Municipal Court collections.	0	0	
0	598	0	7510	Service Fees	1,620	1,620	1,62
1,429	-27	1,600	7520	Public Notices & Printing	1,000	1,000	1,00

City of McMinnville Budget Document Report

01 - GENERAL FUND

	<u> </u>			UI - GENERAL FUNL						
2019	2020	2021		Department : 13 - MUNICIP	AL COURT			2022	2022	2022
ACTUAL	ACTUAL	AMENDED BUDGET		Section : 060 - COURT				PROPOSED BUDGET	APPROVED BUDGET	ADOPTE BUDGE
740	455		75.40	Program : N/A						
740	455	600	7540 Costs share	Employee Events d city-wide for employee training, materials	s. and events.			700	700	700
1,512	2,362	7,500	7550	Travel & Education	•			2,500	2,500	2,500
				I memberships, dues, subscriptions, refere the City Judge, City Prosecutor, and Mun sts.						
3,200	3,300	3,600	7610-05	Insurance - Liability				4,300	4,300	4,300
5,534	6,217	6,500	7620	Telecommunications				5,500	5,500	5,500
1,657	1,821	2,000	7630 4 FTE, an ir	Uniforms crease from 3.5				0	0	0
7,250	7,145	8,500	7660-05	Materials & Supplies - Office Su	pplies			3,000	3,000	3,000
3,118	3,690	4,200	7660-15	Materials & Supplies - Postage				4,500	4,500	4,500
1,206	1,225	900	7750	Professional Services				1,220	1,220	1,220
			Descrip	<u>tion</u>	<u>Units</u>	Amt/Unit	Total			
			Audit F	ee Allocation	1	900	900			
				125 Admin Fee	1	120	120			
			-	le Professional Services	1	200	200			
450	1,350	1,500	7750-12 Back-up Jud	Professional Services - Contrac dge if necessary to cover Judge's absence	•			1,500	1,500	1,500
9,485	11,150	12,000	7750-15 Attorney coolegal couns	Professional Services - Court Apsts for legal defense of Municipal Court detel. Reimbursement of costs assessed agasount 6150, Court Appointed Attorney Fees	ppointed Atto endants unable inst defendants	e to afford their		13,000	13,000	13,000
7,988	0	0	7750-18	Professional Services - Contrac secutor if necessary to cover City Prosecu	t Prosecutor	and legal conf	licte	0	0	C
60	61	100	7750-21	Professional Services - Security		and legal com	iicis.	100	100	100
			Security cor	stract to provide panic button monitoring.						
622	409	500		Professional Services - Peer Co assessments collected by Municipal Court r Court Program.			mhill	300	300	300
774	2,618	1,500		M & S Equipment				1,500	1,500	1,500
7,555	7,504	11,172		M & S Computer Charges aterials & supplies costs shared city-wide				11,526	11,526	11,526
10,336	11,079	18,600	7840-25	M & S Computer Charges - Mun	icipal Court			11,500	11,500	11,500
			<u>Descrip</u>	<u>tion</u>	<u>Units</u>	Amt/Unit	<u>Total</u>			
				ing maintenance-33% shared with Police	1	4,300	4,300			
				maintenance	1	5,500	5,500			
				ing import	1	500	500			
200	400	4 500		65 licensing	5	240	1,200	500	500	EO
368	409 Budget Docume		8050	Trial Expense				500	500 6/23/2	500

197

2019 ACTUAL	2020 ACTUAL	2021 AMENDED BUDGET	Department : 13 - MUNICIPAL COURT Section : 060 - COURT Program : N/A Juror, witness, and special interpreter fees for Municipal Court jury and non-jury trials.	2022 PROPOSED BUDGET	2022 APPROVED BUDGET	2022 ADOPTEI BUDGE
74,038	70,769	93,272	TOTAL MATERIALS AND SERVICES	64,266	64,266	64,266
			CAPITAL OUTLAY			
0	850		8750 Capital Outlay Computer Charges I.S. Fund capital outlay costs shared city-wide	1,272	1,272	1,272
0	850	0	TOTAL CAPITAL OUTLAY	1,272	1,272	1,272
198,344	511,694	537,655	TOTAL REQUIREMENTS	480,390	480,390	480,390

			-				
2019 ACTUAL	2020 ACTUAL	2021 AMENDED BUDGET		Department : 13 - MUNICIPAL COURT Section : 063 - PARKING TICKETS Program : N/A	2022 PROPOSED BUDGET	2022 APPROVED BUDGET	2022 ADOPTED BUDGET
				RESOURCES			
			<u>F</u>	INES AND FORFEITURES			
17,405	12,077	18,000		arking Tickets g Patrol and Police Officer parking citations revenue.	6,000	6,000	6,000
17,405	12,077	18,000		TOTAL FINES AND FORFEITURES	6,000	6,000	6,000
17,405	12,077	18,000		TOTAL RESOURCES	6,000	6,000	6,000

2019 ACTUAL	2020 ACTUAL	2021 AMENDED BUDGET		Department : 13 - MUNICIPAL COURT Section : 063 - PARKING TICKETS Program : N/A	2022 PROPOSED BUDGET	2022 APPROVED BUDGET	2022 ADOPTEI BUDGE
				REQUIREMENTS			
				PERSONNEL SERVICES			
9,529	8,369	14,456	7000-05 Senior Cour	Salaries & Wages - Regular Full Time t Clerk - 0.25 FTE	13,987	13,987	13,987
0	0	0	7000-10	Salaries & Wages - Regular Part Time	0	0	0
0	212	0	7000-20	Salaries & Wages - Overtime	0	0	0
508	502	896	7300-05	Fringe Benefits - FICA - Social Security	846	846	846
119	117	210	7300-06	Fringe Benefits - FICA - Medicare	203	203	203
2,123	2,250	3,878	7300-15	Fringe Benefits - PERS - OPSRP - IAP	4,063	4,063	4,063
0	0	0	7300-16	Fringe Benefits - PERS Employer Incentive Program	0	0	0
1,313	2,723	5,160	7300-20	Fringe Benefits - Medical Insurance	5,346	5,346	5,346
200	0	750	7300-22	Fringe Benefits - VEBA Plan	750	750	750
22	16	26	7300-25	Fringe Benefits - Life Insurance	26	26	26
53	45	78	7300-30	Fringe Benefits - Long Term Disability	76	76	76
7	11	20	7300-35	Fringe Benefits - Workers' Compensation Insurance	19	19	19
5	3	6	7300-37	Fringe Benefits - Workers' Benefit Fund	6	6	6
13,878	14,250	25,480		TOTAL PERSONNEL SERVICES	25,322	25,322	25,322
				MATERIALS AND SERVICES			
0	101	100	7510	Service Fees	100	100	100
0	101	100		TOTAL MATERIALS AND SERVICES	100	100	100
13,878	14,351	25,580		TOTAL REQUIREMENTS	25,422	25,422	25,422



<u>Organization Set – Sections</u>

- Fire Administration & Operations
- Fire Prevention & Life Safety
- Ambulance

Organization Set #

01-15-070

01-15-073

01-15-079

Ambulance has been moved into the General Fund - Fire Department, as outlined above.

2019 Actual, 2021 Amended Budget and 2022 Proposed Budget are in the General Fund – Fire Department.

2019 Actual amounts continue to be in the Ambulance Fund (79).

Budget Highlights



CITY GOVERNMENT CAPACITY

Strengthen the City's ability to prioritize & deliver municipal services with discipline and focus.

Develop and Foster local and regional partnerships continues to be the theme with regards to the Fire Department.

- This year we are continuing to work toward a balanced budget. We will be administering furlough days for our administrative staff and senior Chief Officers. The Fire Department offices will be closed on Fridays due to the furloughs.
- Last year an independent study identified that consolidating Fire Departments was feasible and recommended. This year we will be completing a Standards of Cover and Financial Analysis. This study will determine the ability for these fire organizations to provide specific levels of service at a cost point that will be favorable for voters' approval. The City Council will be tasked with determining if consolidation is best for the City residents or if other options for funding the long term sustainability of the Fire Department is better. The goal of this plan is to provide a service that is able to reach our critical staffing and response goals on critical incidents and be sustainable into the future.
- This budget includes funds for community survey and feedback sessions for the consolidation implementation plan. This will move the planning for membership in a larger fire district forward if that is the option selected by the elected officials.
- This year we are moving into the third year of an (IGA) intergovernmental agreement with Amity Fire District that will allows the two departments to fund a new Training Officer while the City provides for Administration and Training for the Amity Fire District. This IGA directly applies to the objective of developing and fostering local and regional partnerships. We also have entered into an agreement for Fire Prevention and Investigations with Dundee.

- We will continue to look for opportunities to expand service agreements with our partners in an effort to improve revenues and better prepare for an eventual consolidation.
- We will continue to have some increased costs due to COVID-19 responses. We are working to ensure responders are protected during responses while maintaining high levels of service. Some of the costs are for station decontamination, additional PPE purchases and disinfecting equipment. Initial response to COVID 19 increase call volume/reduced unit availability was the addition of a 24 hour ambulance through overtime.



COMMUNITY SAFETY & RESILIENCY

Proactively plan for & responsively maintain a safe & resilient community.

Develop resiliency targets for critical infrastructure.

- The department completed a seismic survey to determine the risk to the Fire Department and a cost associated with an upgrade to address the deficiencies. The analysis indicated that it would take \$4.7 million dollars to bring the department up to code. It also identified that the brick façade and the bell tower would more than likely collapse in addition to structural damage making the facility unusable. This seismic cost combined with the facilities assessment figure of \$3.2 million over 30 years combine to create an almost \$8 million project for the fire station just to keep the existing facility at status quo. Given the need for additional substations we will need to work on a station needs assessment for the Fire Department as part of a larger facility discussion. This wirk will be conducted in conjunction with the Standards of Cover for the Consolidation.
- Lead and plan for emergency preparedness
- We will be evaluating next steps in our continuing efforts to improve our emergency preparedness.

- Build a community culture of safety
- The Fire Department is expanding its Operational Permit Program in an effort to raise awareness of hazardous operations and those that have high life safety concerns.
- High turnover continues to be a challenge for our organization. We continue to work on Health and Wellness, retention, and stress related work issues at the Department.

Core Services

Fire Operations

- Respond to Fire and Emergency Medical Services (EMS) related emergencies within the City of McMinnville and the surrounding Rural Fire District
- Provide training opportunities to all personnel within the Operations Division
- Provide response to hazardous materials incidents throughout the Rural Fire District
- Provide incident management functions within the City of McMinnville Emergency Operations Plan



Emergency Medical Services

- Provide Advanced Life Support Care to City's 450 square mile Ambulance Service Area.
- Provide Advanced & Basic Life Support training to all department Emergency Medical Services personnel.
- Provide training to City partner rescue companies within Ambulance Service Area.
- Ensure that the City meets the requirements of the Yamhill County Ambulance Service Area plan.
- Provide for a Quality Assurance Program to continue to improve the ambulance delivery system.
- Continue and improve partnerships with physician advisor and Willamette Valley Medical Center.

Fire & Life Safety

- Ensure the safety of the community through active fire and life safety code enforcement
- Improve permitting process in order to facilitate safer assembly and hazardous operations within our community.
- Maintain or improve partnerships within local and State organizations
- o Review plans for new building construction
- Complete 90% of scheduled on-site fire inspections of high and moderate risk properties
- Investigate fires for cause and origin
- Investigate fires involving juvenile fire setters
- Provide for delivery of public fire education courses

ACTUAL INCIDENTS (List last 5 years)	(2017)	(2018)	(2019)	(2020)
Fires (NFIRS 100 codes)	126	119	122	209
Property value exposed to fire	17,774,581	18,044,398	7,739,504	3,290,000
Property value lost to fire	1,154,825	259,550	1,490,146	1,517,300
Rupture or Explosions (NFIRS 200 codes)	3	4	1	0
EMS & Rescues (NFIRS 300 codes)	6661	6372	6102	6166
Hazardous Conditions (NFIRS 400 codes)	80	59	78	92
Service Calls (NFIRS 500 codes)	202	256	251	287
Good Intent (NFIRS 600 codes)	721	722	720	814
False Alarm/Calls (NFIRS 700 codes)	241	194	282	232
Severe Weather (NFIRS 800 codes)	0	0	0	0
Special Incidents (NFIRS 900 codes)	1	6	1	1
Other	3	6	56	14
Annual Totals:	8038	7739	7614	7745
Ambulance Transports	5234	4902	4792	4458

Future Challenges and Opportunities

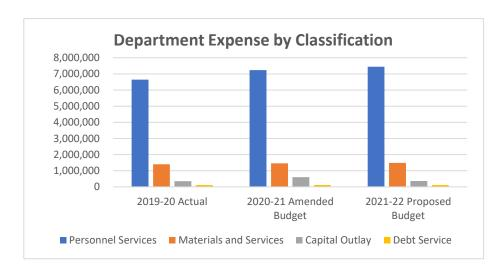
- Develop funding strategies to meet service demands.
- The City Council has adopted response time standards for the Fire Department. The next step would be to start planning for future fire sub-stations to meet these response standards.
- Establish partnerships with external agencies that will improve efficiencies and take advantage of redundant services.
- o Improve ability to provide quality training for emergency personnel
- Identify future staffing needs to accommodate the increasing response volume

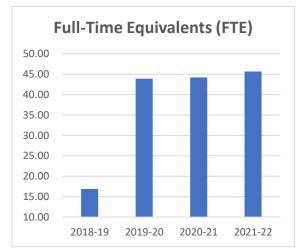
Department Cost Summary

		2020-21 Amended	2021-22 Proposed	
	2019-20 Actual	Budget	Budget	Budget Variance
Revenue				
Charges for Services	2,368,438	3,632,000	3,488,000	(144,000)
Fines and Forfeitures	100	10,000	1,200	(8,800)
Intergovernmental	1,170,566	832,492	1,405,269	572,777
Licenses and Permits	25,992	18,000	2,500	(15,500)
Miscellaneous	185,943	158,402	127,550	(30,852)
Revenue Total	3,751,039	4,650,894	5,024,519	373,625
Expenses				
Personnel Services	6,642,712	7,231,780	7,441,307	209,527
Materials and Services	1,397,155	1,459,057	1,483,135	24,078
Capital Outlay	350,285	595,475	360,605	(234,870)
Debt Service	115,291	115,291	115,291	0
Expenses Total	8,505,443	9,401,603	9,400,338	(1,265)
Unrestricted Resources Required	(4,754,404)	(4,750,709)	(4,375,819)	374,890

	Adopted	Adopted	Adopted	Proposed
	2018-19	2019-20	2020-21	2021-22
Full-Time Equivalents (FTE)	16.88	43.92	44.22	45.70

Note: FY 2019-20 Ambulance Fund was included in the General Fund.





Core Services

High Priority Services

- Fire and Rescue Emergency Operations
- EMS Emergency Operations
- Fire Code Enforcement
- Investigate Fires
- Regional / Local Training

Medium High Priority Services

- Emergency Management
- Community Event Permitting/Inspections
- Participate in Public Health Partnerships
- Provide Public Information
- Plan Review / New construction and driveway inspections

Medium Priority Services

• Fire Prevention Public Education (In School Programs)

Medium Low Priority Services

- Community Event Standbys
- Fire Prevention Education Public (Safety fairs, Smoke detector events, etc.)
- Provide Fire investigation Training for County/State

- 1874 A group of McMinnville businessmen start the McMinnville Fire Department, known at that time as the Star Hose Company #1.
- McMinnville Fire Department hires first paid Fire Chief.



- McMinnville purchases their first motorized fire engine, a 1916 Laverne.
- The second motorized fire engine is purchase for \$13,000, a 1924 American LaFrance. This vehicle currently sits in the fire museum at the fire station and is still operational.

- 1928 McMinnville Fire Department starts ambulance transport service. McMinnville was one of the first Fire Departments in Oregon to provide ambulance transportation
- McMinnville voters pass the "Fireman's Compensation Millage Levy" on May 21st @ 3 mills (~\$1.50/1,000 assessed value). These monies were dedicated to the sole purpose of hiring fireman. This was a continuing millage levy.
- A typical ambulance transport cost ~\$2.50
- McMinnville voters pass the "Fire Equipment Millage Levy" on November 4th @ ½ mill (~\$.25/1,000 assessed value). This levy provided monies for the purchase of fire apparatus and also was a continuing millage levy.
- 1967 McMinnville Fire Department hires first paid Fire Marshall.

First group of McMinnville paid & volunteer firefighters are trained and certified through the State of Oregon as EMT-1's. Paid staff operates the ambulance during the day and volunteers at night.

1971



- 1974 McMinnville Fire Department celebrates 100-year anniversary. The completely restored 1924 American LaFrance Fire engine makes re-debut in April at the celebration.
- First advanced life support (ALS) employee, certified as an EMT-3 for the Fire Department

1983 Three ALS employees reassigned to work 24-hour shifts in three-day rotations. Paid staff continues to provide ambulance transports during the day. Volunteers are called in at night to supplement ambulance response. 1986 McMinnville voters pass a 20year bond levy to build a new fire station and parking lot and demolish the old fire station -\$1,995,000. 1987 Ambulance subscription sold for the first time at \$35 per household - FireMed 1988 The new fire station opens at 1st& Baker in April. 1994 McMinnville Fire Department Length of Service Awards Program (LOSAP) implemented to reward volunteer fire fighters for their service. 1994 City adds fire inspector position. 1996 Fire Department Cost of Service Study completed and designates fire portion of operations at 35% and ambulance at 65% of operations.

New College Intern Program

Sleeper Program.

implemented taking the place of

1996

- 1997 Department re-organized so that career and part-time staff provide ambulance transports 24 hours a day. Volunteers are assigned to provide rescue response. Two ALS ambulances are staffed 24 hours a day.
- Fire Training Tower constructed on City land next to the Water Reclamation Facility.
- Medicare begins their new fee schedule with a five-year implementation process significantly decreasing the amount paid for medical transports.
- Fire and Police Departments begin implementing new 450 MHz voice radio system, financed with a \$1,300,000 full faith and credit obligation.
- Yamhill County completes
 Ambulance Service Area plan
 required by the State of Oregon.
 McMinnville Fire Department
 (MFD) is awarded MFD's current
 Ambulance Service Area;
 implemented July 1, 2005.
- 2004 New fire engine purchased from H & W Emergency Equipment in Hillsboro. Purchase replaced Engine 13, a 1967 Ford.

New strategic plan was developed with the help from BOLA Consultants. The 2005 – 2007 plans were approved by the City Council. First time Ambulance Fund operations cannot support purchase of a new ambulance. Improvements Fund budgets to purchase \$130,000 with a combination of property taxes and remaining public safety full-faith and credit obligation certificates financing dollars.

2005



- Third Fire Fund property tax transfer to supplement ambulance operations \$300,000.
- Purchase of new ambulance funded with combination of remaining dollars from the 2002 public safety full faith and credit financing and property taxes.
- 2007 Continuance of the Fire Fund property tax transfer to subsidize EMS service operations \$300,000.


The Fire Department becomes part of the General Fund as opposed to having its own specific Fire Fund as it has in the past. Measures 49/50, eliminated special millage levies including those for fire operations. Add 3 staff.



- 2009 City Council adopts Fire
 Department Standards of
 Response, establishing response
 time goals for Fire and EMS
 responses. These will be used to
 plan for improvements into the
 future.
- 2009 Initiated department Health and wellness initiative adopting mandatory medical and physical evaluations for all department members.

- Realigned staffing to provide crew on the first out Engine Company with career staff.
 Reduced average first unit response time from 9:05 to 5:38
 Established 20% response requirements for volunteers.
 Result is improved response time for fire response vehicles to major incidents
- 2010 Budget challenges and lack of sleeping quarters force the elimination of the student program at the Fire Department.
- 2010 Fire Department purchased new brush vehicle that will be used as a secondary rescue vehicle. A large portion of this purchase was funded by an anonymous donor.
- **2012** Budget challenges force the elimination of the Fire Marshal position.
- **2014** Council authorizes purchase of fire apparatus, including a new aerial truck, engine, and water tender.
- The City takes delivery of the new aerial truck, engine, and refurbished water tender.

- Yamhill County indicates that there were 9000 new Medicaid members in Yamhill County this year with an overall increase to 16,000 by the end of 2015.
- 2016 The City will partner with Amity to provide a Peak activity unit. This vehicle will be cofounded by Amity and the City of McMinnville to improve service to the ASA.
- The Department internally restructured to eliminate the Operations Chief and created a Duty Chief role for the Assistant Chiefs and Battalion Chiefs to improve emergency response incident management.
- Three FTE's are added to reduce the overtime costs of the department and reduce the work stress on employees.
- 2017 Test new partnership with
 Lafayette by deploying an
 ambulance from rental house to
 determine response time
 performance



Prevention Division is realigned to improve code enforcement and inspection services to the Citizens. Emergency Management responsibilities move to a Battalion Chief.

Health and safety issues rise to the front. Increased staff by 1 FTE to cover vacancies requiring mandatory overtime. Lift assist system for ambulance to help reduce injuries.

2019 Department Hires Support
Services Technician to improve
consolidate purchasing, contract
management, and administrative
responsibilities reducing work
load on shift personnel.

2019 Entered into a contract for Administrative and Training service with the Amity Fire District. Contract improves both organizations by consolidating and partnering. Hired Department Training Officer.

2020 Completed coordination of 9 department consolidation feasibility study. Study recommends consolidation into new district.

2020 COVID 19

2021 Complete Strategic
Implementation, Financial
Analysis and Standards of Cover
for the potential new Fire District
area.

2021 Budget challenges force administrative furloughs.

FIRE ADMINISTRATION & OPERATIONS

2019 2020 2021 Dep				
ACTUAL ACTUAL AMENDED	artment : 15 - FIRE Section : 070 - FIRE ADMINISTRATION & OPERATIONS rogram : N /A	2022 PROPOSED BUDGET	2022 APPROVED BUDGET	2022 ADOPTE BUDGE
	RESOURCES			
LICENSI	S AND PERMITS			
89,300 19,200 0 4213-15 Specialty Ordinance Overturned	Business License - Care Homes	0	0	(
Permit/License/non-violatio	& Permits - Misc n fees request for public records per Fire Department fee luced du to COVID Department has waived all fees for protocol	2,500	2,500	2,500
98,890 25,992 18,000	TOTAL LICENSES AND PERMITS	2,500	2,500	2,50
<u>INTERG</u> (VERNMENTAL			
0 0 0 4545 Federal F Potential Revenue for SCB Description SCBA Replacement	EMA Grant A replacement. <u>Units Amt/Unit Total</u> 50 6,300 315,000	452,587	452,587	452,58
Safer Grant 51% (split year	with Amb) - 5 personnel - partial 1 137,587 137,587			
0 124,241 55,500 4555 Ground E Federal funds passed throubetween amount paid by M	mergency Medical Transport (GEMT) Reimbursement gh State to City. Reimbursement to City for 50% of difference edicaid and cost for ambulance service, as calculated using prely Fee for Service currently reimbursed no CCO reimbursement	48,000	48,000	48,000
,	agration Reimbursement - Personnel due to conflagration deployment this last year.	10,000	10,000	10,00
, , , , , , , , , , , , , , , , , , , ,	gration Reimbursement - Equipment deployed to conflagrations this last year.	5,000	5,000	5,00
0 59,269 0 5030 McMinnvi	le Rural Fire District	0	0	
McMinnville Rural Fire Prot	le Rural Fire District - Contract Fire Protection ection District's (MRFPD) payment to City for contract fire bosed budget assumes 3% increase in contract.	410,446	410,446	410,44
	District - Admin/Training Svcs Contract raining Agreement with Ambulance agreement	96,343	96,343	96,34
0 19,565 0 5036 City of Du IGA with City of Dundee fo	ndee Administration /Management of their department	4,000	4,000	4,00
553,274 703,225 559,992	TOTAL INTERGOVERNMENTAL	1,026,376	1,026,376	1,026,37
CHARGE	S FOR SERVICES			
	rtment Service Fees incident charges for Fire Department required services.	11,000	11,000	11,00
34,500 27,405 27,000 5400 Property Verizon lease of cell tower	Rentals on Fire Department property	27,000	27,000	27,000

2019 ACTUAL	2020 ACTUAL	2021 AMENDED BUDGET	Department : 15 - FIRE Section : 070 - FIRE ADMINISTRATION & OPERATIONS Program : N/A	2022 PROPOSED BUDGET	2022 APPROVED BUDGET	2022 ADOPTED BUDGET
36,917	33,728	42,000	TOTAL CHARGES FOR SERVICES	38,000	38,000	38,000
			FINES AND FORFEITURES			
1,100	100	10,000	6115 Code Enforcement Decreased due to covid	1,200	1,200	1,200
1,100	100	10,000	TOTAL FINES AND FORFEITURES	1,200	1,200	1,200
			MISCELLANEOUS			
19,305	20,468	15,200	Interest - LOSAP Interest earned on funds set aside for Length of Service Award Program (LOSAP), the Cit retirement benefit program for volunteer firefighters.	22,000 y's	22,000	22,000
1,978	945	1,000	Donations - Fire Donations received to help support the Fire Department.	1,000	1,000	1,000
9,425	89,403	50,000	Other Income Consolidation study payments from other departments	15,000	15,000	15,000
2,633	727	0	Other Income - Workers' Comp Reimbursement	0	0	0
7,000	9,632	7,652	Other Income - LOSAP Cash surrender value of life insurance policies purchased for volunteer firefighters as part the Length of Service Award Program (LOSAP).	22,000 of	22,000	22,000
0	0	35,550	6600-22 Other Income - Airshow	35,550	35,550	35,550
40,341	121,175	109,402	TOTAL MISCELLANEOUS	95,550	95,550	95,550
730,522	884,220	739,394	TOTAL RESOURCES	1,163,626	1,163,626	1,163,626

				01 - GENERAL FUND			
2019 ACTUAL	2020 ACTUAL	2021 AMENDED BUDGET		Department : 15 - FIRE Section : 070 - FIRE ADMINISTRATION & OPERATIONS Program : N/A	2022 PROPOSED BUDGET	2022 APPROVED BUDGET	2022 ADOPTED BUDGET
				REQUIREMENTS			
				PERSONNEL SERVICES			
6,464	-4,203	0	7000	Salaries & Wages	0	0	0
1,107,849	1,272,743	1,377,831		Salaries & Wages - Regular Full Time	1,454,405	1,454,405	1,454,405
1,101,010	1,212,110	,,,,,,,,,,	Fire Chief - Operations Training Div Fire Battalio Fire Lieuten Fire Enginer Firefighter - Office Mana Support Ser Operations	0.75 FTE Chief - 0.50 FTE ision Chief - 0.75 FTE in Chief - 1.05 FTE ant - 1.05 FTE er - 1.05 FTE	1, 10 1, 100	1,101,100	., 10 ,, 100
33,259	28,061	46,921	7000-10	Salaries & Wages - Regular Part Time Paramedic - 0.56 FTE	46,800	46,800	46,800
8,584	6,423	20,000	7000-15	Salaries & Wages - Temporary	0	0	0
29,755	23,950	45,000		Salaries & Wages - Volunteer Reimbursement McMinnville Fire Volunteer Association (MFVA) program. Reimburses volunteers tion on a "point-per-event" basis and helps off-set volunteers' costs for clothing, aining, etc.	30,000	30,000	30,000
218,322	160,356	160,003	7000-20	Salaries & Wages - Overtime	177,877	177,877	177,877
125	112	0	7000-37	Salaries & Wages - Medical Opt Out Incentive	420	420	420
5,394	-451	0	7300	Fringe Benefits	0	0	0
83,952	89,878	102,190	7300-05	Fringe Benefits - FICA - Social Security	103,686	103,686	103,686
19,747	21,049	23,919	7300-06	Fringe Benefits - FICA - Medicare	24,790	24,790	24,790
350,127	460,739	527,138	7300-15	Fringe Benefits - PERS - OPSRP - IAP	560,805	560,805	560,805
0	0	0	7300-16	Fringe Benefits - PERS Employer Incentive Program	0	0	0
213,571	250,065	267,801	7300-20	Fringe Benefits - Medical Insurance	289,069	289,069	289,069
49,844	52,279	53,775	7300-22	Fringe Benefits - VEBA Plan	56,455	56,455	56,455
1,533	1,725	1,800	7300-25	Fringe Benefits - Life Insurance	1,881	1,881	1,881
5,656	6,665	7,206	7300-30	Fringe Benefits - Long Term Disability	7,570	7,570	7,570
31,116	45,464	56,295	7300-35	Fringe Benefits - Workers' Compensation Insurance	59,604	59,604	59,604
512	481	540	7300-37	Fringe Benefits - Workers' Benefit Fund	549	549	549

2019 ACTUAL	2020 ACTUAL	2021 AMENDED BUDGET		Department : 15 - Fli Section : 070 - Fli Program : N/A	RE RE ADMINISTRATION	& OPERATION	ONS	2022 PROPOSED BUDGET	2022 APPROVED BUDGET	2022 ADOPTE BUDGE
83	247	1,001	7300-40	Fringe Benefits - Unempl	oyment			0	0	0
2,520	2,147	2,800	7400-05	Fringe Benefits - Volunte	ers - Life Insurance			2,800	2,800	2,800
15,221	13,436	13,999	7400-10	Fringe Benefits - Volunte	ers - Workers' Comp	ensation I	nsurance	13,999	13,999	13,999
22,587	20,053	90,000	When volun	Fringe Benefits - Voluntee ervice Award Program (LOSAP) is teer reaches entitlement age, City lunteer directly from plan assets.	21,876	21,876	21,876			
7,909	9,040	8,000	7400-21	Fringe Benefits - Volunte	ers - Fire Volunteer	LOSA - Life	e Ins	1,860	1,860	1,860
7,475	7,347	7,500	7400-25	Fringe Benefits - Volunte	ers - Volunteer Acci	dent Insura	ance	7,500	7,500	7,500
2,221,607	2,467,607	2,813,719		TOTAL PI	ERSONNEL SERV	ICES		2,861,946	2,861,946	2,861,946
				MATERIALS AND SER	VICES .					
0	0	500	7530	Training				0	0	0
2,104	1,736	2,000	7540 Costs share	Employee Events d city-wide for employee training, i	materials, and events.			2,200	2,200	2,200
24,371	25,269	36,000	7550 Funds for ar	Travel & Education nual employee training				22,600	22,600	22,600
			<u>Descrip</u>		<u>Units</u>	Amt/Unit	<u>Total</u>			
				ce Admin Conference ve Development	2	500 1,500	1,000 4,500			
				Maintenance Training	2	800	1,600			
				I Fire Academy	3	500	1,500			
				sors Training	5	1,000	5,000			
			SDAO		4	1,000	4,000			
			Nationa	I Conference	2	1,500	3,000			
			OFDDA	•	2	1,000	2,000			
27,399	17,792	30,000	7590	Fuel - Vehicle & Equipme	nt			20,000	20,000	20,000
16,389	13,888	16,000	7600	Electric & Natural Gas				15,000	15,000	15,000
22,200	23,000	24,300	7610-05	Insurance - Liability				27,100	27,100	27,100
28,300	27,300	31,300	7610-10	Insurance - Property				30,700	30,700	30,700
22,376	23,575	24,000	This repres	Telecommunications ents a 75% Fire 25% Ambulance ility charges for the department.	for Yamhill County Tele	com to be co	nsistent	24,000	24,000	24,000
11,335	11,145	15,050	7630-05 Career, part	Uniforms - Employee -time, and volunteer fire uniforms i Increase due to Class A uniforms		of new emplo	oyees and	16,118	16,118	16,118

01 - GENERAL FUND

				OI GENERALI						
2019 ACTUAL	2020 ACTUAL	2021 AMENDED		Department : 15 - FI		O ODEDAT	ONE	2022 PROPOSED	2022 APPROVED	2022 ADOPTED
ACTUAL	ACTUAL	BUDGET		Section: 0/0 - FI	RE ADMINISTRATION	& OPERATI	ONS	BUDGET	BUDGET	BUDGET
55,876	51,904	60,000	(NFPA) req	Uniforms - Protective Clo ing for firefighting and OSHA computers replacement of all turnouts of to five firefighting and the computer of the	pliance. National Fire F			70,000	70,000	70,000
8,554	9,382	9,000	7650	Janitorial per week janitorial services and su	upplies - 25% shared wi	th Ambulance	e Fund.	9,000	9,000	9,000
26,515	31,298	25,000		Materials & Supplies r fire operations, fire prevention, ac	dministration. COVID inc	crease		30,000	30,000	30,000
1,978	1,069	1,000	7680	Materials & Supplies - Do	onations			1,000	1,000	1,000
0	620	3,000	7700	Hazardous Materials				3,000	3,000	3,000
0	0	0	7710	Materials & Supplies - Gr	ants			0	0	0
4,524	4,775	6,000	7720	Repairs & Maintenance				4,000	4,000	4,000
6,919	4,748	7,000	7720-06	Repairs & Maintenance -	Equipment			5,000	5,000	5,000
51,149	63,399	41,250	7720-08 FY 22 highe	Repairs & Maintenance -	Building Repairs			36,250	36,250	36,250
104,572	98,474	55,000	7720-14 Increase du	Repairs & Maintenance - ue to aging fleet increasing costs. A duled maintenance.		maintenance	both PM	60,000	60,000	60,000
4,392	14,442	15,000	7720-16	Repairs & Maintenance -	Radio & Pagers			10,000	10,000	10,000
6,923	7,412	6,000	7720-22 Repairs and	Repairs & Maintenance - d Maintenance of SCBA'a	Breathing Apparatu	ıs		6,000	6,000	6,000
79,306	113,934	107,650	7750	Professional Services				128,210	128,210	128,210
			NFPA I Section Audit F New En Nationa Peer S MSDS Consol Lexipol LOSAF Consol Grant V	Attorney / Arbitrator Physicals 1 125 Admin Fee 1 2 2 Admin Fee 2 3 2 3 2 3 2 3 2 3 2 3 2 3 2 3 2 3 2 3	Units 1 65 1 1 4 4 1 1 1 1 1 1 1 1	Amt/Unit 6,500 700 260 6,100 750 450 175 1,050 1,125 20,000 5,000 8,000 25,000 4,000	Total 6,500 45,500 260 6,100 3,000 1,800 175 1,050 1,125 20,000 5,000 8,000 25,000 4,000			
2,124	17,027	28,693	7790	de Professional Services Maintenance & Rental Co ity and vehicle maintenance contra		700	700	40,539	40,539	40,539

City of McMinnville Budget Document Report

01 - GENERAL FUND

202 ADOPT BUDG	2022 APPROVED BUDGET	2022 PROPOSED BUDGET	NS	& OPERATIO	RATION	Department : 15 - FIRE Section : 070 - FIRE ADMINIS Program : N/ A		2021 AMENDED BUDGET	2020 ACTUAL	2019 ACTUAL
			Total	Amt/Unit	<u>Units</u>	<u>ion</u>	Descript			
			6,800	6,800	1	orage	MTS Sto			
			6,750	6,750	1	faintenance 75%/25%	HVAC N			
			750	750	1	sher Maintenance	Extinguis			
			1,500	1,500	1	inkler System	Fire Spri			
			750	750	1	rm System	Fire Alar			
			8,100	1,350	6	ehicle Inspections	NFPA V			
			5,100	5,100	1	g Apparatus Bench Testing				
			2,300	2,300	1		Copier C			
			3,154	3,154	1		Crew se			
			1,335	1,335	1		Active 9			
			4,000	4,000	1	spection of Training Building Annual				
6,00	6,000	6,000				M & S Equipment	7800	6,000	4,449	12,908
5,00	5,000	5,000				M & S Equipment - Radios	7800-09	5,000	2,074	12,797
5,00	5,000	5,000			tus	M & S Equipment - Breathing Appara	7800-30	10,000	0	0
	0	0				M & S Equipment - Grants	7820	0	0	0
35,85	35,859	35,859				M & S Computer Charges terials & supplies costs shared city-wide		32,119	21,573	19,832
45,60	45,600	45,600				M & S Computer Charges - Fire	7840-30	35,800	40,387	37,778
			Total	Amt/Unit	<u>Units</u>	<u>ion</u>	Descript			
			8,500	8,500	1	00% RMS maint, 50% split with Amb for el module				
			1,300	1,300	1	on MDT maintenance-25% shared with Amb,	Netmotic Police			
			5,600	5,600	1	Square mobile/switch maintenance-65% vith Amb	shared v			
			4,000	4,000	1	raining - 50% shared with Amb	_			
			2,500	2,500	1	pection software maintenance				
			3,600	240	15	65 licensing				
			5,000	5,000	1	policy software				
			12,500	2,500	5	computer replacements				
			2,600	1,300	2	oints	Cradlepo			
68,48	68,486	68,486		er & Light.	ville Wate	Hydrant Rental & Maintenance al and maintenance fee paid monthly to McMin		64,000	66,642	63,284
7,00	7,000	7,000				Hoses, Nozzles, & Adapters ozzles, and adapters with values under \$5,000.		15,000	11,257	8,316
5,18	5,184	5,184	otion	nal Eiro Brata	nor Notice	Hose & Ladder Testing department hose and ground ladder inventory	8120	5,000	4,857	4,766

City of McMinnville Budget Document Report

		OI GENERALI OND			
2020 ACTUAL	2021 AMENDED BUDGET	Department : 15 - FIRE Section : 070 - FIRE ADMINISTRATION & OPERATIONS Program : N/A	2022 PROPOSED BUDGET	2022 APPROVED BUDGET	2022 ADOPTE BUDGE
713,427	716,662	TOTAL MATERIALS AND SERVICES	738,846	738,846	738,846
		CAPITAL OUTLAY			
0	80,000	8710 Equipment Self Contained Breathing Apparatus being purchased BY FEMA Grant if approved	0	0	(
0	0	8720 Equipment - Grants	350,000	350,000	350,00
		DescriptionUnitsAmt/UnitTotalSelf Contained Breathing Apparatus507,000350,000			
2,445	0	8750 Capital Outlay Computer Charges I.S. Fund capital outlay costs shared city-wide	3,956	3,956	3,95
0	16,100	8750-30 Capital Outlay Computer Charges - Fire	0	0	
-217	103,000	8800 Building Improvements	0	0	
119,981	45,000	8850 Vehicles	0	0	
122,209	244,100	TOTAL CAPITAL OUTLAY	353,956	353,956	353,95
		DEBT SERVICE			
85,418	88,086	9442-05 2014 Fire Vehicle Financing - Principal Principal payment for loan authorized in 2014-15. Loan proceeds used to purchase new ladder truck, engine and used water tender	88,086	88,086	88,08
29,873	27,205	9442-10 2014 Fire Vehicle Financing - Interest Interest payment for loan	27,205	27,205	27,20
115,291	115,291	TOTAL DEBT SERVICE	115,291	115,291	115,29
3,418,535	3,889,772	TOTAL REQUIREMENTS	4,070,039	4,070,039	4,070,039
	713,427 0 0 2,445 0 -217 119,981 122,209 85,418 29,873 115,291	ACTUAL AMENDED BUDGET 713,427 716,662 0 80,000 0 0 2,445 0 0 16,100 -217 103,000 119,981 45,000 122,209 244,100 85,418 88,086 29,873 27,205 115,291 115,291	ACTUAL AMENDED BUDGET Section : 070 - FIRE ADMINISTRATION & OPERATIONS	ACTUAL AMENDED BUDGET Section : 070 - FIRE ADMINISTRATION & OPERATIONS PROPOSED BUDGET	ACTUAL AMENDED BUDGET Section : 070 - FIRE ADMINISTRATION & OPERATIONS PROPOSED BUDGET

FIRE PREVENTION & LIFE SAFETY

•	•			UI - GLINLINAL I UN	שו					
2019 ACTUAL	2020 ACTUAL	2021 AMENDED BUDGET		Department : 15 - FIRE Section : 073 - FIRE P I Program : N/A	REVENTION & L	IFE SAFET	Y	2022 PROPOSED BUDGET	2022 APPROVED BUDGET	2022 ADOPTED BUDGET
				-	IIREMENTS					
				PERSONNEL SERVICES						
201,234	206,380	210,240		Salaries & Wages - Regular Full - 1.00 FTE Marshal -1.00 FTE	ull Time			208,093	208,093	208,093
1,155	1,805	1,500	7000-17	Salaries & Wages - Volunteer	Reimburseme	ent		0	0	0
26,502	9,008	14,998	7000-20	Salaries & Wages - Overtime				10,004	10,004	10,004
13,780	13,118	14,057	7300-05	Fringe Benefits - FICA - Socia	I Security			13,207	13,207	13,207
3,223	3,068	3,287	7300-06	Fringe Benefits - FICA - Medic	are			3,161	3,161	3,161
67,192	73,946	77,939	7300-15	Fringe Benefits - PERS - OPSI	RP - IAP			75,560	75,560	75,560
0	0	0	7300-16	Fringe Benefits - PERS Emplo	yer Incentive	Program		0	0	0
37,508	39,783	40,496	7300-20	Fringe Benefits - Medical Insu	rance			41,940	41,940	41,940
7,500	7,500	7,500	7300-22	Fringe Benefits - VEBA Plan				7,500	7,500	7,500
216	216	216	7300-25	Fringe Benefits - Life Insurand	ce			216	216	216
1,059	1,126	1,136	7300-30	Fringe Benefits - Long Term D	Disability			1,122	1,122	1,122
5,735	7,842	8,559	7300-35	Fringe Benefits - Workers' Co	mpensation Ir	surance		8,287	8,287	8,287
52	45	46	7300-37	Fringe Benefits - Workers' Be	nefit Fund			46	46	46
0	7	97	7300-40	Fringe Benefits - Unemployme	ent			0	0	0
59	116	201	7400-10	Fringe Benefits - Volunteers -	Workers' Con	npensatio	n Insurance	201	201	201
365,215	363,958	380,272		TOTAL PERS	ONNEL SER	VICES		369,337	369,337	369,337
				MATERIALS AND SERVICE	<u>s</u>					
457	209	300	7540 Costs share	Employee Events ad city-wide for employee training, mater	ials, and events.			300	300	300
6,059	5,078	7,500	7550 Ongoing tra	Travel & Education ining to maintain certification				5,000	5,000	5,000
0	0	0	7680	Materials & Supplies - Donation	ons			0	0	0
1,540	1,540	1,700	7750	Professional Services				1,600	1,600	1,600
			<u>Descrip</u> Section Other	otion 1125 Admin Fee	<u>Units</u> 1 1	<u>Amt/Unit</u> 50 1,550	50			
7,795	9,343	10,000		Fire Prevention Education	·	,,,,,	,	5,000	5,000	5,000

2019 ACTUAL	2020 ACTUAL	2021 AMENDED BUDGET	Department : 15 - FIRE Section : 073 - FIRE PREVENTION & LIFE SAFETY Program : N/A	2022 PROPOSED BUDGET	2022 APPROVED BUDGET	2022 ADOPTED BUDGET
15,851	16,170	19,500	TOTAL MATERIALS AND SERVICES	11,900	11,900	11,900
381,066	380,128	399,772	TOTAL REQUIREMENTS	381,237	381,237	381,237



01 - GENERAL FUND

•	•		01 - GENERAL I OND			
2019 ACTUAL	2020 ACTUAL	2021 AMENDED BUDGET	Department : 15 - FIRE Section : 079 - AMBULANCE Program : N /A	2022 PROPOSED BUDGET	2022 APPROVED BUDGET	202 ADOPT BUDG
			RESOURCES			
			INTERGOVERNMENTAL			
0	0	0	·	130,800 otal	130,800	130,80
			SAFER Grant 49% (split with Fire) - 5 personnel - 1 130,800 130,8	300		
0	51,673	0	US Dept of Health & Human Services - CARES Act Provider Relief Fund	0	0	
0	289,895	166,500	Ground Emergency Medical Transport (GEMT) Reimbursemer Federal funds passed through State to City. Reimbursement to City for 50% of difference between amount paid by Medicaid and cost for service, as calculated using pre-approved nethodology. Only Fee for service accounts reimbursed not CCO accounts	nt 136,750	136,750	136,7
0	11,959	15,000	1840-05 OR Conflagration Reimbursement - Personnel Reimbursement for personnel costs due to conflagration deployment during the last year.	15,000	15,000	15,0
0	0	0	I840-10 OR Conflagration Reimbursement - Equipment	0	0	
0	94,250	91,000	Admin contract with Ambulance contract combined split with Fire	96,343	96,343	96,3
0	19,565	0	GA with City of Dundee GA with City of Dundee for Administration /Management of their department	0	0	
0	467,341	272,500	TOTAL INTERGOVERNMENTAL	378,893	378,893	378,89
			CHARGES FOR SERVICES			
0	2,199,785	3,480,000	Transport Fees Transport fee revenue for Medicare and Medicaid patient accounts includes only "allowed" amounts (Medicare) or the amount that will actually be reimbursed (Medicaid). All other patient accounts reflect the full amount of charges for the transport base rate and mileage. Estimate includes a 1.75% CPI increase.		3,315,000	3,315,00
0	134,925	110,000	FireMed Fees Fees collected from FireMed subscribers. City writes off amount owing on subscriber's account after payment(s) is received from insurance provider. This year the City is partner with Life Flight to manage the program.	135,000 ring	135,000	135,0
0	2,334,710	3,590,000	TOTAL CHARGES FOR SERVICES	3,450,000	3,450,000	3,450,00
			MISCELLANEOUS			
0	0	0	Donations - Ambulance Conations received to help support ambulance operations expended through expenditure account 7680, Materials and Supplies-Donations.	0	0	
- C A 4 - A 42 211	5 / / 5				0.60	(0.00.4

City of McMinnville Budget Document Report

6/23/2021

2019 ACTUAL	2020 ACTUAL	2021 AMENDED BUDGET		Department : 15 - FIRE Section : 079 - AMBULANCE Program : N /A	2022 PROPOSED BUDGET	2022 APPROVED BUDGET	2022 ADOPTED BUDGET
0	8,464	0	6600	Other Income	0	0	0
0	1,350	0	6600-05	Other Income - Workers' Comp Reimbursement	0	0	0
0	0	22,000	6600-22	Other Income - Airshow	22,000	22,000	22,000
0	54,953	27,000	Collection a	Collections - EMS gency payments from ambulance past-due Accounts Receivable accounts urned to collections. These collections are only from previous accounts to SDW	10,000	10,000	10,000
0	64,768	49,000		TOTAL MISCELLANEOUS	32,000	32,000	32,000
0	2,866,819	3,911,500		TOTAL RESOURCES	3,860,893	3,860,893	3,860,893

2019 ACTUAL	2020 ACTUAL	2021 AMENDED BUDGET		Department : 15 - FIRE Section : 079 - AMBULANCE Program : N/A	2022 PROPOSED BUDGET	2022 APPROVED BUDGET	2022 ADOPTEI BUDGE
				REQUIREMENTS			
				PERSONNEL SERVICES			
0	-3,976	0	7000	Salaries & Wages	0	0	0
0	2,020,333	2,092,661	Fire Chief - Operations of Training Div Fire Battalio Fire Lieuten. Fire Enginee Firefighter - Office Mana	Chief - 0.50 FTE ision Chief - 0.25 FTE in Chief - 1.95 FTE ant - 1.95 FTE er - 1.95 FTE	2,171,459	2,171,459	2,171,459
				on will be vacant for Fiscal Year 2021-22. Includes five Firefighters to start 2/1/22			
0	52,114	87,140	7000-10	R Grant 49% (split with Fire). Salaries & Wages - Regular Part Time Paramedic - 1.04 FTE	86,913	86,913	86,913
			Staffing for I	Peak Unit Amity.			
0	0	0	7000-15	Salaries & Wages - Temporary	0	0	0
0	267,647	270,800	7000-20	Salaries & Wages - Overtime	300,122	300,122	300,122
0	208	0	7000-37	Salaries & Wages - Medical Opt Out Incentive	780	780	780
0	-737	0	7300	Fringe Benefits	0	0	0
0	141,164	151,924	7300-05	Fringe Benefits - FICA - Social Security	155,293	155,293	155,293
0	33,068	35,537	7300-06	Fringe Benefits - FICA - Medicare	37,112	37,112	37,112
0	739,997	812,761	7300-15	Fringe Benefits - PERS - OPSRP - IAP	854,303	854,303	854,303
0	0	0	7300-16	Fringe Benefits - PERS Employer Incentive Program	0	0	0
0	383,649	391,931	7300-20	Fringe Benefits - Medical Insurance	408,776	408,776	408,776
0	84,721	84,725	7300-22	Fringe Benefits - VEBA Plan	85,420	85,420	85,420
0	2,739	2,736	7300-25	Fringe Benefits - Life Insurance	2,772	2,772	2,772
0	10,444	10,826	7300-30	Fringe Benefits - Long Term Disability	11,220	11,220	11,220
0	76,827	90,949	7300-35	Fringe Benefits - Workers' Compensation Insurance	95,040	95,040	95,040
0	782	800	7300-37	Fringe Benefits - Workers' Benefit Fund	814	814	814
0	2,165	4,999	7300-40	Fringe Benefits - Unemployment	0	0	0
0	3,811,146	4,037,789		TOTAL PERSONNEL SERVICES	4,210,024	4,210,024	4,210,024

				UI - GLINLINAL I						
2019 ACTUAL	2020 ACTUAL	2021 AMENDED BUDGET		Department : 15 - FIR Section : 079 - AM Program : N /A				2022 PROPOSED BUDGET	2022 APPROVED BUDGET	2022 ADOPTEI BUDGE
				MATERIALS AND SERV	ICES					
0	3,200	5,000	7500	Credit Card Fees				1,600	1,600	1,600
0	2,706	3,100	7540 Costs share	Employee Events and city-wide for employee training, m	aterials, and events.			3,300	3,300	3,300
0	19,406	25,200		Travel & Education ongoing certification and state level	collaboration			18,000	18,000	18,000
			<u>Descrip</u>		<u>Units</u>	Amt/Unit	<u>Total</u>			
				ance Billing	1	2,000	2,000			
				eadership al Conference	1	2,000 3,000	2,000 3,000			
				EMS Conference	3	1,000	3,000			
			PALS /	ACLS	40	200	8,000			
0	31,811	36,000	7590	Fuel - Vehicle & Equipmen	t			33,000	33,000	33,000
0	4,443	6,000	7600	Electric & Natural Gas				5,000	5,000	5,000
0	25,900	27,800	7610-05	Insurance - Liability				30,200	30,200	30,20
0	13,700	17,000	7610-10	Insurance - Property				17,400	17,400	17,40
0	24,184	25,000		Telecommunications unty Telecom to be consistent with o	other utility charges fo	r the departm	ent.	25,000	25,000	25,000
0	19,168	25,000	7630-05 Career and	Uniforms - Employee volunteer fire uniforms. Increase to	cover Class A uniform	n purchases p	er contract	29,932	29,932	29,932
0	0	500	7640	Laundry				500	500	500
0	3,697	4,000	7650 Three days General Fur	Janitorial per week janitorial services and sup nd.	oplies - 75% shared wi	th Fire Depar	tment in	4,000	4,000	4,000
0	31,252	32,000	7660	Materials & Supplies				32,000	32,000	32,00
0	3,029	8,000	7660-15	Materials & Supplies - Pos	tage			500	500	500
0	134,557	115,000	7660-45 Supplies an	Materials & Supplies - Med d PPE used by EMS system 2022 in				125,000	125,000	125,000
0	1,445	2,000	7660-55	Materials & Supplies - Oxy	gen			1,500	1,500	1,500
0	0	0	7680	Materials & Supplies - Don	ations			0	0	(
0	3,167	6,500	7720-06	Repairs & Maintenance - E	quipment			6,000	6,000	6,000
0	22,195	13,750	7720-08	Repairs & Maintenance - B	uilding Repairs			19,000	19,000	19,00
0	34,695	50,000	7720-14 Major maint	Repairs & Maintenance - V enance is done by outside mechani				50,000	50,000	50,00
0	12,670	15,000	7720-16 amount con	Repairs & Maintenance - R tinues to be increased due to requir	•	0 MHz radios	to digital.	10,000	10,000	10,000

0	20,308			Section: 079 - AMBULANCE Program: N/A				PROPOSED BUDGET	APPROVED BUDGET	ADOPTEI BUDGE
0		26,000		Rental Property rental property; includes rent and utilities and c	lirect costs	associated w	vith that	26,000	26,000	26,000
Ω			location.	roman property, menaded term and admined and e	σστ σσστο					
U	170,651	177,290	7750	Professional Services				202,700	202,700	202,700
			Descrip	otion	<u>Units</u>	Amt/Unit	<u>Total</u>			
			Audit F	ee Allocation	1	9,400	9,400			
			Medica	Director Contract	1	12,000	12,000			
			Peer S	upport Contract	1	2,600	2,600			
			Labor A	Attorney / Arbitrator	1	10,000	10,000			
			Section	125 Admiin Fee	1	400	400			
			Nationa	al Testing Network	1	225	225			
				censing	5	200	1,000			
			MSDS	Online	1	375	375			
				Mbulance Billing	1	116,500	116,500			
				Policy System	1	5,000	5,000			
				Grant Writer	1	18,000	18,000			
			•	de Professional Services	1	2,200	2,200			
				d Processing Fee LifeFlight	1	25,000	25,000			
0	18,000	15,000	7790	Maintenance & Rental Contracts				10,731	10,731	10,731
			<u>Descrip</u>	<u>vtion</u>	<u>Units</u>	Amt/Unit	<u>Total</u>			
			MTS S	orage 25% / 75%	1	2,181	2,181			
			HVAC	Maint 25% / 75%	1	2,250	2,250			
			Copier	Contract 50%	1	2,300	2,300			
			Stryker	Defibrillator Service Contract	1	4,000	4,000			
0	10,635	15,000	7800	M & S Equipment				15,000	15,000	15,000
0	1,846	5,000	7800-09	M & S Equipment - Radios				5,000	5,000	5,000
0	25,325	37,705		M & S Computer Charges aterials & supplies costs shared city-wide				29,456	29,456	29,456
0	28,192	30,050	7840-95	M & S Computer Charges - Ambular	nce			31,570	31,570	31,570
			Descrip	<u>vtion</u>	<u>Units</u>	Amt/Unit	<u>Total</u>			
			Mobile	computer	1	2,000	2,000			
			R12 pe	ripherals	1	3,000	3,000			
			ESO C	hart maintenance	1	12,500	12,500			
			Netmot	ion maintenance-shared with PD, FD	1	1,300	1,300			
			Central	Square maintenance-35%, shared with FD	1	3,000	3,000			
			ESO pe	ersonnel maintenance-50%, shared with FD	1	1,350	1,350			
			-	software maintenance-50%, shared with FD	1	4,100	4,100			
			Office 3	365 licensing	18	240	4,320			
0	1,375	0	8070	FireMed Promotion				0	0	0

2019 ACTUAL	2020 ACTUAL	2021 AMENDED BUDGET		Department : 15 - FIRE Section : 079 - AMBULANCE Program : N/A TOTAL MATERIALS AND SERVICES					2022 PROPOSED BUDGET	2022 APPROVED BUDGET	2022 ADOPTEI BUDGE
0	667,558	722,895							732,389	732,389	732,389
				CAPITAL OUTLAY							
0	39,685	0	8710	Equipment					0	0	0
0	0	310,000	8710-22	Equipment - EMS Defi	brillators				0	0	0
0	2,870	0		Capital Outlay Compu					3,249	3,249	3,249
0	16,675	7,000	8750-95	Capital Outlay Compu	ter Charges - Ambul	and	ce		3,400	3,400	3,400
			<u>Descri</u> p MDT	<u>otion</u>	<u>Unit</u>	<u>s</u> 1	Amt/Unit 3,400	<u>Total</u> 3,400			
0	-72	34,375	8800	Building Improvement	ts				0	0	0
0	168,918	0		Vehicles ambulance box to a new Chass	sis.				0	0	0
0	228,076	351,375		<u>TO</u>	TAL CAPITAL OUT	LA	<u>.Y</u>		6,649	6,649	6,649
0	4,706,780	5,112,059		TO	TAL REQUIREME	NT:	S		4,949,062	4,949,062	4,949,062

PARKS & RECREATION

<u> Organization Set – Sections</u>	Organization Set #
 Administration 	01-17-001
 Aquatics Center 	01-17-087
 Community Center & Rec Programmer 	g 01-17-090
 Kids on the Block 	01-17-093
 Recreational Sports 	01-17-096
 Senior Center 	01-17-099

Budget Highlights

The Parks and Recreation Department (P&R) enriches the lives of people in McMinnville. Programs offered by P&R provide diverse opportunities to discover, create, and encourage personal and community growth at indoor and outdoor facilities across the city. Services to keep our bodies and minds healthy include youth programming, adult and youth team sports, senior programming, after school programs, art programs, swim programs, health and wellness services in addition to Park Development. Parks and Recreation programs are mostly fee supported, on average operating at about 50% cost recovery. The Parks and Rec FTE (staffing levels) has increased approximately 12.5% over the last couple of decades, while the revenue has increased about 45%.

The budget assumptions for Parks and Rec were put together in February/March 2021. At that time, the assumption was a relatively gradual path back to normal program sizes and services as the COVID numbers settled and the vaccines rolled out. It is anticipated that Parks & Rec will require a supplemental budget to make adjustments based on community recovery and vaccination from the pandemic.

Challenges and Opportunities

Covid-19 Pandemic impact on Parks & Recreation in 2020-21

- Constantly evolving state guidelines caused continuous changes to protocol, modified program formats, lengthy facility closures, and program cancellations.
- Loss of connectedness and interaction within our community. The Parks and Recreation Department's main objective is to provide recreation activities and services to the public and this was greatly hindered due to the guidelines brought on by the pandemic.
- Over \$200,000 refunded since March 2020 due to cancellations.

- Mostly due to state mandates: the Senior Center has been closed since March 12, 2020; Community Center was closed from March 16 through October, 2020 and then closed again mid-November through February; Aquatic Center was closed from March 16 through July, 2020 and then closed again Mid-November through February.
- 148 part-time staff were laid off due to the pandemic



"Drive Thru Trick or Treat" – The department was slightly overwhelmed by the response to the Trick or Treat event at Dancer Park. Nearly 450 cars with over 1600 participants inside came out on a beautiful fall day for a fun community event.

MacPAC— Planning for new facilities is both a challenge and an opportunity. Under Council's direction, McMinnville has had the chance to dream big and think of the future for library and recreation services. The Community Center and Aquatic Center are at the end of their useful life, and the community's vision for recreation services goes beyond the functionality of these buildings. MacPAC is slated to conclude their work in the first quarter and report to City Council. The process after that is likely to be challenging as we move towards community conversations about funding.

Mac-Town 2032 Strategic Plan Parks and Recreation Focus

City Government Capacity

Develop and foster local and regional partnerships

 Continue, strengthen and formalize current partnerships to assist in delivering activities and events; seek new partnerships to develop innovative programs and revenue opportunities within the partnership guidelines in the phase I facility report.

Gain efficiencies from technology and equipment investment

 This year we are investing in an app that easily allows patrons to perform tasks from their phones such as membership signin, view and sign up for classes, register for lessons, and receive updates on department news.

Invest in the City's workforce

- Parks and Recreation department is a significant employer of entry-level and first-time workers and offers a wide variety of volunteer opportunities
- Parks and Recreation staff regularly attend conferences and training opportunities to grow skills, networking, and leadership skills.

Civic Leadership

Attract and develop future leaders

 Providing opportunities for current staff and volunteers to crosstrain, find higher level staff and board opportunities across all departments

Increase awareness of civic affairs and leadership opportunities

When MacPAC was formed there was an intentional effort made to increase diversity, advance equity and foster inclusion. The advisory committee (MacPAC) includes voices that are not traditionally heard in government process, those community who face barriers that impact their opportunities to participate in services.

Community Safety & Resiliency

Build a community culture of safety

- Learn to Swim and Survival Swim Program Accidental drowning is a leading cause of death for children of any age and therefore an important community safety issue.
- Developed a Covid response protocol to ensure safe recreation and continue to evaluate and implement protocol as guidelines changes.



Classes were moved outside to provide a safe location when Covid precautions encouraged people to be outside.

Economic Prosperity

Improve systems for economic mobility and inclusion

Developing updated scholarship program

Be a leader in hospitality and place-based tourism

- Offer community events throughout the year
- Parks and Recreation facilities and programs are attractive destination locations that enhance local tourism

Encourage connections to the local food system and cultivate a community of exceptional restaurant

 Partnership with YCAP for locally grown food distribution at the Senior Center

Engagement & Inclusion

Celebrate diversity of McMinnville

- Parks and Recreation and the Library will collaborate on summer activities and events with a focus on diverse programming and reaching those who are furthest from opportunity.
- Engage with Hispanic/Latinx community through department Open House, special events, and activities

Cultivate cultural competency and fluency throughout the community

 Parks and Recreation Department offers programs that encompass many different religions, cultures, and traditions

Grow City's employees and Boards and Commissions to reflect our community

 MacPAC was formed in 2019 to inform the Library and Parks & Recreation Departments as they consider how to offer services and plan facilities to improve and enhance library, recreation and cultural services for McMinnville.

Improve access by identifying and removing barriers to participation

- Increase Inclusion training for all Parks and Recreation staff, identify and remove physical and programmatic barriers.
- Continue with improvements to our written materials, such as the 2020 'rec guide' update that published in dual languages and taking advantage of the City's new translation services.

Core Services

- Staff created an inventory of 35 general programs/services offered by the Parks and Recreation Department and utilized the Core Services calculator to determine the ranking for each program/service.
- The top two Core Services were Park Development and Volunteer Opportunities
- The bottom two Core Services were short-term and long-term facility rentals



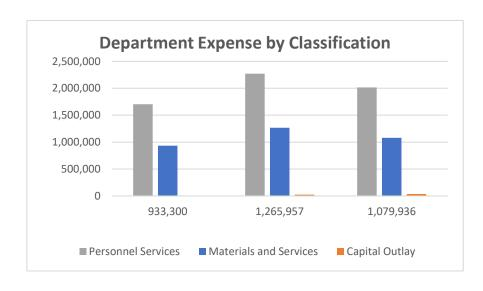


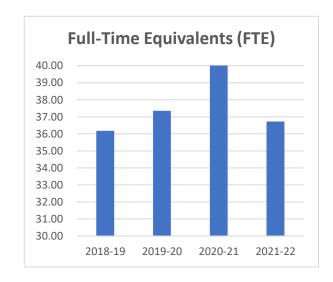
Thanksgiving Drive Thru Dinner provided 144 meals to local older adults thanks to help from event sponsor Vineyard Heights

Department	Cost Summary
-------------------	---------------------

		2020-21 Amended	2021-22 Proposed	
_	2019-20 Actual	Budget	Budget	Budget Variance
Revenue				
Charges for Services	847,190	1,560,300	1,145,495	414,805
Intergovernmental	27,600	40,000	40,000	0
Miscellaneous	106,119	124,012	97,185	26,827
Revenue Total	980,909	1,724,312	1,282,680	441,632
Expenses				
Personnel Services	1,704,336	2,272,314	2,016,197	256,117
Materials and Services	933,300	1,265,957	1,079,936	186,021
Capital Outlay	1,594	24,750	37,402	-12,652
Expenses Total	2,639,230	3,563,021	3,133,535	429,486
Unrestricted Resources Required	-1,658,322	-1,838,709	-1,850,855	12,146

	Adopted	Adopted	Adopted	Proposed
	2018-19	2019-20	2020-21	2021-22
Full-Time Equivalents (FTE)	36.18	37.35	40.38	36.72





Core Services

High Priority Services

- Park development
- Volunteer opportunities
- Recreational swims: public and family
- Swimming lessons group public
- Drop-in athletic / fitness (track, pickleball, racquetball, basketball, volleyball, ultimate frisbee, weight room, lap swim, water walking)
- Special community events (family nights, fun runs, summer concerts)
- Aquatic specialty programs: lifeguard training classes, survival swim
- Community social opportunities (coffee hour, lending library, art gallery, sport spectating, game groups)
- Meal service
- Youth after school childcare program (KOB)
- Adaptive recreation

Medium High Priority Services

- Youth sports leagues
- Summer day camp (STARS)
- Health and personal services (tax prep, foot care)
- Support groups
- Youth art/craft/STEM/ed classes
- Youth specialty sports / fitness (dance, gymnastics)
- Youth sports classes (start smart)
- Adult education classes
- Adult art/craft classes
- Water fitness classes
- Adult fitness/dance classes

Medium Priority Services

- Drop-in: tiny tots indoor playground
- Adult sports leagues
- Youth sports clinics
- Athletic facility rental
- Aquatic specialty rental programs: rental group swim lessons
- Special event park reservations
- Swimming lessons private
- Gymnastics lessons private
- Specialty summer camps (Skyhawks)

Medium Low Priority Services

- Shower program
- Park shelter reservations
- Short term facility rentals (one time, up to quarterly)
- Long term facility rentals (annual contract/agreement)

- 1906 Funds are raised to purchase City Park.
- McMinnville's first community
 Pavilion was constructed on the
 site of the current Aquatic Center
 it was demolished in 1922.



1908 to 1922

- 1910 A swimming pond and small zoo are added to upper City Park.
 The zoo included a bear, deer, and other animals.
- 1927 Soper Fountain is constructed at Upper City Park and a new pool is constructed near West 2nd Street and Star Mill Road. The city donated the old pool to the Garden Club for a sunken garden.



Outdoor Pool by Star Mill

- 1948 McMinnville voters pass first park levy to support parks and recreation services and parks maintenance operations.
- The City built a 30 yard outdoor pool and 20 yard enclosed recreational pool. Children can swim for 15 cents and adults for 25 cents.



1st Indoor Aquatic Center 1956 to 1985

1965

McMinnville senior residents establish McMinnville Senior Citizens, Inc. to provide social functions, recreation activity, and assistance to area seniors. Their membership meetings and activities are held in the Cityowned community building at 1st Street and Galloway.

Programs begin to expand beyond recreational sports to include special interest classes, summer concerts, etc. Bond levy to build baseball/softball sports complex on City-owned property on Riverside Drive fails.

1977

Voters pass 5-year bond levy for City to purchase the old National Guard Armory at 6th and Evans for \$190,000 along with a \$2.6 million 20-year bond levy to remodel it into the McMinnville Community Center.



- 1981 New McMinnville Community
 Center opens. Senior Citizen's Inc.
 moves into the facility as well.
- 1982 Parks and Recreation creates Youth Soccer Program.

- McMinnville Water and Light purchases McDaniel property which is the future Joe Dancer Park property 80 floodplain acres.
- McMinnville voters pass
 Swimming Pool Renovation Bond
 Levy \$1,885,000.
- Dancer Park Phase I complete which includes 40 acres, trails, 4 baseball/softball fields, and 4 soccer fields.
- The current Aquatic Center is opened, the new facility includes a renovated 20 yard recreational pool and new 25 yard lap pool.



1990 Dancer Park Phase II expands irrigation systems and completes new soccer field areas. Parks and Recreation Department develops a Youth Baseball/Softball program.

- In partnership, the City and Senior Citizen's Inc. combine funds to build the Senior Center at Wortman Park.
 Additional funding is provided through a Community Development Block Grant.
- Major seismic retrofit at the Community Center and renovation is completed after 1993 Spring Break Quake, funded from the Insurance Reserve Fund.
- 1995 McMinnville Senior Center opens.
- 2000 Voters pass 20-year park improvements bond \$9,500,000 after the 1999 Parks Master Plan is completed.
- 2002 Marsh Lane Extension and Dancer Park Expansion Project complete with 12 soccer and 12 baseball/softball fields.



- **2009** Dancer Park parking expanded due to growth in soccer.
- The Wortman Park Café began operating a Tuesday and Thursday lunch program at the Senior Center.
- Jay Pearson Neighborhood Park opens as McMinnville's first barrier-free, inclusive park. Facilities and Recreation Master Plan project begins.



MacPAC, a citizens advisory committee, is formed to provide recommendations for the facilities and recreation opportunities of McMinnville

2020

PARKS & RECREATION Administration

				OI GENERALI GND			
2019 ACTUAL	2020 ACTUAL	2021 AMENDED BUDGET		Department : 17 - PARKS & RECREATION Section : 001 - ADMINISTRATION Program : N /A	2022 PROPOSED BUDGET	2022 APPROVED BUDGET	2022 ADOPTEI BUDGE
				RESOURCES			
				MISCELLANEOUS			
1,514	3,419	3,000		Donations - Parks & Recreation o support Parks and Recreation community events.	3,000	3,000	3,000
0	0	0	6420-02	Donations - Parks & Recreation - Community Events	5,000	5,000	5,000
0	0	0	6420-05	Donations - Parks & Recreation - Scholarships	1,000	1,000	1,000
9,917	7,854	6,000		Other Income us Income including large event permits.	3,000	3,000	3,000
11,431	11,273	9,000		TOTAL MISCELLANEOUS	12,000	12,000	12,000
11,431	11,273	9,000		TOTAL RESOURCES	12,000	12,000	12,000

01 - GENERAL FUND

got Doouillo				UI - GENERAL FUND			
2019 ACTUAL	2020 ACTUAL	2021 AMENDED BUDGET		Department : 17 - PARKS & RECREATION Section : 001 - ADMINISTRATION Program : N/A	2022 PROPOSED BUDGET	2022 APPROVED BUDGET	2022 ADOPTE BUDGE
				REQUIREMENTS			
				PERSONNEL SERVICES			
70	50	0	7000	Salaries & Wages	0	0	(
111,687	114,494		7000-05	Salaries & Wages - Regular Full Time creation Director - 1.00 FTE	112,721	112,721	112,72
1,200	1,200	1,200	7000-37	Salaries & Wages - Medical Opt Out Incentive	1,200	1,200	1,200
171	23	0	7300	Fringe Benefits	0	0	(
6,999	7,173	7,301	7300-05	Fringe Benefits - FICA - Social Security	6,892	6,892	6,89
1,637	1,678	1,707	7300-06	Fringe Benefits - FICA - Medicare	1,652	1,652	1,652
35,271	42,448	43,204	7300-15	Fringe Benefits - PERS - OPSRP - IAP	41,136	41,136	41,136
0	0	0	7300-16	Fringe Benefits - PERS Employer Incentive Program	0	0	(
108	108	108	7300-25	Fringe Benefits - Life Insurance	108	108	108
617	631	642	7300-30	Fringe Benefits - Long Term Disability	620	620	62
1,489	2,055	2,214	7300-35	Fringe Benefits - Workers' Compensation Insurance	2,142	2,142	2,142
24	22	23	7300-37	Fringe Benefits - Workers' Benefit Fund	23	23	2:
475	390	699	7400-10	Fringe Benefits - Volunteers - Workers' Compensation Insurance	699	699	699
159,746	170,271	173,655		TOTAL PERSONNEL SERVICES	167,193	167,193	167,19
				MATERIALS AND SERVICES			
50	81	0	7520 Moved to 75	Public Notices & Printing i20-15, Public Notice & Printing - Brochure	0	0	(
29,117	32,318	37,000		Public Notices & Printing - Brochure ad inclusion efforts to reach the full community in different ways (example: radio, a bumps, specialized mailers, rec guide, banners,) as well as translation costs.	45,000	45,000	45,000
523	105	400	7540 Costs share	Employee Events d city-wide for employee training, materials, and events.	200	200	20
3,282	5,461	10,000	Professional	Travel & Education I development conferences and workshop fees including membership fees for ational Park and Recreation Association.	10,000	10,000	10,00
1,200	800	800	7610-05	Insurance - Liability	900	900	90
200	0	0	7610-10	Insurance - Property	0	0	
700	624	700	7620	Telecommunications	700	700	70
402	2,473	0	7660 Park Range	Materials & Supplies r supplies, moved with the staffing resources to the Police budget.	0	0	1
0	0	0	7680	Materials & Supplies - Donations	0	0	(

City of McMinnville Budget Document Report

2019 ACTUAL	2020 ACTUAL	2021 AMENDED BUDGET		Department : 17 - PARKS & RECREATION Section : 001 - ADMINISTRATION Program : N/A				2022 PROPOSED BUDGET	2022 APPROVED BUDGET	2022 ADOPTEI BUDGE
45,288	48,813	225,704	This line its center/libra	Professional Services em includes the audit, background checary/sr center project. This work could in ultant work.				95,200	95,200	95,200
			Descr	<u>iption</u>	<u>Units</u>	Amt/Unit	<u>Total</u>			
			Audit	Fee Allocation	1	700	700			
			Section	n 125 Admin Fee	1	50	50			
			City-w	ride Professional Services	1	100	100			
			MacPa	ac polling	1	50,000	50,000			
			Backg	round checks	1	450	450			
			MacPa	ac communication plan	1	20,000	20,000			
			MacPa	ac Consultation	1	23,900	23,900			
944	938	1,396		M & S Computer Charges naterials & supplies costs shared city-w	vide			1,281	1,281	1,281
1,200	1,200	2,040	7840-35	M & S Computer Charges - F	Parks & Rec Adm	inistration		14,040	14,040	14,040
			Descr	<u>iption</u>	<u>Units</u>	Amt/Unit	<u>Total</u>			
			Active	net annual maintenance	1	1,200	1,200			
			Office	365 licensing	1	240	240			
			When	ToWork software	1	600	600			
			Active	net Mobile App	1	12,000	12,000			
12,729	16,157	22,000		Community Events ncludes summer programming for spec n, etc.	ial, free, community	wide events,	Parks and	22,000	22,000	22,000
95,636	108,970	300,040		TOTAL MATER	RIALS AND SEI	RVICES		189,321	189,321	189,321
				CAPITAL OUTLAY						
0	106	0		Capital Outlay Computer Ch capital outlay costs shared city-wide	arges			141	141	141
0	106	0		TOTAL C	APITAL OUTLA	<u>AY</u>		141	141	141
255,382	279,347	473,695		TOTAL	REQUIREMENT	· ·		356,655	356,655	356,655

PARKS & RECREATION Aquatic Center

<u>Organization Set – Programs</u>	Organization Set#
 Administration 	01-17-087-501
 Swim Lessons 	01-17-087-621
 Fitness Programs 	01-17-087-626
· Pro Shop	01-17-087-632
· Classes & Programs	01-17-087-635

01 - GENERAL FUND

		01 - GENERAL FUND								
2019 ACTUAL	2020 ACTUAL	2021 AMENDED BUDGET	Department : 17 - PARKS & RECREATION Section : 087 - AQUATIC CENTER Program : 501 - ADMINISTRATION	2022 PROPOSED BUDGET	2022 APPROVED BUDGET	202 ADOPTI BUDGI				
			RESOURCES							
			CHARGES FOR SERVICES							
40,755	22,324	42,000	Admissions - Child/Student Aquatic Center daily child/student admission fees. 21-22: Estimating 6 months of a modified schedule due to covid safety measures and then 6 months of a post-covid schedule. Proposal is estimated based on revenue generated when open during the early July to mid-November 2020 modified program period plus an estimated 75% of normal revenue post-covid.	25,000	25,000	25,000				
48,700	36,377	49,500	5360-10 Admissions - Adult/Seniors Aquatic Center daily adult/senior admission fees. 21-22: Estimating 6 months of a modified schedule due to covid safety measures and then 6 months of a post-covid schedule. Proposal is estimated based on revenue generated when open during the early July to mid-November 2020 modified program period plus an estimated 75% of normal revenue post-covid.	40,000	40,000	40,000				
80,272	51,558	85,000	5370-05 Memberships - Family Aquatic Center 12, 6, and 3-month family memberships. 21-22: Estimating 6 months of a modified schedule due to covid safety measures and then 6 months of a post-covid schedule. Proposal is estimated based on revenue generated when open during the early July to mid-November 2020 modified program period plus an estimated 75% of normal revenue post-covid.	45,000	45,000	45,000				
113,967	81,529	110,000	5370-10 Memberships - Individual Aquatic Center 12, 6 and 3-month individual memberships. 21-22: Estimating 6 months of a modified schedule due to covid safety measures and then 6 months of a post-covid schedule. Proposal is estimated based on revenue generated when open during the early July to mid-November 2020 modified program period plus an estimated 75% of normal revenue post-covid.	75,000	75,000	75,000				
16,263	10,514	12,000	5380-05 Facility Rentals - Pool & Facility Aquatic Center facility rental fees received from private groups, public agencies, schools, businesses, and other organizations. 21-22: reasonable guess/estimate	7,500	7,500	7,500				
12,753	9,525	10,000	5380-10 Facility Rentals - McM Swim Club & McM High School Mac Swim Club (MSC) and Mac High School swim team reimbursement for lifeguard costs from meets/practices.	12,000	12,000	12,000				
			Budget Note: In addition, the MSC families purchase approximately \$25,000 in family and single memberships.							
			21-22: 21-22: reasonable guess/estimate based on annual contract with the MSC.							
3,175	2,550	3,000	5380-15 Facility Rentals - Lockers & Equipment 21-22: reasonable guess/estimate	1,500	1,500	1,500				
315,884	214,376	311,500	TOTAL CHARGES FOR SERVICES	206,000	206,000	206,000				
			MISCELLANEOUS							
0	0	0	6420 Donations - Parks & Recreation	0	0	(

City of McMinnville Budget Document Report

2019 ACTUAL	2020 ACTUAL	2021 AMENDED BUDGET		Department : 17 - PARKS & RECREATION Section : 087 - AQUATIC CENTER Program : 501 - ADMINISTRATION	2022 PROPOSED BUDGET	2022 APPROVED BUDGET	2022 ADOPTED BUDGE
1,072	471	295		Donations - Parks & Recreation - Scholarships that fund expenditure account 7680, Materials & Supplies-Donations. Donations im lesson scholarships (Ken Hill Scholarship Fund).	500	500	500
0	1,010	580	Donations	Donations - Parks & Recreation - Equipment that fund Aquatic Center expenditure account 7810, M&S Equipment-Donations. used to purchase Aquatic Center equipment.	580	580	580
0	33	200	6600	Other Income	100	100	100
1,073	1,514	1,075		TOTAL MISCELLANEOUS	1,180	1,180	1,180
316,956	215,890	312,575		TOTAL RESOURCES	207,180	207,180	207,180

01 - GENERAL FUND

2019 ACTUAL	2020 ACTUAL	2021 AMENDED BUDGET		Department : 17 - PARKS & RECREATION Section : 087 - AQUATIC CENTER Program : 501 - ADMINISTRATION	2022 PROPOSED BUDGET	2022 APPROVED BUDGET	2022 ADOPTE BUDGE
				REQUIREMENTS			
				PERSONNEL SERVICES			
257	-3,928	0	7000	Salaries & Wages	0	0	(
182,061	189,625	195,377	Recreation F	Salaries & Wages - Regular Full Time Program Manager - 1.00 FTE Program Supervisor - 1.00 FTE ye Specialist II - 1.00 FTE	191,744	191,744	191,74
26,787	31,368	29,761	7000-10 Recreation F	Salaries & Wages - Regular Part Time Program Coordinator II - 0.60 FTE	29,253	29,253	29,25
150,613	111,673	173,508		Salaries & Wages - Temporary Aquatics I, II, III - Lifeguard - 4.32 FTE Aquatics I, II, III - Office - 0.67 FTE	138,749	138,749	138,74
				nating 6 months of a modified schedule due to covid safety measures and then 6 post-covid schedule. Proposal is an estimated 75% of normal part-time staff			
549	296	250	7000-20	Salaries & Wages - Overtime	265	265	26
444	-657	0	7300	Fringe Benefits	0	0	
21,820	20,243	24,732	7300-05	Fringe Benefits - FICA - Social Security	21,780	21,780	21,78
5,103	4,734	5,785	7300-06	Fringe Benefits - FICA - Medicare	5,220	5,220	5,22
80,766	93,732	105,686	7300-15	Fringe Benefits - PERS - OPSRP - IAP	99,649	99,649	99,64
0	0	0	7300-16	Fringe Benefits - PERS Employer Incentive Program	0	0	
49,974	49,103	49,944	7300-20	Fringe Benefits - Medical Insurance	51,782	51,782	51,78
8,000	7,000	7,000	7300-22	Fringe Benefits - VEBA Plan	7,000	7,000	7,00
432	432	432	7300-25	Fringe Benefits - Life Insurance	432	432	43
1,114	1,159	1,186	7300-30	Fringe Benefits - Long Term Disability	1,174	1,174	1,17
10,326	12,612	14,761	7300-35	Fringe Benefits - Workers' Compensation Insurance	13,323	13,323	13,32
256	188	234	7300-37	Fringe Benefits - Workers' Benefit Fund	198	198	19
102	3,872	97	7300-40	Fringe Benefits - Unemployment	0	0	
0	0	50	7400-10	Fringe Benefits - Volunteers - Workers' Compensation Insurance	50	50	5
538,602	521,452	608,803		TOTAL PERSONNEL SERVICES	560,619	560,619	560,61
				MATERIALS AND SERVICES			
8,839	5,911	8,500	21-22: Estim	Credit Card Fees nating 6 months of a modified schedule due to covid safety measures and then 6 post-covid schedule.	4,500	4,500	4,500

City of McMinnville Budget Document Report

2019 ACTUAL	2020 ACTUAL	2021 AMENDED BUDGET		Department: 17 - PARKS & RECREATION Section: 087 - AQUATIC CENTER Program: 501 - ADMINISTRATION	2022 PROPOSED BUDGET	2022 APPROVED BUDGET	2022 ADOPTEI BUDGE
0	76	100	and inocula	Training ederal law mandates lifeguard and first aid providers must be provided training tions against hepatitis B viruses; additional training is required due to changing and regulations.	100	100	100
497	378	500	7540 Costs share	Employee Events ed city-wide for employee training, materials, and events.	500	500	500
1,059	456	1,000	registration 21-22: Estin	Travel & Education -certification training for Aquatic Center lifeguards. May also include limited fees and other expenses associated with professional development workshop. nating 6 months of a modified schedule due to covid safety measures and then 6 post-covid schedule.	750	750	750
100,170	91,609	105,000	21-22: Estin	Electric & Natural Gas nating 6 months of a modified schedule due to covid safety measures and then 6 post-covid schedule.	82,500	82,500	82,500
4,100	4,200	4,400	7610-05	Insurance - Liability	6,100	6,100	6,100
6,700	7,300	8,600	7610-10	Insurance - Property	9,000	9,000	9,000
3,963	4,231	4,250	21-22: Estin	Telecommunications nating 6 months of a modified schedule due to covid safety measures and then 6 post-covid schedule.	3,750	3,750	3,750
32,745	26,574	35,720	7650-10 Janitorial - Services 21-22: Estimating 6 months of a modified schedule due to covid safety measures and then 6 months of a post-covid schedule.		20,000	20,000	20,000
4,130	4,563	5,500		Janitorial - Supplies nating 6 months of a modified schedule due to covid safety measures and then 6 post-covid schedule.	3,000	3,000	3,000
1,514	437	1,750	7660-05	Materials & Supplies - Office Supplies	1,250	1,250	1,250
0	0	295	7680 Funded by I Center swin	Materials & Supplies - Donations revenue account 6420-05, Donations-Parks & Recreation-Scholarships. Aquatic n lesson scholarships (Ken Hill Scholarship Fund).	0	0	0
13,571	8,461	13,000	Chemicals used chlorine, can thiosulfate. 21-22: Estin	Chemicals used to sanitize, oxidize, and test pool water as prescribed by state code; i.e., rbon dioxide, sodium bicarbonate, soda ash, calcium carbonate, and sodium nating 6 months of a modified schedule due to covid safety measures and then 6 post-covid schedule.	10,000	10,000	10,000
70,141	79,916	60,000	7720 General day plumbing ar 21-22: Estin	Repairs & Maintenance y to day repairs and maintenance of the AC building including hvac, electrical, nd mechanical systems. nating 6 months of a modified schedule due to covid safety measures and then 6 post-covid schedule.	40,000	40,000	40,000

2019	2020	2021		Department : 17 - PARKS)N		2022	2022	2022
ACTUAL	ACTUAL	AMENDED Section: 087 - AQUATIC CENTER					PROPOSED	APPROVED	ADOPTE	
		BUDGET		Program : 501 - ADMINIS	TRATION			BUDGET	BUDGET	BUDGET
1,021	866	1,300	7750	Professional Services				1,600	1,600	1,60
			<u>Descrip</u>	<u>tion</u>	<u>Units</u>	Amt/Unit	<u>Total</u>			
				ee Allocation	1	1,400	1,400			
			City-wio	le Professional Services	1	200	200			
13,782	14,294	15,500	21-22: Estim	Maintenance & Rental Contra nating 6 months of a modified schedule post-covid schedule.		y measures ar	nd then 6	12,000	12,000	12,00
0	0	0	7800	M & S Equipment				0	0	
105	29	500	7800-03 Miscellaneo	M & S Equipment - Office us office equipment such as tables, cha	airs and advertising	g screens.		250	250	25
0	0	0	7800-36	M & S Equipment - Weight Ro	om			0	0	
0	1,010	580	7810	M & S Equipment - Donations	;			0	0	
	,		Donations u 10, Donation	sed to purchase Aquatic Center equipnns-Parks & Recreation-Equipment.	nent. Funded by re	evenue accour	nt 6420-			
4,722	4,690	6,982		M & S Computer Charges aterials & supplies costs shared city-wid	de			6,403	6,403	6,40
5,442	5,047	4,420	7840-40	M & S Computer Charges - Ac	quatic Center			5,420	5,420	5,42
			Descrip	<u>tion</u>	<u>Units</u>	Amt/Unit	<u>Total</u>			
			Activen	et peripherals	1	1,000	1,000			
				et annual maintenance	1	1,200	1,200			
				65 licensing	3	240	720			
				computer replacement	1	2,500	2,500			
2,178	5,368	4,000		Recreation Program Expense general recreation program supplies.	S			4,000	4,000	4,00
274,676	265,414	281,897		TOTAL MATER	IALS AND SE	RVICES		211,123	211,123	211,12
				CAPITAL OUTLAY						
0	0	0		Equipment h swimming pools.				25,000	25,000	25,00
0	531	0	8750 I.S. Fund ca	Capital Outlay Computer Cha pital outlay costs shared city-wide	rges			706	706	70
0	531	0	TOTAL CAPITAL OUTLAY			25,706	25,706	25,70		
813,279	787,398	890,700			EQUIREMENT			797,448	797,448	797,44

2019 ACTUAL	2020 ACTUAL	2021 AMENDED BUDGET	Department : 17 - PARKS & RECREATION Section : 087 - AQUATIC CENTER Program : 621 - SWIM LESSONS	2022 PROPOSED BUDGET	2022 APPROVED BUDGET	2022 ADOPTEI BUDGE
			RESOURCES			
			CHARGES FOR SERVICES			
100,461	40,106	100,000	Registration Fees Aquatic Center - Swim Lessons 21-22: Estimating 6 months of a modified schedule due to covid safety measures and then months of a post-covid schedule. Proposal is estimated based on revenue generated when open during the early July to mid-November 2020 modified program period plus an estimat 75% of normal revenue post-covid.		60,000	60,000
100,461	40,106	100,000	TOTAL CHARGES FOR SERVICES	60,000	60,000	60,000
100,461	40,106	100,000	TOTAL RESOURCES	60,000	60,000	60,000

2040	2020	2021		Department : 17 DADKS & DECDEATION	2022	2022	2022
2019 ACTUAL	2020 ACTUAL	AMENDED		Department : 17 - PARKS & RECREATION Section : 087 - AQUATIC CENTER	2022 PROPOSED	2022 APPROVED	ADOPTE
		BUDGET		Program : 621 - SWIM LESSONS	BUDGET	BUDGET	BUDGE
				REQUIREMENTS			
				PERSONNEL SERVICES			
22,643	15,682	25,496		Salaries & Wages - Temporary Aquatics I, II, III - 0.75 FTE	20,494	20,494	20,494
			21-22: Estim months of a hours.	nating 6 months of a modified schedule due to covid safety measures and then 6 post-covid schedule. Proposal is an estimated 75% of normal part-time staff			
1,404	972	1,584	7300-05	Fringe Benefits - FICA - Social Security	1,241	1,241	1,241
328	227	369	7300-06	Fringe Benefits - FICA - Medicare	296	296	296
1,466	2,151	3,376	7300-15	Fringe Benefits - PERS - OPSRP - IAP	2,920	2,920	2,920
0	0	0	7300-16	Fringe Benefits - PERS Employer Incentive Program	0	0	0
0	0	943	7300-35	Fringe Benefits - Workers' Compensation Insurance	758	758	758
27	16	21	7300-37	Fringe Benefits - Workers' Benefit Fund	16	16	16
25,868	19,048	31,789		TOTAL PERSONNEL SERVICES	25,725	25,725	25,725
				MATERIALS AND SERVICES			
695	368	850	Swimming le devices).	Recreation Program Expenses esson supplies (i.e. candy, lesson toys, masks, snorkels & fins, personal flotation	500	500	500
695	368	850	21-22: reaso	nable guess/estimate TOTAL MATERIALS AND SERVICES	500	500	500
26,563	19,416	32,639		TOTAL REQUIREMENTS	26,225	26,225	26,225

2019 ACTUAL	2020 ACTUAL			2022 PROPOSED BUDGET	2022 APPROVED BUDGET	2022 ADOPTED BUDGET
			RESOURCES			
			CHARGES FOR SERVICES			
2,426	0	0 5350	Registration Fees	0	0	0
2,426	0	0	TOTAL CHARGES FOR SERVICES	0	0	0
2,426	0	0	TOTAL RESOURCES	0	0	0

2019 ACTUAL	2020 ACTUAL	UAL AMENDE	D	Department : 17 - PARKS & RECREATION Section : 087 - AQUATIC CENTER	2022 PROPOSED BUDGET	2022 APPROVED	2022 ADOPTE
		BUDGE	Т	Program: 626 - FITNESS CLASSES		BUDGET	BUDGET
				REQUIREMENTS			
				PERSONNEL SERVICES			
11,234	5,786	,786 12,49	2 7000-15 Extra Help -	Salaries & Wages - Temporary Aquatics I, II, III - 0.30 FTE	10,001	10,001	10,001
				nating 6 months of a modified schedule due to covid safety measures and then 6 post-covid schedule. Proposal is an estimated 75% of normal part-time staff			
697	359	359 77	7300-05	Fringe Benefits - FICA - Social Security	604	604	604
163	84	84 18	2 7300-06	Fringe Benefits - FICA - Medicare	145	145	145
1,283	1,035	,035 1,65	7 7300-15	Fringe Benefits - PERS - OPSRP - IAP	1,426	1,426	1,426
0	0	0	7300-16	Fringe Benefits - PERS Employer Incentive Program	0	0	0
0	0	0 46	3 7300-35	Fringe Benefits - Workers' Compensation Insurance	370	370	370
12	5	5 1	7300-37	Fringe Benefits - Workers' Benefit Fund	9	9	9
13,388	7,269	269 15,57	3	TOTAL PERSONNEL SERVICES	12,555	12,555	12,555
				MATERIALS AND SERVICES			
775	707	707 1,50		Recreation Program Expenses gram supplies (i.e. exercise belts & hand weights). pnable guess/estimate	750	750	750
775	707	707 1,50)	TOTAL MATERIALS AND SERVICES	750	750	750
14,163	7,977	977 17,07	8	TOTAL REQUIREMENTS	13,305	13,305	13,305
775 14,163		•					

2019 ACTUAL	2020 ACTUAL	2021 AMENDED BUDGET	Department : 17 - PARKS & RECREATION Section : 087 - AQUATIC CENTER Program : 632 - PRO SHOP	2022 PROPOSED BUDGET	2022 APPROVED BUDGET	2022 ADOPTEI BUDGE
			RESOURCES			
	1		CHARGES FOR SERVICES			
7,175	5,695	8,000	10 Sales uatic Center revenues from sale of swim accessories, related merchandise achine contract22: reasonable guess/estimate	4,500 & vending	4,500	4,500
7,175	5,695	8,000	TOTAL CHARGES FOR SERVICES	4,500	4,500	4,500
7,175	5,695	5,695 8,000 TOTAL RESOURCES		4,500	4,500	4,500

2019 ACTUAL	2020 ACTUAL	2021 AMENDED BUDGET	Department : 17 - PARKS & RECREATION Section : 087 - AQUATIC CENTER Program : 632 - PRO SHOP	2022 PROPOSED BUDGET	2022 APPROVED BUDGET	2022 ADOPTEI BUDGE
			REQUIREMENTS			
			MATERIALS AND SERVICES			
1,881	3,589	4,000	7660 Materials & Supplies Retail goods purchased for sale to customers; i.e., goggles, caps, etc., in the Aquatic Center Swim Shop. 21-22: reasonable guess/estimate	2,000	2,000	2,000
1,881	3,589	4,000	TOTAL MATERIALS AND SERVICES	2,000	2,000	2,000
1,881	3,589	4,000	TOTAL REQUIREMENTS	2,000	2,000	2,000

2019 ACTUAL	2020 ACTUAL	2021 AMENDED BUDGET	Department : 17 - PARKS & RECREATION Section : 087 - AQUATIC CENTER Program : 635 - CLASSES & PROGRAMS	2022 PROPOSED BUDGET	2022 APPROVED BUDGET	2022 ADOPTED BUDGET
			RESOURCES			
			CHARGES FOR SERVICES			
1,120	955	1,000	Registration Fees Aquatic Center - Classes & Programs (Lifeguard Training) 1-22: reasonable guess/estimate	750	750	750
1,120	955	1,000	TOTAL CHARGES FOR SERVICES	<u>S</u> 750	750	750
1,120	955	1,000	TOTAL RESOURCES	750	750	750

2019 ACTUAL	2020 ACTUAL	2021 AMENDED		Department : 17 - PARKS & RECREATION Section : 087 - AQUATIC CENTER	2022 PROPOSED	2022 APPROVED	202: ADOPTE
		BUDGET		Program : 635 - CLASSES & PROGRAMS	BUDGET	BUDGET	BUDGE
				REQUIREMENTS			
				PERSONNEL SERVICES			
0	0	254		Salaries & Wages - Temporary Aquatics I, II, III - 0.01 FTE	272	272	272
0	0	15	7300-05	Fringe Benefits - FICA - Social Security	16	16	16
0	0	4	7300-06	Fringe Benefits - FICA - Medicare	4	4	4
0	0	35	7300-15	Fringe Benefits - PERS - OPSRP - IAP	40	40	40
0	0	0	7300-16	Fringe Benefits - PERS Employer Incentive Program	0	0	0
0	0	10	7300-35	Fringe Benefits - Workers' Compensation Insurance	10	10	10
0	0	0	7300-37	Fringe Benefits - Workers' Benefit Fund	0	0	0
0	0	318		TOTAL PERSONNEL SERVICES	342	342	342
				MATERIALS AND SERVICES			
236	319	500		Recreation Program Expenses raining Class materials.	500	500	500
236	319	500		TOTAL MATERIALS AND SERVICES	500	500	500
236	319	818		TOTAL REQUIREMENTS	842	842	842

PARKS & RECREATION Community Center & Rec Programs

<u> Organization Set – Programs</u>	Organization Set #
 Administration 	01-17-090-501
 Classes and Programs 	01-17-090-635
Tiny Tots	01-17-090-638
 Special Events 	01-17-090-641
• Summer Stars	01-17-090-644

			01 - GENERAL I OND			
2019 ACTUAL	2020 ACTUAL	2021 AMENDED BUDGET	Oction . 550 Commont i Center a Reo i Rockamo	2022 PROPOSED BUDGET	2022 APPROVED BUDGET	2022 ADOPTE BUDGE
			Program : 501 - ADMINISTRATION RESOURCES			
			<u>INTERGOVERNMENTAL</u>			
0	0	0	4772 Oregon Alliance of YMCA	0	0	(
0	0	0	TOTAL INTERGOVERNMENTAL	0	0	(
			CHARGES FOR SERVICES			
40,691	27,257	40,000	5380-20 Facility Rentals - Meeting Rooms Community Center general meeting room rentals. Will not do reservations through FY 21, possibly 25% reservations from Jan-Jun 22.	15,000	15,000	15,000
23,762	15,438	20,000	5380-25 Facility Rentals - Auditorium Community Center auditorium rental for major events including theater, large banquets, major exhibits, dances, auctions, sports events, etc. Will not do reservations through FY 21, possibly 25% reservations from Jan-Jun 22.	10,000	10,000	10,000
2,165	3,591	3,000	5380-30 Facility Rentals - Kitchen Facilities Community Center flat-fee kitchen use fees generated from rental groups and revenue from contracted vendors. Will not do reservations through FY 21, possibly 25% reservations from Jan-Jun 22.	750	750	75
10,999	9,312	11,000	5380-35 Facility Rentals - Athletic Facilities Community Center athletic membership fees for locker room, track, racquetball, basketball, pickleball, and table tennis. Not opening shower program; 50% summer, 75% fall, 90% Winter/Spring 22	4,575	4,575	4,57
12,137	6,618	10,000	5380-40 Facility Rentals - Staff Fees Staff fees charged to user groups when the Community Center is rented beyond normal operating hours. Will not do reservations through FY 21, possibly 25% reservations from Jan-Jun 22.	2,500	2,500	2,50
246	0	200	5380-42 Facility Rentals - Contract Event Security Fees received from rental groups at the Community Center to cover the cost of contracted event security, when needed.	200	200	20
90,000	62,215	84,200	TOTAL CHARGES FOR SERVICES	33,025	33,025	33,02
			MISCELLANEOUS			
250	36	2,000	6420 Donations - Parks & Recreation	1,000	1,000	1,00
1,803	2,075	1,800	6600 Other Income Incidental revenue received at Community Center from copy machine, audio/visual equipment user fees, etc.	200	200	20
5,862	0	0	6600-05 Other Income - Workers' Comp Reimbursement	0	0	(
7,915	2,111	3,800	TOTAL MISCELLANEOUS	1,200	1,200	1,20
97,915	64,326	88,000	TOTAL RESOURCES	34,225	34,225	34,22

2019 ACTUAL	2020 ACTUAL	2021 AMENDED BUDGET		Department : 17 - PARKS & RECREATION Section : 090 - COMMUNITY CENTER & REC PROGRAMS Program : 501 - ADMINISTRATION	2022 PROPOSED BUDGET	2022 APPROVED BUDGET	2022 ADOPTEI BUDGE
				REQUIREMENTS			
				PERSONNEL SERVICES			
1,041	-407	0	7000	Salaries & Wages	0	0	0
73,653	110,103	117,659	Recreation F	Salaries & Wages - Regular Full Time Center Manager - 1.00 FTE Program Coordinator II - 0.20 FTE* Specialist - 1.00 FTE*	94,537	94,537	94,537
			*Positions w	ill be vacant until 1/1/22.			
49,504	53,597	72,123	7000-15	Salaries & Wages - Temporary Community Center - 2.03 FTE	54,557	54,557	54,557
1,301	70	0	7000-20	Salaries & Wages - Overtime	0	0	0
0	0	0	7000-37	Salaries & Wages - Medical Opt Out Incentive	0	0	0
486	380	0	7300	Fringe Benefits	0	0	0
7,577	9,860	11,767	7300-05	Fringe Benefits - FICA - Social Security	9,021	9,021	9,021
1,772	2,306	2,752	7300-06	Fringe Benefits - FICA - Medicare	2,161	2,161	2,161
18,179	36,860	41,123	7300-15	Fringe Benefits - PERS - OPSRP - IAP	35,239	35,239	35,239
0	0	0	7300-16	Fringe Benefits - PERS Employer Incentive Program	0	0	0
13,967	25,744	26,216	7300-20	Fringe Benefits - Medical Insurance	17,510	17,510	17,510
2,933	3,600	3,600	7300-22	Fringe Benefits - VEBA Plan	3,600	3,600	3,600
157	238	238	7300-25	Fringe Benefits - Life Insurance	172	172	172
421	606	648	7300-30	Fringe Benefits - Long Term Disability	520	520	520
1,338	2,510	2,382	7300-35	Fringe Benefits - Workers' Compensation Insurance	1,835	1,835	1,835
110	115	140	7300-37	Fringe Benefits - Workers' Benefit Fund	106	106	106
4,428	2,560	503	7300-40	Fringe Benefits - Unemployment	0	0	0
45	77	101	7400-10	Fringe Benefits - Volunteers - Workers' Compensation Insurance	101	101	101
176,912	248,217	279,252		TOTAL PERSONNEL SERVICES	219,359	219,359	219,359
				MATERIALS AND SERVICES			
10,263	7,662	10,500		Credit Card Fees r, 75% Fall, 90% Winter/Spring	8,000	8,000	8,000
324	205	300	7540 Costs share	Employee Events d city-wide for employee training, materials, and events.	300	300	300

2019 ACTUAL	2020 ACTUAL	2021 AMENDED BUDGET		Department : 17 - PARK Section : 090 - COMN Program : 501 - ADMINI	MUNITY CENTER 8		RAMS	2022 PROPOSED BUDGET	2022 APPROVED BUDGET	2022 ADOPTEI BUDGE
144	317	300		Travel & Education al development conferences and worksl and Parks Association and National Re			gon	300	300	300
68,381	73,898	70,000	7600	Electric & Natural Gas				75,000	75,000	75,000
4,900	5,000	5,600	7610-05	Insurance - Liability				5,700	5,700	5,700
15,800	17,100	20,000	7610-10	Insurance - Property				21,000	21,000	21,000
4,653	4,892	5,000	7620	Telecommunications				5,000	5,000	5,000
46,666	39,115	53,266	7650-10 Possible ex	Janitorial - Services penses due to opening late FY 21. FY2	22-Expectation that	we are open.		55,000	55,000	55,000
4,250	4,882	3,700	7650-15	Janitorial - Supplies				3,700	3,700	3,700
6,114	4,539	5,000	7660	Materials & Supplies				3,000	3,000	3,000
0	0	0	7660-25	Materials & Supplies - Grants	6			0	0	0
0	0	2,000	7680	Materials & Supplies - Donat	ions			1,000	1,000	1,000
27,558	56,631	53,491		Repairs & Maintenance nual maintenance and special projects.				40,000	40,000	40,000
767	670	1,000	7750	Professional Services				1,260	1,260	1,260
			Section	otion ee Allocation n 125 Admin Fee de Professional Services	<u>Units</u> 1 1 1	Amt/Unit 1,100 60 100	<u>Total</u> 1,100 60 100			
12,608	17,371	18,000	7790	Maintenance & Rental Contra	acts			18,000	18,000	18,000
0	0	3,000	7800 Misc. equip	M & S Equipment ment replacement				0	0	0
2,833	1,876	2,793		M & S Computer Charges aterials & supplies costs shared city-wi	ide			5,123	5,123	5,123
2,072	1,200	6,220	7840-45	M & S Computer Charges - C	community Cent	er		5,920	5,920	5,920
			Printe Activer	otion ement computers or replacement net annual maintenance 1365 licensing	<u>Units</u> 2 1 1 3	Amt/Unit 1,800 400 1,200 240	<u>Total</u> 3,600 400 1,200 720			
0	0	0	events requ	Recreation Program Expense ciated with event security provided by a lire additional security. Costs are recovenue account 5380-42, Facility Rentals-	a private agency whered through fees	en Communit	y Center	0	0	C
207,332	235,358	260,170		TOTAL MATER	IALS AND SEI	RVICES		248,303	248,303	248,303

				0. 0			
2019 ACTUAL	2020 ACTUAL	2021 AMENDED BUDGET		Department : 17 - PARKS & RECREATION Section : 090 - COMMUNITY CENTER & REC PROGRAMS Program : 501 - ADMINISTRATION	2022 PROPOSED BUDGET	2022 APPROVED BUDGET	2022 ADOPTED BUDGET
				CAPITAL OUTLAY			
0	0	1,750	8710 Roll-up Door	Equipment	10,000	10,000	10,000
0	213	0	8750 I.S. Fund cap	Capital Outlay Computer Charges ital outlay costs shared city-wide	565	565	565
0	213	1,750		TOTAL CAPITAL OUTLAY	10,565	10,565	10,565
384,244	483,788	541,172		TOTAL REQUIREMENTS	478,227	478,227	478,227

			5. <u>51.11.17.11.17.11</u>			
2019 ACTUAL	2020 ACTUAL	2021 AMENDED BUDGET	Department : 17 - PARKS & RECREATION Section : 090 - COMMUNITY CENTER & REC PROC Program : 635 - CLASSES & PROGRAMS	2022 GRAMS PROPOSED BUDGET	2022 APPROVED BUDGET	2022 ADOPTE BUDGE
			RESOURCES			
			CHARGES FOR SERVICES			
160,319	132,430	180,000	Registration Fees Immunity Center special interest programs and classes serving children and advenues are increasing due to program growth. 21 Basing on revenue that we brought in the fall 20. FY 22 50% Summer/75% Inter/Spring		100,000	100,000
-29	0	0	Registration Fees - Piano Known as Kids in Koncert, the piano program provides lessons for a few low-income children. If determined that family can pay portion of music lesson cost, fee is collected by the Parks & Rec department and passed on to the lesson provider.		0	0
160,290	132,430	180,000	TOTAL CHARGES FOR SERVICES	100,000	100,000	100,000
			MISCELLANEOUS			
0	0	0	6420-27 Donations - Parks & Recreation - Piano The Kids in Koncert piano program receives the majority of its funding from annual Koncert for Kids ticket sales and individual donations made via Yamhill County Cultural Coalition. Donations cover all direct expenses not covered by registration fees.		0	0
0	0	0	TOTAL MISCELLANEOUS	0	0	0
160,290	132,430	180,000	TOTAL RESOURCES	100,000	100,000	100,000

2020 ACTUAL	2021 AMENDED BUDGET		Department : 17 - PARKS & RECREATION Section : 090 - COMMUNITY CENTER & REC PROGRAMS Program : 635 - CLASSES & PROGRAMS	2022 PROPOSED BUDGET	2022 APPROVED BUDGET	2022 ADOPTED BUDGET
			REQUIREMENTS			
			PERSONNEL SERVICES			
36,031	68,596		Salaries & Wages - Temporary rograms Labor - 1.29 FTE	45,696	45,696	45,696
2,234	4,253	7300-05	Fringe Benefits - FICA - Social Security	2,765	2,765	2,765
522	995	7300-06	Fringe Benefits - FICA - Medicare	663	663	663
7,828	18,405	7300-15	Fringe Benefits - PERS - OPSRP - IAP	13,275	13,275	13,275
0	0	7300-16	Fringe Benefits - PERS Employer Incentive Program	0	0	0
1,692	3,238	7300-35	Fringe Benefits - Workers' Compensation Insurance	2,157	2,157	2,157
10	44	7300-37	Fringe Benefits - Workers' Benefit Fund	30	30	30
48,317	95,531		TOTAL PERSONNEL SERVICES	64,586	64,586	64,586
			MATERIALS AND SERVICES			
28,565	38,000	Materials an and adults.	Materials and supplies consumed in recreational classes and programs offered for children and adults. Also includes fees paid to contract instructors.		28,500	28,500
28,565	38,000		TOTAL MATERIALS AND SERVICES	28,500	28,500	28,500
76,881	133,531		TOTAL REQUIREMENTS	93,086	93,086	93,086
	36,031 2,234 522 7,828 0 1,692 10 48,317 28,565	36,031 68,596 2,234 4,253 522 995 7,828 18,405 0 0 1,692 3,238 10 44 48,317 95,531 28,565 38,000	ACTUAL AMENDED BUDGET 36,031 68,596 7000-15 Classes & P 2,234 4,253 7300-05 522 995 7300-06 7,828 18,405 7300-15 0 0 7300-16 1,692 3,238 7300-35 10 44 7300-37 48,317 95,531 28,565 38,000 8130 Materials an and adults. FY 22 75% 1	ACTUAL AMENDED BUDGET Section: 090 - COMMUNITY CENTER & REC PROGRAMS Program: 635 - CLASSES & PROGRAMS REQUIREMENTS PERSONNEL SERVICES 36,031 68,596 7000-15 Salaries & Wages - Temporary Classes & Programs Labor - 1.29 FTE 2,234 4,253 7300-05 Fringe Benefits - FICA - Social Security 522 995 7300-06 Fringe Benefits - FICA - Medicare 7,828 18,405 7300-15 Fringe Benefits - PERS - OPSRP - IAP 0 0 7300-16 Fringe Benefits - PERS Employer Incentive Program 1,692 3,238 7300-35 Fringe Benefits - Workers' Compensation Insurance 10 44 7300-37 Fringe Benefits - Workers' Benefit Fund 48,317 95,531 TOTAL PERSONNEL SERVICES MATERIALS AND SERVICES 8130 Recreation Program Expenses Materials and supplies consumed in recreational classes and programs offered for children and adults. Also includes fees paid to contract instructors. FY 22 75% FY 21 expenditures TOTAL MATERIALS AND SERVICES	Section : 090 - COMMUNITY CENTER & REC PROGRAMS PROPOSED BUDGET	ACTUAL AMENDED BUDGET Section : 090 - COMMUNITY CENTER & REC PROGRAMS PROPOSED BUDGET

2019 ACTUAL	2020 ACTUAL	2021 AMENDED BUDGET	Department : 17 - PARKS & RECREATION Section : 090 - COMMUNITY CENTER & REC PROGRAMS Program : 638 - TINY TOTS	2022 PROPOSED BUDGET	2022 APPROVED BUDGET	2022 ADOPTED BUDGET
			RESOURCES			
	-		CHARGES FOR SERVICES			
6,914	5,303	T p	Registration Fees Finy Tot Indoor Playpark Program registration fees for pre-school aged children and their parents. Solution of typical revenues	3,000	3,000	3,000
6,914	5,303	7,250	TOTAL CHARGES FOR SERVICES	3,000	3,000	3,000
6,914	5,303	7,250	TOTAL RESOURCES	3,000	3,000	3,000

2019 ACTUAL	2020 ACTUAL	2021 AMENDED BUDGET	Department : 17 - PARKS & RECREATION Section : 090 - COMMUNITY CENTER & REC PROGRAMS Program : 638 - TINY TOTS	2022 PROPOSED BUDGET	2022 APPROVED BUDGET	2022 ADOPTED BUDGET
			REQUIREMENTS			
			MATERIALS AND SERVICES			
942	61	1,000	8130 Recreation Program Expenses Materials and supplies needed to support Tiny Tots Indoor Playpark.	200	200	200
942	61	1,000	TOTAL MATERIALS AND SERVICES	200	200	200
942	61	1,000	TOTAL REQUIREMENTS	200	200	200

			0. 01.11.11.11			
2019 ACTUAL	2020 ACTUAL	2021 AMENDED BUDGET	Department : 17 - PARKS & RECREATION Section : 090 - COMMUNITY CENTER & REC PROGRAMS Program : 641 - SPECIAL EVENTS	2022 PROPOSED BUDGET	2022 APPROVED BUDGET	2022 ADOPTED BUDGET
			RESOURCES			
			CHARGES FOR SERVICES			
679	12,266	11,000	S350 Registration Fees Community Center fees and other revenues received from annual community-wide special event fees; i.e., Alien Abduction Dash, and other major one-time programs, performing arts, and interactive exhibits directly sponsored by the Parks and Recreation Department. 20%	2,200	2,200	2,200
679	12,266	11,000	TOTAL CHARGES FOR SERVICES	2,200	2,200	2,200
679	12,266	11,000	TOTAL RESOURCES	2,200	2,200	2,200

2019 ACTUAL	2020 ACTUAL	2021 AMENDED BUDGET	Department : 17 - PARKS & RECREATION Section : 090 - COMMUNITY CENTER & REC PROGRAMS Program : 641 - SPECIAL EVENTS	2022 PROPOSED BUDGET	2022 APPROVED BUDGET	2022 ADOPTE BUDGE
			REQUIREMENTS			
			MATERIALS AND SERVICES			
5,780	3,781	6,000	8130 Recreation Program Expenses Expenses for major community events or department-sponsored special events including Alien Abduction Dash. 20%	1,200	1,200	1,200
5,780	3,781	6,000	TOTAL MATERIALS AND SERVICES	1,200	1,200	1,200
5,780	3,781	6,000	TOTAL REQUIREMENTS	1,200	1,200	1,200

2019 ACTUAL	2020 ACTUAL	2021 AMENDED BUDGET	Department : 17 - PARKS & RECREATION Section : 090 - COMMUNITY CENTER & REC PROGRAMS Program : 644 - SUMMER STARS	2022 PROPOSED BUDGET	2022 APPROVED BUDGET	2022 ADOPTED BUDGET
			RESOURCES			
			CHARGES FOR SERVICES			
84,157	76,345	99,000	5350 Registration Fees Summertime Arts Recreation & Sports (STARS) Program registration fees for elementary aged children.	60,000	60,000	60,000
84,157	76,345	99,000	TOTAL CHARGES FOR SERVICES	60,000	60,000	60,000
			MISCELLANEOUS			
0	12	0	6420-50 Donations - Parks & Recreation - STARS Donations	0	0	0
0	12	0	TOTAL MISCELLANEOUS	0	0	0
84,157	76,357	99,000	TOTAL RESOURCES	60,000	60,000	60,000

2019 ACTUAL	2020 ACTUAL	2021 AMENDED BUDGET		Department : 17 - PARKS & RECREATION Section : 090 - COMMUNITY CENTER & REC PROGRAMS Program : 644 - SUMMER STARS	2022 PROPOSED BUDGET	2022 APPROVED BUDGET	2022 ADOPTE BUDGE
				REQUIREMENTS			
40.570	40.700	0	7000 05	PERSONNEL SERVICES	7.544	7.544	7.544
18,578	18,726	U	7000-05 Recreation F	Salaries & Wages - Regular Full Time Program Manager - KOB - 0.25 FTE*	7,541	7,541	7,541
			*Position wil	l be vacant until 1/1/22.			
38,286	33,708	55,977	Site Director Assistant Sit	Salaries & Wages - Temporary Management Assistant - 0.19 FTE - 0.22 FTE te Director - 0.35 FTE Leadership - 1.18 FTE	59,522	59,522	59,522
0	7	0	7000-20	Salaries & Wages - Overtime	0	0	(
3,511	3,248	3,471	7300-05	Fringe Benefits - FICA - Social Security	4,057	4,057	4,057
821	760	812	7300-06	Fringe Benefits - FICA - Medicare	972	972	972
7,607	2,539	7,417	7300-15	Fringe Benefits - PERS - OPSRP - IAP	10,674	10,674	10,67
0	0	0	7300-16	Fringe Benefits - PERS Employer Incentive Program	0	0	(
1,641	438	0	7300-20	Fringe Benefits - Medical Insurance	2,724	2,724	2,724
250	0	0	7300-22	Fringe Benefits - VEBA Plan	750	750	750
27	7	0	7300-25	Fringe Benefits - Life Insurance	14	14	14
101	26	0	7300-30	Fringe Benefits - Long Term Disability	42	42	42
1,326	1,659	2,643	7300-35	Fringe Benefits - Workers' Compensation Insurance	2,904	2,904	2,904
51	34	45	7300-37	Fringe Benefits - Workers' Benefit Fund	48	48	48
0	2,999	97	7300-40	Fringe Benefits - Unemployment	0	0	(
72,199	64,151	70,462		TOTAL PERSONNEL SERVICES	89,248	89,248	89,248
				MATERIALS AND SERVICES			
0	104	0	7680 STARS Dor	Materials & Supplies - Donations nations funded through revenue account 6420-50,	0	0	(
11,209	9,952	13,000	Recreation p	Recreation Program Expenses program supplies for summer STARS. Also includes field trip bus and entry fee eded, staff shirts and participant t-shirts.	13,000	13,000	13,000
11,209	10,055	13,000		TOTAL MATERIALS AND SERVICES	13,000	13,000	13,000
	74,206	83,462			102,248	102,248	102,248

PARKS & RECREATION Kids on the Block

2019 ACTUAL	2020 ACTUAL	2021 AMENDED BUDGET	Department : 17 - PARKS & RECREATION Section : 093 - KIDS ON THE BLOCK Program : N/A	2022 PROPOSED BUDGET	2022 APPROVED BUDGET	2022 ADOPTEI BUDGE
			RESOURCES			
			INTERGOVERNMENTAL			
40,000	27,600	40,000	5020-17 McMinnville School Dist #40 - 21st Century Grant KOB may receive \$40k as a sub grantee from MSD #40's 21st CCLC grant.	40,000	40,000	40,000
40,000	27,600	40,000	TOTAL INTERGOVERNMENTAL	40,000	40,000	40,000
			CHARGES FOR SERVICES			
158,568	135,766	450,000	5350-05 Registration Fees - KOB - Elementary Kids on the Block After-School Program registration fees.	450,000	450,000	450,000
158,568	135,766	450,000	TOTAL CHARGES FOR SERVICES	450,000	450,000	450,000
			<u>MISCELLANEOUS</u>			
0	0	0	6420 Donations - Parks & Recreation Budget Note: Donations from sources other than Kids on the Block, Inc. earmarked for specific enrichment projects & programs.	2,150	2,150	2,150
0	0	0	6420-05 Donations - Parks & Recreation - Scholarships	0	0	0
33,844	44,366	55,737	6420-15 Donations - Parks & Recreation - KOB, Inc Elementary Kids On The Block, Inc. support of the day-to-day operations of the Kids on the Block After- School Program.	30,310	30,310	30,310
19,674	8,760	24,000	6420-20 Donations - Parks & Recreation - KOB, Inc Enrichment Kids On The Block, Inc. support of the day-to-day operations of the Kids on the Block After- School Program.	24,000	24,000	24,000
43,118	1,328	4,500	6420-25 Donations - Parks & Recreation - KOB, Inc Misc Kids On The Block, Inc. support of the day-to-day operations of the Kids on the Block After- School Program.	4,500	4,500	4,500
73	25	100	6600 Other Income Missed Payment fees	100	100	100
96,708	54,479	84,337	TOTAL MISCELLANEOUS	61,060	61,060	61,060
295,276	217,845	574,337	TOTAL RESOURCES	551,060	551,060	551,060

·	•			01 - GENERAL I OND			
2019 ACTUAL	2020 ACTUAL	2021 AMENDED BUDGET		Department : 17 - PARKS & RECREATION Section : 093 - KIDS ON THE BLOCK Program : N/A	2022 PROPOSED BUDGET	2022 APPROVED BUDGET	2022 ADOPTED BUDGET
				REQUIREMENTS			
				PERSONNEL SERVICES			
34	-504	0	7000	Salaries & Wages	0	0	0
55,733	56,177	66,154	7000-05 Recreation I	Salaries & Wages - Regular Full Time Program Manager - 0.75 FTE*	22,624	22,624	22,624
			*Position wil	ll be vacant until 1/1/22.			
147,356	129,193	303,125	Site Director Assistant Sit	Salaries & Wages - Temporary Management Assistant - 0.56 FTE r - 2.32 FTE te Director - 1.90 FTE Leadership - 5.71 FTE	323,496	323,496	323,496
0	7	0	7000-20	Salaries & Wages - Overtime	0	0	0
169	-380	0	7300	Fringe Benefits	0	0	0
12,548	11,484	22,896	7300-05	Fringe Benefits - FICA - Social Security	20,941	20,941	20,941
2,935	2,686	5,354	7300-06	Fringe Benefits - FICA - Medicare	5,020	5,020	5,020
21,183	20,249	64,436	7300-15	Fringe Benefits - PERS - OPSRP - IAP	52,669	52,669	52,669
0	0	0	7300-16	Fringe Benefits - PERS Employer Incentive Program	0	0	0
4,923	1,315	20,638	7300-20	Fringe Benefits - Medical Insurance	8,172	8,172	8,172
750	0	3,000	7300-22	Fringe Benefits - VEBA Plan	2,250	2,250	2,250
81	20	108	7300-25	Fringe Benefits - Life Insurance	40	40	40
304	78	364	7300-30	Fringe Benefits - Long Term Disability	124	124	124
1,909	1,861	4,616	7300-35	Fringe Benefits - Workers' Compensation Insurance	4,326	4,326	4,326
175	120	265	7300-37	Fringe Benefits - Workers' Benefit Fund	251	251	251
0	10,549	16,798	7300-40	Fringe Benefits - Unemployment	0	0	0
0	0	50	7400-10	Fringe Benefits - Volunteers - Workers' Compensation Insurance	50	50	50
248,101	232,856	507,804		TOTAL PERSONNEL SERVICES	439,963	439,963	439,963
				MATERIALS AND SERVICES			
6,457	6,715	8,000	7500	Credit Card Fees	8,000	8,000	8,000
213	79	200	7540 Costs share	Employee Events d city-wide for employee training, materials, and events.	200	200	200
800	700	600	7610-05	Insurance - Liability	900	900	900
563	925	575	7620	Telecommunications	575	575	575

2019 ACTUAL	2020 ACTUAL	2021 AMENDED BUDGET		Department : 17 - PARKS & RECREATION Section : 093 - KIDS ON THE BLOCK Program : N/A				2022 PROPOSED BUDGET	2022 APPROVED BUDGET	2022 ADOPTE BUDGE
99	27	50	7660-05	Materials & Supplies - Office Su	pplies			50	50	50
0	0	0	7680	Materials & Supplies - Donation	s			2,150	2,150	2,150
40,253	411	700	7750	Professional Services				1,200	1,200	1,200
			Descrip	<u>tion</u>	<u>Units</u>	Amt/Unit	<u>Total</u>			
			Audit Fe	ee Allocation	1	1,100	1,100			
			City-wic	le Professional Services	1	100	100			
1,889	1,876	2,793		M & S Computer Charges aterials & supplies costs shared city-wide				2,561	2,561	2,561
1,435	1,200	4,440	7840-50	M & S Computer Charges - Kids	on the Block	(1,440	1,440	1,440
			Descrip	tion	<u>Units</u>	Amt/Unit	<u>Total</u>			
			Activen	et annual maintenance	1	1,200	1,200			
			Office 3	65 annual licensing	1	240	240			
8,868	7,847	10,000	Arts and cra support supplied trips ma	Recreation Program Expenses fts materials, sports and games equipmer plies for KOB After-School Program. Som ay also be included. packs to schools.				10,000	10,000	10,000
19,674	8,760	24,000	science, visi	·				24,000	24,000	24,000
3,118	1,328	50,000	8130-40 Kids on the	Recreation Program Expenses Block expenses for miscellaneous program				50,000	50,000	50,000
5,564	0	5,000		Recreation Program Expenses ege Work Study Program provides funding e students work as program staff.		B leadership o	costs	5,000	5,000	5,000
			Budget Note College.	e: Budget amount represents the City's s	hare of this joint	program with	Linfield			
88,931	29,867	106,358		TOTAL MATERIA	LS AND SEI	RVICES		106,076	106,076	106,076
				CAPITAL OUTLAY						
0	213	0	8750 I.S. Fund ca	Capital Outlay Computer Charg pital outlay costs shared city-wide	es			283	283	283
0	213	0		TOTAL CAPITAL OUTLAY				283	283	283
37,032	262,935	614,162		TOTAL REG		·o		546,322	546,322	546,322

PARKS & RECREATION Recreational Sports

<u> Organization Set – Programs</u>	Organization Set #
 Administration 	01-17-096-501
 Adult Sports 	01-17-096-647
 Youth Soccer 	01-17-096-650
 Youth Basketball 	01-17-096-653
 Youth Baseball/Softball 	01-17-096-656
 Youth Sports Camps 	01-17-096-659
Youth BasketballYouth Baseball/Softball	01-17-096-656

2019	2020	2021	Department : 17 - PARKS & RECREATION	2022	2022	202	
CTUAL	ACTUAL	AMENDED	Section: 096 - RECREATIONAL SPORTS	OI OIL IO	APPROVED	ADOPTE	
		BUDGET	Program: 501 - ADMINISTRATION	BUDGET	BUDGET	BUDGET	
			RESOURCES				
			CHARGES FOR SERVICES				
2,490	550	2,500	Facility Rentals - Field Rentals Fees collected from soccer, baseball, softball field-use rentals at Dancer and Discovery Meadows Parks. Facility use fees charged to leagues and event sponsors who are independent of Park and Recreation sponsored programs. FY 22 at 75% of FY 19 Actual (Covid reduction) possible fee increase offset by soccer clubs using high school facilities. FY 21 Est 20% on possible rentals May/June	1,900	1,900	1,900	
2,490	550	2,500	TOTAL CHARGES FOR SERVICES	1,900	1,900	1,900	
2,490	550	2,500	TOTAL RESOURCES	1,900	1,900	1,900	

•	•			01 - GLINEKAL I OND			
2019 ACTUAL	2020 ACTUAL	2021 AMENDED BUDGET		Department: 17 - PARKS & RECREATION Section: 096 - RECREATIONAL SPORTS Program: 501 - ADMINISTRATION	2022 PROPOSED BUDGET	2022 APPROVED BUDGET	2022 ADOPTED BUDGET
				REQUIREMENTS			
				PERSONNEL SERVICES			
-1	-1,605	0	7000	Salaries & Wages	0	0	0
77,754	79,680	81,102	7000-05 Recreation I	Salaries & Wages - Regular Full Time Program Manager - 1.00 FTE	81,559	81,559	81,559
9,136	4,982	24,452		Salaries & Wages - Temporary Management Assistant - 0.40 FTE sistant - 0.44 FTE	26,301	26,301	26,301
0	0	0	7000-20	Salaries & Wages - Overtime	0	0	0
190	-234	0	7300	Fringe Benefits	0	0	0
5,212	5,111	6,544	7300-05	Fringe Benefits - FICA - Social Security	6,525	6,525	6,525
1,219	1,195	1,531	7300-06	Fringe Benefits - FICA - Medicare	1,565	1,565	1,565
23,564	29,099	32,996	7300-15	Fringe Benefits - PERS - OPSRP - IAP	33,198	33,198	33,198
0	0	0	7300-16	Fringe Benefits - PERS Employer Incentive Program	0	0	0
13,660	14,692	14,958	7300-20	Fringe Benefits - Medical Insurance	15,528	15,528	15,528
2,000	2,000	2,000	7300-22	Fringe Benefits - VEBA Plan	2,000	2,000	2,000
108	108	108	7300-25	Fringe Benefits - Life Insurance	108	108	108
405	415	422	7300-30	Fringe Benefits - Long Term Disability	424	424	424
2,267	1,845	1,203	7300-35	Fringe Benefits - Workers' Compensation Insurance	1,230	1,230	1,230
33	24	42	7300-37	Fringe Benefits - Workers' Benefit Fund	42	42	42
43	340	206	7300-40	Fringe Benefits - Unemployment	0	0	0
3,262	1,538	3,401	7400-10	Fringe Benefits - Volunteers - Workers' Compensation Insurance	3,401	3,401	3,401
138,850	139,191	168,965		TOTAL PERSONNEL SERVICES	171,881	171,881	171,881
				MATERIALS AND SERVICES			
3,868	3,523	5,200		Credit Card Fees t 60% (Yth soc, baseball/softball, adult softball in spring/summer 21) % of FY 21 (Covid reduction)	4,700	4,700	4,700
225	105	200	7540 Costs share	Employee Events d city-wide for employee training, materials, and events.	200	200	200
134	0	300	7550 Professiona	Travel & Education I memberships and miscellaneous workshops.	300	300	300
549	207	300	7590	Fuel - Vehicle & Equipment	300	300	300

2019 ACTUAL	2020 ACTUAL	2021 AMENDED BUDGET		Department : 17 - PARK Section : 096 - RECR Program : 501 - ADMIN I	EATIONAL SPOR			2022 PROPOSED BUDGET	2022 APPROVED BUDGET	2022 ADOPTED BUDGET
1,100	1,000	1,200	7610-05	Insurance - Liability				1,300	1,300	1,300
200	200	200	7610-10	Insurance - Property				200	200	200
1,950	1,627	1,800	7620	Telecommunications				1,800	1,800	1,800
29	18	50	7660-05	Materials & Supplies - Office	Supplies			50	50	50
452	387	500	7750	Professional Services				650	650	650
			<u>Descrip</u>	<u>tion</u>	<u>Units</u>	Amt/Unit	<u>Total</u>			
			Audit Fe	ee Allocation	1	500	500			
			Section	125 Admin Fee	1	50	50			
			City-wic	de Professional Services	1	100	100			
0	0	0	7800	M & S Equipment				0	0	0
1,889	1,935	2,793	7840 I.S. Fund ma	M & S Computer Charges aterials & supplies costs shared city-w	ide			2,561	2,561	2,561
2,358	1,200	3,640	7840-55	M & S Computer Charges - R	Recreational Spo	orts		1,440	1,440	1,440
			Descrip	<u>tion</u>	<u>Units</u>	Amt/Unit	<u>Total</u>			
			Activen	et annual maintenance	1	1,200	1,200			
			Office 3	65 licensing	1	240	240			
0	0	0	8130-15	Recreation Program Expens	es - Concession	s		0	0	0
12,754	10,203	16,183		TOTAL MATER	RIALS AND SE	RVICES		13,501	13,501	13,501
				CAPITAL OUTLAY						
0	213	0	8750 I.S. Fund ca	Capital Outlay Computer Chapital outlay costs shared city-wide	arges			283	283	283
0	213	0		TOTAL C	APITAL OUTL	AY		283	283	283
151,604	149,607	185,148		TOTAL F	REQUIREMENT	rs		185,665	185,665	185,665

2019 ACTUAL	2020 ACTUAL	2021 AMENDED BUDGET		Department : 17 - PARKS & RECREATION Section : 096 - RECREATIONAL SPORTS Program : 647 - ADULT SPORTS	2022 PROPOSED BUDGET	2022 APPROVED BUDGET	2022 ADOPTE BUDGE		
				RESOURCES					
				CHARGES FOR SERVICES					
18,489	8,750	17,000	Adult Spo FY 21 Est FY 22 - N	Registration Fees nal Sports registration fees from teams and/or participants in a variety of year-round orts leagues and programs. t-YTD plus 30% of Coed Softball (3 weeks in June) o Fall Coed VB, 90% of FY '20 for winter/spring/summer. Assuming schools will be le in fall of '21 but available beginning Jan '22.	14,000	14,000	14,000		
18,489	8,750	17,000		TOTAL CHARGES FOR SERVICES	14,000	14,000	14,000		
18,489	8,750	17,000		TOTAL RESOURCES	14,000	14,000	14,000		

2019 ACTUAL	2020 ACTUAL	2021 AMENDED BUDGET		Department : 17 - PARKS & RECREATION Section : 096 - RECREATIONAL SPORTS Program : 647 - ADULT SPORTS	2022 PROPOSED BUDGET	2022 APPROVED BUDGET	2022 ADOPTE BUDGE
				REQUIREMENTS			
				PERSONNEL SERVICES			
4,610	3,118	5,399	7000-15 Program Ass	Salaries & Wages - Temporary sistant - 0.15 FTE	4,599	4,599	4,599
286	193	334	7300-05	Fringe Benefits - FICA - Social Security	278	278	278
67	45	78	7300-06	Fringe Benefits - FICA - Medicare	67	67	67
207	116	716	7300-15	Fringe Benefits - PERS - OPSRP - IAP	655	655	655
0	0	0	7300-16	Fringe Benefits - PERS Employer Incentive Program	0	0	0
0	0	61	7300-35	Fringe Benefits - Workers' Compensation Insurance	52	52	52
5	3	5	7300-37	Fringe Benefits - Workers' Benefit Fund	3	3	3
5,175	3,475	6,593		TOTAL PERSONNEL SERVICES	5,654	5,654	5,654
				MATERIALS AND SERVICES			
9,897	4,083	12,000	Sports official Sports Program FY 21- Coed due to Covid	Softball is the only Adult Sport to run this year. Portopotty fees nearly doubled	13,350	13,350	13,350
9,897	4,083	12,000	-	TOTAL MATERIALS AND SERVICES	13,350	13,350	13,350
15,073	7,558	18,593		TOTAL REQUIREMENTS	19,004	19,004	19,004

2019 ACTUAL	2020 ACTUAL	2021 AMENDED BUDGET		Department : 17 - PARKS & RECREATION Section : 096 - RECREATIONAL SPORTS Program : 650 - YOUTH SOCCER	2022 PROPOSED BUDGET	2022 APPROVED BUDGET	2022 ADOPTED BUDGET	
				RESOURCES				
				CHARGES FOR SERVICES				
88,520	56,220	94,000	Recreational needed soc FY 21 Est -	Registration Fees al Sports registration fees for fall and spring Youth Soccer seasons. \$7000 goes to core field maintenance improvements (matched by park maintenance). YTD plus 80% for spring, based on 2019 Actuals (\$45,000). 6 Based on 2019 actuals	80,000	80,000	80,000	
158	0	300	Soccer con FY 21 - No	Facility Rentals - Concessions cessionaire profit sharing with City. concessions due to Covid concessions for Fall '21. \$150 for Spring '22.	150	150	150	
88,678	56,220	94,300		TOTAL CHARGES FOR SERVICES	80,150	80,150	80,150	
88,678	56,220	94,300		TOTAL RESOURCES	80,150	80,150	80,150	

			OI GENERALI GND			
2020 ACTUAL	2021 AMENDED BUDGET		Department : 17 - PARKS & RECREATION Section : 096 - RECREATIONAL SPORTS Program : 650 - YOUTH SOCCER	2022 PROPOSED BUDGET	2022 APPROVED BUDGET	2022 ADOPTEI BUDGE
			REQUIREMENTS			
			PERSONNEL SERVICES			
13,358	23,867	Program Ass		26,049	26,049	26,049
		FY 21 Est - Y	TD plus 50% of hours from FY21 Amended Budget.			
0	0	7000-20	Salaries & Wages - Overtime	0	0	0
828	1,480	7300-05	Fringe Benefits - FICA - Social Security	1,575	1,575	1,575
194	346	7300-06	Fringe Benefits - FICA - Medicare	377	377	377
743	3,162	7300-15	Fringe Benefits - PERS - OPSRP - IAP	3,713	3,713	3,713
0	0	7300-16	Fringe Benefits - PERS Employer Incentive Program	0	0	0
0	897	7300-35	Fringe Benefits - Workers' Compensation Insurance	972	972	972
14	21	7300-37	Fringe Benefits - Workers' Benefit Fund	21	21	21
15,137	29,773		TOTAL PERSONNEL SERVICES	32,707	32,707	32,707
			MATERIALS AND SERVICES			
30,105	30,000	Soccer equip \$7000 to cove FY 21 - \$700 2020? Other Portopotty cle FY 22 - Porto	er additional field maintenance. O additional field maintenance not being spent, due to diminished field use in expenses (shirts, balls, paint) incurred in anticipation of programs running. eaning fees nearly triple. Opotty fees nearly triple for Fall 2022. 25% decrease in supplies (unused	29,600	29,600	29,600
30,105	30,000		TOTAL MATERIALS AND SERVICES	29,600	29,600	29,600
45,242	59,773		TOTAL REQUIREMENTS	62,307	62,307	62,307
	0 828 194 743 0 0 14 15,137 30,105	ACTUAL AMENDED BUDGET 13,358 23,867 0 0 828 1,480 194 346 743 3,162 0 0 0 897 14 21 15,137 29,773 30,105 30,000	ACTUAL AMENDED BUDGET 13,358 23,867 7000-15 Program Ass Recreation P Increase reflicitly FY 21 Est - N FY 22 - Adde 0 0 7000-20 828 1,480 7300-05 194 346 7300-06 743 3,162 7300-15 0 0 7300-16 0 897 7300-35 14 21 7300-37 15,137 29,773 30,105 30,000 8130 Soccer equip \$7000 to cove FY 21 - \$700 2020? Other Portopotty clearly	ACTUAL AMENDED BUDGET Section: 096 - RECREATIONAL SPORTS Program: 650 - YOUTH SOCCER REQUIREMENTS PERSONNEL SERVICES 13,358 23,867 7000-15 Salaries & Wages - Temporary Program Assistant - 0.24 FTE Recreation Program Labor - 0.70 FTE Increase reflects minimum wage and merit increases. FY 21 Est - YTD plus 50% of hours from FY21 Amended Budget. FY 22 - Added hours for Covid requirements offset possible program participation decreases. 0 0 7000-20 Salaries & Wages - Overtime 828 1,480 7300-05 Fringe Benefits - FICA - Social Security 194 346 7300-06 Fringe Benefits - FICA - Medicare 743 3,162 7300-15 Fringe Benefits - PERS - OPSRP - IAP 0 0 7300-16 Fringe Benefits - PERS Employer Incentive Program 0 897 7300-35 Fringe Benefits - Workers' Compensation Insurance 14 21 7300-37 Fringe Benefits - Workers' Benefit Fund 15,137 29,773 TOTAL PERSONNEL SERVICES MATERIALS AND SERVICES MATERIALS AND SERVICES Soccer equipment, team t-shirts, field supplies, and printing, etc. \$7000 to cover additional field maintenance. FY 21 - \$7000 additional field maintenance not being spent, due to diminished field use in 2020? Other expenses (shirts, balls, paint) incurred in anticipation of programs running. Portopotty cleaning fees nearly triple FY 22 - Portopotty fees nearly triple for Fall 2022. 25% decrease in supplies (unused inventory from FY 21).	ACTUAL AMENDED BUDGET Program: s50 - YOUTH SOCCER PROPOSED BUDGET	Section : 096 - RECREATIONAL SPORTS PROPOSED BUDGET

2019 ACTUAL	2020 ACTUAL	2021 AMENDED BUDGET	Department : 17 - PARKS & RECREATION Section : 096 - RECREATIONAL SPORTS Program : 653 - YOUTH BASKETBALL	2022 PROPOSED BUDGET	2022 APPROVED BUDGET	2022 ADOPTEI BUDGE
			RESOURCES			
			CHARGES FOR SERVICES			
17,547	23,430		Registration Fees Recreational Sports registration fees or Youth Basketball. FY 21Est - no revenue, program did not run (Covid) FY 22 - 75% of FY20 actual	17,500	17,500	17,500
17,547	23,430	20,000	TOTAL CHARGES FOR SERVICES	17,500	17,500	17,500
17,547	23,430	20,000	TOTAL RESOURCES	17,500	17,500	17,500

2019 ACTUAL	2020 ACTUAL	2021 AMENDED BUDGET		Department: 17 - PARKS & RECREATION Section: 096 - RECREATIONAL SPORTS Program: 653 - YOUTH BASKETBALL	2022 PROPOSED BUDGET	2022 APPROVED BUDGET	2022 ADOPTEI BUDGE
				REQUIREMENTS			
				PERSONNEL SERVICES			
7,188	9,154	11,149	Program Ass	Salaries & Wages - Temporary sistant - 0.09 FTE Program Labor - 0.15 FTE	6,901	6,901	6,901
			FY 21 Est - ` FY 22 -75%	YTD (program met for one week, then cancelled due to Covid) of FY 20.			
0	0	0	7000-20	Salaries & Wages - Overtime	0	0	0
446	568	691	7300-05	Fringe Benefits - FICA - Social Security	417	417	417
104	133	161	7300-06	Fringe Benefits - FICA - Medicare	100	100	100
511	558	1,477	7300-15	Fringe Benefits - PERS - OPSRP - IAP	983	983	983
0	0	0	7300-16	Fringe Benefits - PERS Employer Incentive Program	0	0	0
0	0	365	7300-35	Fringe Benefits - Workers' Compensation Insurance	227	227	227
9	10	10	7300-37	Fringe Benefits - Workers' Benefit Fund	6	6	6
8,257	10,422	13,853		TOTAL PERSONNEL SERVICES	8,634	8,634	8,634
				MATERIALS AND SERVICES			
2,356	2,256	3,000	T-shirts, bas	Recreation Program Expenses sketballs, printing, and other supplies related to the Youth Basketball Program. YTD, program did not run (Covid)	2,500	2,500	2,500
2,356	2,256	3,000		TOTAL MATERIALS AND SERVICES	2,500	2,500	2,500
10,613	12,678	16,853		TOTAL REQUIREMENTS	11,134	11,134	11,134

			OI GENERALE I GND				
2019 ACTUAL	2020 ACTUAL	2021 AMENDED BUDGET	Department : 17 - PARKS & RECREATION Section : 096 - RECREATIONAL SPORTS Program : 656 - YOUTH BASEBALL/SOFTBALL	2022 PROPOSED BUDGET	2022 APPROVED BUDGET	2022 ADOPTED BUDGET	
			RESOURCES				
			CHARGES FOR SERVICES				
56,914	681	55,000	Registration Fees Recreational Sports registration fees for Youth Baseball and Softball Programs. FY 21 Est - 80% of original budget (Covid concerns), fees split between FY21 and 22- season runs June and July. FY 22 - 90% of FY19 Actuals	51,000	51,000	51,000	
575	0	500	5380-55 Facility Rentals - Concessions Baseball/Softball concessionaire profit sharing with City. FY 21 Est - (no concessions due to Covid)	500	500	500	
57,489	681	55,500	TOTAL CHARGES FOR SERVICES	51,500	51,500	51,500	
			MISCELLANEOUS				
15,577	14,216	15,500	6420-35 Donations - Parks & Recreation - Base/Softball Sponsorships Youth Baseball and Softball Team sponsorships received to support baseball and softball programs for boys and girls, grades K-8. FY 21 Est - 50% of original budget. (Covid impacts for local businesses)	15,500	15,500	15,500	
6,149	1,086	3,000	6420-40 Donations - Parks & Recreation - Base/Softball Fundraisers Net income received from annual Youth Baseball and Softball Fundraiser. FY 21 Est - no revenue due to Covid	3,000	3,000	3,000	
21,727	15,302	18,500	TOTAL MISCELLANEOUS	18,500	18,500	18,500	
79,216	15,983	74,000	TOTAL RESOURCES	70,000	70,000	70,000	

2022 ADOPTE BUDGE	2022 APPROVED BUDGET	2022 PROPOSED BUDGET	Department: 17 - PARKS & RECREATION Section: 096 - RECREATIONAL SPORTS Program: 656 - YOUTH BASEBALL/SOFTBALL	2021 AMENDED BUDGET	2020 ACTUAL	2019 ACTUAL
			REQUIREMENTS			
			PERSONNEL SERVICES			
18,484	18,484	18,484	7000-15 Salaries & Wages - Temporary Program Assistant - 0.26 FTE Recreation Program Labor - 0.39 FTE	18,703	4,393	15,356
(0	0	7000-20 Salaries & Wages - Overtime	0	0	0
1,119	1,119	1,119	7300-05 Fringe Benefits - FICA - Social Security	1,160	272	952
268	268	268	7300-06 Fringe Benefits - FICA - Medicare	272	64	223
2,635	2,635	2,635	7300-15 Fringe Benefits - PERS - OPSRP - IAP	2,477	224	653
(0	0	7300-16 Fringe Benefits - PERS Employer Incentive Program	0	0	0
594	594	594	7300-35 Fringe Benefits - Workers' Compensation Insurance	607	0	0
15	15	15	7300-37 Fringe Benefits - Workers' Benefit Fund	16	5	18
23,115	23,115	23,115	TOTAL PERSONNEL SERVICES	23,235	4,958	17,202
			MATERIALS AND SERVICES			
15,500	15,500	15,500	7680 Materials & Supplies - Donations Baseball/Softball field improvements and other equipment purchased in support of the Youth Baseball/Softball Program funded by revenue account 6420-35, Donations-Parks & Recreation-Baseball & Softball Sponsorships. FY 21 Est - Balls/uniforms purchased FY20 carried over from cancelled season in 2020.	15,500	14,216	15,577
18,000	18,000	18,000	Recreation Program Expenses Youth baseball/softball related materials, supplies, and equipment necessary to sustain program operations for boys and girls 6-14 years. FY 21 Est - \$4460 for portable handwash stations and pop-up canopy (Covid - Cares Act). Increased fees for portopotties (Covid). Reduced expenses for equipment/supplies due to carry over from cancelled 2020 season. FY 22 - 90% of 2021 Amended	20,000	18,814	16,937
33,500	33,500	33,500	TOTAL MATERIALS AND SERVICES	35,500	33,029	32,514
56,615	56,615	56,615	TOTAL REQUIREMENTS	58,735	37,987	49,716

2019 ACTUAL	2020 ACTUAL	2021 AMENDED BUDGET		Department : 17 - PARKS & RECREATION Section : 096 - RECREATIONAL SPORTS Program : 659 - YOUTH SPORTS CAMPS	2022 PROPOSED BUDGET	2022 APPROVED BUDGET	2022 ADOPTED BUDGET
				RESOURCES			
				CHARGES FOR SERVICES			
580	654	750	Recreatio	Registration Fees onal Sports registration fees for several summer skill development youth sports and classes.	450	450	450
580	654	750		TOTAL CHARGES FOR SERVICES	450	450	450
580	654	750		TOTAL RESOURCES	450	450	450

2019 ACTUAL	2020 ACTUAL	2021 AMENDED BUDGET		Department : 17 - PARKS & RECREATION Section : 096 - RECREATIONAL SPORTS	2022 PROPOSED BUDGET	2022 APPROVED BUDGET	202
		BUDGET		Program: 659 - YOUTH SPORTS CAMPS	BUDGET	BUDGET	BUDGE
				REQUIREMENTS			
				PERSONNEL SERVICES			
0	0	49	7000-15 Recreation Pr	Salaries & Wages - Temporary rogram Labor - 0.01 FTE	50	50	50
0	0	3	7300-05	Fringe Benefits - FICA - Social Security	3	3	3
0	0	1	7300-06	Fringe Benefits - FICA - Medicare	1	1	1
0	0	6	7300-15	Fringe Benefits - PERS - OPSRP - IAP	8	8	8
0	0	0	7300-16	Fringe Benefits - PERS Employer Incentive Program	0	0	C
0	0	2	7300-35	Fringe Benefits - Workers' Compensation Insurance	2	2	2
0	0	0	7300-37	Fringe Benefits - Workers' Benefit Fund	0	0	C
0	0	61		TOTAL PERSONNEL SERVICES	64	64	64
				MATERIALS AND SERVICES			
0	0	50	8130 Incidental equ	Recreation Program Expenses uipment or supplies to support youth sports camps and classes as needed.	50	50	50
0	0	50		TOTAL MATERIALS AND SERVICES	50	50	50
0	0	111		TOTAL REQUIREMENTS	114	114	114

PARKS & RECREATION Senior Center

<u> Organization Set – Programs</u>	Organization Set #
 Administration 	01-17-099-501
 Classes and Programs 	01-17-099-635
 Special Events 	01-17-099-641
• Day Tours	01-17-099-665
 Overnight Tours 	01-17-099-668
 Wortman Park Café 	01-17-099-670

2019 ACTUAL	2020 ACTUAL	2021 AMENDED BUDGET	Department : 17 - PARKS & RECREATION Section : 099 - SENIOR CENTER Program : 501 - ADMINISTRATION	2022 PROPOSED BUDGET	2022 APPROVED BUDGET	2022 ADOPTE BUDGE
			RESOURCES			
			CHARGES FOR SERVICES			
11,609	7,220	13,000	5380-20 Facility Rentals - Meeting Rooms Estimated 50% of FY 2019 actual Senior Center meeting room rentals.	5,800	5,800	5,800
303	0	0	5380-30 Facility Rentals - Kitchen Facilities Senior Center kitchen facility rentals.	0	0	(
5,102	3,014	5,000	5380-40 Facility Rentals - Staff Fees Estimated 50% of FY 2019 actual Senior Center fees collected to off-set costs of Senior Center facility supervision for rental period beyond normal operating hours.	2,550	2,550	2,550
8,594	4,922	8,500	5380-45 Facility Rentals - Reception Facilities Estimated 50% of FY 2019 actual Senior Center main hall rentals.	4,300	4,300	4,300
3,600	0	0	5380-50 Facility Rentals - Meal Site Northwest Senior & Disabled Services moved to a new location March 28, 2019	0	0	(
730	424	300	5420 Newsletter Estimated 10% of FY 2019 actual; decreasing subscriptions as part of transition effort to P&R guide Senior Program subscription fees for monthly senior newsletter.	70	70	7
29,938	15,579	26,800	TOTAL CHARGES FOR SERVICES	12,720	12,720	12,72
			MISCELLANEOUS			
2,162	18,939	5,000	6420-45 Donations - Parks & Recreation - Seniors Miscellaneous contributions to support McMinnville Senior Center and senior activities.	2,100	2,100	2,10
5,876	0	0	6420-46 Donations - Parks & Recreation - SC-Fry Family Irrevocable Trust Unused portion of \$10,000 estate donation received in 2013-14. Unused donation funds will carry forward year-to-year until funds are exhausted.	0	0	(
37,729	0	0	6420-60 Donations - Parks & Recreation - Building Improvements Donations received to fund various building improvements such as a roof replacement in August 2018	0	0	(
982	225	300	6600 Other Income Estimated 25% of FY 2019 actual Senior Center equipment rental fees and other incidental revenues.	245	245	24
1,780	2,264	2,000	6600-35 Other Income - Wortman Gallery Estimated 50% of FY 2019 actual Income received from the sale of art work displayed in the Wortman Gallery at the Senior Center. Senior Center receives a small percentage of art sales proceeds. Payments to artists are reflected in expense account # 8135. Contributions which support incidental expenses related to Gallery programs are also recorded in this revenue account.	900	900	900

2019 ACTUAL	2020 ACTUAL	2021 AMENDED BUDGET	Department : 17 - PARKS & RECREATION Section : 099 - SENIOR CENTER Program : 501 - ADMINISTRATION	2022 PROPOSED BUDGET	2022 APPROVED BUDGET	2022 ADOPTED BUDGET
48,530	21,429	7,300	TOTAL MISCELLANEOUS	3,245	3,245	3,245
78,468	37,008	34,100	TOTAL RESOURCES	15,965	15,965	15,965

_				UI - GLINLINAL I UND			
2019 ACTUAL	2020 ACTUAL	2021 AMENDED		Department : 17 - PARKS & RECREATION Section : 099 - SENIOR CENTER	2022 PROPOSED	2022 APPROVED	2022 ADOPTE
		BUDGET		Program: 501 - ADMINISTRATION	BUDGET	BUDGET	BUDGE
				REQUIREMENTS			
				PERSONNEL SERVICES			
579	-656	0	7000	Salaries & Wages	0	0	0
111,620	119,583	123,424	7000-05 Recreation F	Salaries & Wages - Regular Full Time Program Supervisor - 1.00 FTE Program Coordinator II - 0.80 FTE*	76,764	76,764	76,764
			*Position will	be vacant until 1/1/22.			
0	0	0	7000-10	Salaries & Wages - Regular Part Time	0	0	0
17,352	18,515	30,000	7000-15 Extra Help -	Salaries & Wages - Temporary Senior Center - 1.20 FTE	31,875	31,875	31,875
998	11	0	7000-20	Salaries & Wages - Overtime	0	0	0
1,200	1,200	1,200	7000-37	Salaries & Wages - Medical Opt Out Incentive	0	0	0
337	-132	0	7300	Fringe Benefits	0	0	0
7,965	8,430	9,587	7300-05	Fringe Benefits - FICA - Social Security	6,572	6,572	6,572
1,863	1,972	2,242	7300-06	Fringe Benefits - FICA - Medicare	1,575	1,575	1,575
33,596	39,535	45,439	7300-15	Fringe Benefits - PERS - OPSRP - IAP	26,842	26,842	26,842
0	0	0	7300-16	Fringe Benefits - PERS Employer Incentive Program	0	0	0
15,110	16,240	16,512	7300-20	Fringe Benefits - Medical Insurance	30,102	30,102	30,102
2,400	2,400	2,400	7300-22	Fringe Benefits - VEBA Plan	5,400	5,400	5,400
194	194	194	7300-25	Fringe Benefits - Life Insurance	152	152	152
608	640	660	7300-30	Fringe Benefits - Long Term Disability	422	422	422
2,302	3,230	3,820	7300-35	Fringe Benefits - Workers' Compensation Insurance	2,705	2,705	2,705
65	57	68	7300-37	Fringe Benefits - Workers' Benefit Fund	60	60	60
0	1,664	97	7300-40	Fringe Benefits - Unemployment	0	0	0
870	754	999	7400-10	Fringe Benefits - Volunteers - Workers' Compensation Insurance	999	999	999
197,059	213,636	236,642		TOTAL PERSONNEL SERVICES	183,468	183,468	183,468
				MATERIALS AND SERVICES			
942	1,065	1,800	7500	Credit Card Fees	1,800	1,800	1,800
415	188	300	7540 Costs shared	Employee Events d city-wide for employee training, materials, and events.	300	300	300

2019 ACTUAL	2020 ACTUAL	2021 AMENDED BUDGET		Department : 17 - PARI Section : 099 - SENI Program : 501 - ADMIN	IOR CENTER	ON		2022 PROPOSED BUDGET	2022 APPROVED BUDGET	2022 ADOPTED BUDGET
1,328	812	1,000		Travel & Education n fees and other expenses associated		evelopment wo	kshops.	1,000	1,000	1,000
			conference	, and training for Senior Center staff.	with professional de	volopinoni vo	попоро,			
10,145	9,642	12,000	7600	Electric & Natural Gas				13,000	13,000	13,000
2,500	1,900	2,000	7610-05	Insurance - Liability				2,200	2,200	2,200
2,700	2,900	3,400	7610-10	Insurance - Property				3,600	3,600	3,600
4,877	6,057	6,100	7620	Telecommunications				6,100	6,100	6,100
19,752	16,018	20,500	7650-10	Janitorial - Services				20,500	20,500	20,500
1,767	1,781	2,200	7650-15	Janitorial - Supplies				2,200	2,200	2,200
1,904	1,838	1,700	7660	Materials & Supplies				1,900	1,900	1,900
342	773	1,000	Materials a	Materials & Supplies - Dona nd supplies purchased from general denue account 6420-45, Donations-Pa	lonations that suppor		enter	2,100	2,100	2,100
48,956	43,235	18,000	7720 Routine ma	Repairs & Maintenance intenance & repairs 5 year capital outlay list for FY 21-22				60,500	60,500	60,500
45,425	6,894	2,000	7720-24 Facility and	Repairs & Maintenance - Do equipment repairs and maintenance count 6420-45, Donations-Parks & Re	funded by donations	from seniors the	0	0	0	0
425	378	600	7750	Professional Services				840	840	840
			<u>Descri</u>	<u>otion</u>	<u>Units</u>	Amt/Unit	<u>Total</u>			
				Fee Allocation	1	700	700			
				n 125 Admin Fee de Professional Services	1	40 100	40 100			
12,005	8,379	8,500	,	Maintenance & Rental Cont	racts	100	100	9,000	9,000	9,000
89	411		7800	M & S Equipment				500	500	500
0	11,953	2,000		M & S Equipment - Donation	ns			0	0	0
			Equipment	purchased from general donations that count 6420-45, Donations-Parks & Re	at support the Senior	Center throug	h			
2,833	2,755	4,189	7840	M & S Computer Charges naterials & supplies costs shared city-v				3,842	3,842	3,842
1,613	5,387	3,420	7840-60	M & S Computer Charges - S	Senior Center			1,920	1,920	1,920
			Descri		<u>Units</u>	Amt/Unit	<u>Total</u>			
				365 licensing	3	240	720			
			Activer	net annual maintenance	1	1,200	1,200			

				0. 01.11.17.11.01.12			
2019 ACTUAL	2020 ACTUAL	2021 AMENDED BUDGET		Department : 17 - PARKS & RECREATION Section : 099 - SENIOR CENTER Program : 501 - ADMINISTRATION	2022 PROPOSED BUDGET	2022 APPROVED BUDGET	2022 ADOPTEI BUDGE
331	110	200		Recreation Program Expenses - Newsletter ons decreasing as part of transition effort to P&R guide, postage and supply cost empletion of service commitment to subscribers	30	30	30
1,182	1,903	2,000	Reflects p	Wortman Gallery Expenses 50% of FY 2019 actual ayments to Gallery artists from sales of their art work. May also include small, expenses supporting the Gallery.	590	590	590
159,531	124,379	93,409		TOTAL MATERIALS AND SERVICES	131,922	131,922	131,922
				CAPITAL OUTLAY			
0	319	0		Capital Outlay Computer Charges capital outlay costs shared city-wide	424	424	424
0	0	23,000	8800	Building Improvements	0	0	0
0	319	23,000		TOTAL CAPITAL OUTLAY	424	424	424
356,591	338,334	353,051		TOTAL REQUIREMENTS	315,814	315,814	315,814

2019 ACTUAL	2020 ACTUAL	2021 AMENDED BUDGET	Department : 17 - PARKS & RECREATION Section : 099 - SENIOR CENTER Program : 635 - CLASSES & PROGRAMS	2022 PROPOSED BUDGET	2022 APPROVED BUDGET	2022 ADOPTED BUDGET
			RESOURCES			
			CHARGES FOR SERVICES			
37,489	25,765	42,000	5350 Registration Fees Estimated 75% of FY 2019 actual Senior Center fees for recreational and special interest classes and programs.	28,100	28,100	28,100
37,489	25,765	42,000	TOTAL CHARGES FOR SERVICES	28,100	28,100	28,100
37,489	25,765	42,000	TOTAL RESOURCES	28,100	28,100	28,100

2019 ACTUAL	2020 ACTUAL	2021 AMENDED BUDGET	Department : 17 - PARKS & RECREATION Section : 099 - SENIOR CENTER Program : 635 - CLASSES & PROGRAMS	2022 PROPOSED BUDGET	2022 APPROVED BUDGET	2022 ADOPTED BUDGET
			REQUIREMENTS			
			MATERIALS AND SERVICES			
20,251	13,848	20,000	8130 Recreation Program Expenses Estimated 75% of FY 2019 actual Materials and supplies for Senior Center special interest classes and programs including costs associated with instructors who are independent contractors.	15,190	15,190	15,190
20,251	13,848	20,000	TOTAL MATERIALS AND SERVICES	15,190	15,190	15,190
20,251	13,848	20,000	TOTAL REQUIREMENTS	15,190	15,190	15,190

2019 ACTUAL	2020 ACTUAL	2021 AMENDED BUDGET	Department : 17 - PARKS & RECREATION Section : 099 - SENIOR CENTER Program : 641 - SPECIAL EVENTS	2022 PROPOSED BUDGET	2022 APPROVED BUDGET	2022 ADOPTED BUDGET
			RESOURCES			
			CHARGES FOR SERVICES			
0	0	1,000	Senior Center fees collected from fund raising events or other major programs supporting Senior Center operations.	1,000	1,000	1,000
0	0	1,000	TOTAL CHARGES FOR SERVICES	1,000	1,000	1,000
0	0	1,000	TOTAL RESOURCES	1,000	1,000	1,000

2019 ACTUAL	2020 ACTUAL	2021 AMENDED BUDGET	Department : 17 - PARKS & RECREATION Section : 099 - SENIOR CENTER Program : 641 - SPECIAL EVENTS	2022 PROPOSED BUDGET	2022 APPROVED BUDGET	2022 ADOPTED BUDGET
			REQUIREMENTS			
			MATERIALS AND SERVICES			
0	0	500 813 (Cost	Recreation Program Expenses sts associated with Senior Center special fund raising events and other major programs.	500	500	500
0	0	500	TOTAL MATERIALS AND SERVICES	500	500	500
0	0	500	TOTAL REQUIREMENTS	500	500	500

2019 2020 ACTUAL ACTUAL		2021 AMENDED	Department : 17 - PARKS & RECREATION Section : 099 - SENIOR CENTER	2022 PROPOSED	2022 APPROVED	2022 ADOPTED
		BUDGET	Program: 665 - DAY TOURS	BUDGET	BUDGET	BUDGE
			RESOURCES			
			CHARGES FOR SERVICES			
10,680	5,809	13,500	Registration Fees Discontinuing program for undetermined amount of time Registration income from Senior Center sponsored day-long field trip and tour event registration fees	0	0	0
10,680	5,809	13,500	TOTAL CHARGES FOR SERVICES	0	0	0
10,680	5,809	13,500	TOTAL RESOURCES	0	0	0

2019 ACTUAL	2020 ACTUAL	2021 AMENDED BUDGET	Department : 17 - PARKS & RECREATION Section : 099 - SENIOR CENTER Program : 665 - DAY TOURS	2022 PROPOSED BUDGET	2022 APPROVED BUDGET	2022 ADOPTED BUDGET
			REQUIREMENTS			
	1		MATERIALS AND SERVICES			
13,157	8,492	12,000	8130 Recreation Program Expenses Discontinuing program for undetermined amount of time Senior Center day tour excursions including bus transportation, admission fees, meals, and other event related expenses.	0	0	0
13,157	8,492	12,000	TOTAL MATERIALS AND SERVICES	0	0	0
13,157	8,492	12,000	TOTAL REQUIREMENTS	0	0	0

2019 ACTUAL	2020 ACTUAL	2021 AMENDED BUDGET	MENDED Section : 099 - SENIOR CENTER		2022 APPROVED BUDGET	2022 ADOPTED BUDGET
			RESOURCES			
			CHARGES FOR SERVICES			
183	920	0 5350	Registration Fees	0	0	0
183	920	0	TOTAL CHARGES FOR SERVICES	0	0	0
183	920	0	TOTAL RESOURCES	0	0	0

2019 ACTUAL	2020 ACTUAL	2021 AMENDED BUDGET	Department : 17 - PARKS & RECREATION Section : 099 - SENIOR CENTER Program : 670 - WORTMAN PARK CAFE	2022 PROPOSED BUDGET	2022 APPROVED BUDGET	2022 ADOPTED BUDGET
			RESOURCES			
			CHARGES FOR SERVICES			
37,367	23,377	35,000	5410-05 Sales - Wortman Park Cafe Estimated 50% of FY 2019 actual Revenues from the popular "Wortman Park Café", the Tue/Thu fresh salad, soup, bread and dessert lunch at the Senior Center. The Café averages 70 daily attendees.	18,700	18,700	18,700
37,367	23,377	35,000	TOTAL CHARGES FOR SERVICES	18,700	18,700	18,700
37,367	23,377	35,000	TOTAL RESOURCES	18,700	18,700	18,700

2019 ACTUAL	2020 ACTUAL	2021 AMENDED BUDGET		Department: 17 - PARKS & RECREATION Section: 099 - SENIOR CENTER Program: 670 - WORTMAN PARK CAFE	2022 PROPOSED BUDGET	2022 APPROVED BUDGET	2022 ADOPTEI BUDGE
				REQUIREMENTS			
			<u>P</u>	ERSONNEL SERVICES			
1,896	5,384	8,100	7000-15 Sa Program Assistant	alaries & Wages - Temporary t - 0.29 FTE	8,916	8,916	8,916
			Due to Northwest program.	Senior & Disability Services no longer staffing the kitchen side of the			
118	334	502	7300-05 Fr	ringe Benefits - FICA - Social Security	539	539	539
28	78	117	7300-06 Fr	ringe Benefits - FICA - Medicare	129	129	129
0	0	1,073	7300-15 Fr	ringe Benefits - PERS - OPSRP - IAP	1,271	1,271	1,271
0	0	0	7300-16 Fr	ringe Benefits - PERS Employer Incentive Program	0	0	0
35	134	202	7300-35 Fr	ringe Benefits - Workers' Compensation Insurance	222	222	222
2	5	6	7300-37 Fr	ringe Benefits - Workers' Benefit Fund	7	7	7
2,079	5,935	10,000		TOTAL PERSONNEL SERVICES	11,084	11,084	11,084
			<u>M</u>	IATERIALS AND SERVICES			
34,868	19,851	30,000	Increased expensions closure	laterials & Supplies - Wortman Park Cafe les in relation to revenues due to rebuilding stock after extended COVID	38,350	38,350	38,350
24 969	10.951	30 000	Food and supply a	associated with operating the Wortman Park Café	29 250	29 250	20 250
34,868	19,851	30,000		TOTAL MATERIALS AND SERVICES	38,350	38,350	38,350
36,947	25,786	40,000		TOTAL REQUIREMENTS	49,434	49,434	49,434

PARK MAINTENANCE



Budget Highlights

- Given the City Council's direction to address General Fund reserve levels, Park Maintenance, like other General Fund departments, will be implementing staff furloughs as a cost savings measure. This will negatively impact park maintenance service levels at least through this budget cycle. Additionally, significant storm events this past winter resulted in unprecedented damage to the park system. Given the General Fund situation, staff has implemented plans to absorb storm clean-up and repairs within the Division's currently allocated resources. This approach was based on the assumption that additional resources via the General Fund would not be available. Since late March of 2021, staff has been working with Oregon Emergency Management in seeking FEMA reimbursement funds, but at this point that funding is not certain. Park maintenance service level changes were developed to keep focus on maintenance efforts that place an emphasis on maintaining park user safety and protecting the City's investment in our park assets. Unfortunately, there is no question that this approach will impact park aesthetics.
- covID-19 continues to impact the Division's operations. Force preservation strategies such as limiting vehicles to one passenger, and staggering crew start times remain in place. These strategies are tied to the Community Safety & Resiliency priority to proactively plan for to responsibly maintain a safe and resilient community. However COVID related staffing shortages over the past year have also impacted the Division's efforts towards restoring park maintenance service levels. It is important to note that given the current situation there is no excess capacity in the Park Maintenance budget or staff, so the changes in the operating budgeted necessitated by General Fund issues will result in service level impacts.
- The Division has taken on maintenance of the new Jay Pearson Park full time, and will be taking on a planned extension of the BPA Pedestrian pathway in 2021.

- The FY 21-22 proposal does include capital funding to replace a 2006 zero turn mower. This item was a carryover item included in the FY 20-21 mid-year review and deferred to FY 21-22. These mowers are a key component of the Division's mowing fleet.
- Staff will continue to partner with key volunteer and inmate work groups; however the availability of the inmate crew has been impacted by the pandemic. As part of the Division's response to storm damage clean-up, over 20 different volunteer groups have been utilized to help with park debris removal. These partnerships are consistent with the City's mission as described in the Strategic Plan to deliver "high quality services in collaboration with partners for a prosperous, safe and livable community." More typical examples are landscape bed maintenance at Discovery Meadows (church groups), trail maintenance (Youth Conservation Corps, local school teams, local service clubs), soccer goal area restoration (McMinnville Youth Soccer), and various labor intensive landscape cleanup projects (Yamhill County Corrections), dog park maintenance projects (Duniway Middle School) and riparian area vegetation management (Greater Yamhill Watershed Council). Materials, staff support, and supervisory oversight for these projects are typically provided by the City in cooperative efforts with these Unfortunately, with staff and resource limitations proposed, the ability to provide those coordinating resources for volunteer groups will be reduced.



Sunrise at a flooded Joe Dancer Park

- Some maintenance needs will continue to be addressed through the use of independent contractors. This work can require specialized licenses, equipment, or expertise. Contract forces are also used to address work for which there is no staff capacity. The work is a mix of demand and planned work. Contract services represent approximately 7% of the Division's overall budget, and about 27% of the Materials and Services budget.
- A key component in McMinnville's livability lies in the City's ability to develop and maintain quality open spaces throughout the community. This concept aligns with the vision statement in MacTown 2032 for "a collaborative and caring city inspiring an exceptional quality of life". These spaces are diverse; from formal landscapes to undeveloped natural areas. Each is intended to meet the needs of our residents in its own fashion. In order to continue the invitation to our residents to come and enjoy the benefits of these spaces, quality maintenance is essential. Unfortunately, resource allocations have not been able to keep up with both inflationary cost increases as well as additional work related to new facilities.

Core Services

The Division' core services are consistent with the City's Strategic Plan Value of Stewardship. This stewardship is reflected in the Division's primary mission to maintain the City's park asset base. These services are also consistent with the City Government Capacity priority in that they represent the Division's on-going efforts to identify and focus on core services. This work is accomplished in parks, public facilities, landscaped City owned parking lots, and beautification areas, with a total of 41 sites comprising over 278 acres. The primary objective of this mission is to provide quality maintenance services that protect user safety as well as the City's assets. The overarching goal is to invite our residents to enjoy these spaces and their amenities, which are a key factor in McMinnville's livability. As noted above, the FY 21-22 budget proposal does not move the Division closer to that goal.

Park Services

Litter removal, restroom cleaning, general park upkeep, and vandalism repair occur year-round. At this point no changes are planned for any additional restroom closures for permanent facilities, or any reduction in park services ("rounds"). In order to be conservative, staff has assumed that restrooms will continue to be maintained in a COVID compliant manner. However, due to significant costs related to sanitizing temporary restrooms, those will be removed from Airport, West Hills and Starmill (City Park). Should COVID requirements be relaxed, staff will look at moving these back as resources allow.



Sr. Utility Worker Liz Fliszar (13 years) performs construction inspection at Jay Pearson Park

Turf/Landscape Maintenance

- Turf stands are mowed, fertilized and edged; landscape areas are weeded; irrigation systems are maintained and operated. This core service will be reduced in various areas in the park system. These facilities have been identified for irrigation shut downs, which results in reduced irrigation costs (start-ups, repairs, shut downs). Additionally, this change results in reduced mowing costs in these areas. These areas will "go brown" during the summer and remain dry until the fall rains. Parks areas that this will impact include:
 - Neighborhood Parks: Bend O'River, Greenbrier, Village Mill, North Evans and Taylor
 - Linear Parks: East of Westvale to Agee; continuing east to Goucher Street, then north to Apperson.
 - o Community Parks: parts of City Park, Kiwanis Park

- Using the Division's Integrated Pest Management Plan (IPM), approved herbicides for weed management are applied in various city turf stands, landscapes and facilities. City staff are licensed public pesticide applicators, and all herbicide use on public facilities is recorded and tracked.
- Landscape beds in park facilities are mulched for aesthetic purposes, and to help control weeds. Mulch application will be eliminated at some facilities and the application cycle extended at others. These changes result in materials and labor savings, but negatively impact aesthetics and weed control.
- Annual flowers are typically planted in the spring at various City facilities.
- Trail systems are maintained in Dancer Park, Airport Park, Discovery Meadows, Tice Rotary Park, and other facilities. The proposed budget continues the practice of partnering with local tree service vendors for chip material and local user groups to spread material, resulting in reduced labor and material costs.
- Park Maintenance staff assists with the maintenance and operation of the irrigation systems for various Street Department assets (landscaped beautification areas). Additionally, Park Maintenance staff continues to be tasked with landscape and irrigation maintenance for downtown parking facilities.

Sports Turf Maintenance

This work is primarily performed in Dancer Park in support of City recreation programs. This internal partnership is again reflective of the Strategic Plan mission to deliver high quality services in collaboration with partners for a prosperous, safe and livable community. Sports turf is irrigated, fertilized, over-seeded, mowed, and aerated at as high a frequency as resources allow in an effort to support a healthy turf stand that can withstand the high activity levels these programs bring. This work helps to preserve the turf stand, improves user safety and supports the City's recreational sports programs.

Recreation Sports Program Facility Support

This work is primarily performed in Dancer Park in support of City recreation programs. Soccer and baseball fields are set up each season and are "torn down" at the conclusion of the season. Given the location of Dancer Park, support amenities (benches, tables, garbage cans, concession stand, etc.) must be removed from the park each fall to protect them from potential winter flood damage.

Tree Maintenance

Typical activities include conducting annual pruning on young trees, along with scheduled fertilizing, which promotes tree health and correct tree structure. The work also includes mitigating storm damage, which can include pruning, removal and replacement. Given resource constraints, no tree replacements are included in the FY 21-22 funding proposal. Given the impact of winter storms, this will have a negative impact on service levels. These replacements (approximately 270 trees) will need to be programmed in future years as resources allow, and will be done on a systematic basis to replace trees lost during the ice storm this winter. This core service is a contributing element in the City's requirement to provide \$2 per capita of tree related expenditures to achieve "Tree City USA" designation.



Fallen oak tree at Joe Dancer Wetland trail

Park Amenities

Maintain courts, water feature, shelters, drinking fountains, interpretive signage, lighting, etc. The Discovery Meadows water feature, operated under Oregon Public Health Division's administrative rules, is cleaned and inspected on a specific schedule, and is remotely monitored via web-based telemetry.

Park Building Maintenance

 Building lighting, security, and plumbing systems are repaired as resources allow, and vandalism is cleaned up as soon as possible. In some instances non safety related repairs may have to be deferred.

Skate Park Maintenance

Regular inspection and repairs, including replacement of coping stones, sealing concrete, repairing skate elements, and clean up of vandalism and graffiti. In some instances other than safety concerns, repairs may need to be deferred.

Play Equipment Maintenance

- Play structures are inspected by certified staff per the National Parks and Recreation Association inspection standards.
- Play equipment is pressure washed and kept clean.

Community Event/Volunteer support

Prepare facilities for special community events.



Andy McCune (12 years) works with volunteers at Joe Dancer Park

Emergency Response

Park Maintenance staff members are a key element in the City's response to various incidents, and work alongside Street Maintenance and Conveyance System field staff in this role. This core service is tied to the Strategic Plan Community Safety and Resiliency priority and directly works to address this priority's objective to "provide exceptional police, municipal court, fire, emergency medical services (EMS), utility services and public works". Activities include responding to vehicle accidents and hazardous materials spills; snow response work including deicing, sanding and snow removal: flood/high water response; sanitary sewer and storm drain problems; clearing downed trees from streets, etc. Park Maintenance staff are trained and certified to the same level as the Street Maintenance staff in this area, and function as integral team members on these first responder crews.



Kristine Reed, right, Parks Maintenance (17 years), clearing storm drains.

Future Challenges and Opportunities

Maintenance planning

As with any asset, as the park system ages, maintenance demands and related costs continue to increase. The park system has grown since 2005 with West Hills, Kiwanis improvements, Chegwyn Farms, Riverside Dog Park, BPA linear park extensions, and Jay Pearson Park all being added in that time period. As noted earlier, a BPA extension north of Baker Creek Road is planned for 2021. In 2013-14, service levels changes included closing restrooms, reducing park service visits, reducing mowing costs by allowing neighborhood parks to go brown, reducing athletic turf maintenance at Dancer Park, reducing annual flower plantings, reducing tree replacements, reducing maintenance cycles on various building and play equipment structures, and continued deferred maintenance in the system overall. Over the intervening years these changes have resulted in a lower quality of aesthetics than the typical McMinnville standard, and have had other impacts. Unfortunately, this budget proposal does not have adequate resources to continue with the process of improving park maintenance service levels.

- The FY 2021-22 budget proposal does not move the Division any closer to improve the Division's capacity to begin to address backlogged maintenance items. Examples of backlogged items include replacing aging elements in the water feature, restoring shrub/plant beds system wide, monument sign maintenance, pavement maintenance (parking lots, paths), replacing picnic tables, replacing restroom partitions, changing stations and fixtures, sports turf maintenance projects, and irrigation repairs system wide.
- The FY 2021-22 budget continues a staffing model that features Utility Worker I positions for parks services and similar tasks, freeing up Utility Worker II staff for higher level functions. However it is important to note that there remains a gap in the City's capacity to maintain existing park assets. Thus without additional resources there is no latent maintenance capacity within this work group to take on additional new facilities, and as they are added there is a negative impact on the Division's capacity to maintain existing assets.
- Staff will continue the use of a computerized maintenance management system (CMMS) to plan, schedule, and track work. Using this tool, staff continues to make use of the data to track work against service levels, identify problem trends, and identify opportunities to improve work practices. As a note, the system currently utilized is no longer supported by the vendor; as such staff will be working with Information Services to explore replacement and upgrade options.

Capital Planning

 As the park system overall continues to age, planning for and funding capital improvements continues to be a critical element of the City's asset management strategy relative to parks that is not able to be consistently funded. Buildings, play structures, pavements, skate park elements, park amenities, vehicles and equipment all will continue to age, and will eventually need to be replaced or removed. Adding new facilities or elements to the system only increases this need. At this time, there is not a comprehensive funding strategy or available resources to address capital replacement needs within the park system. The needs range from replacing aging play structures such as the Recreation Station in upper City Park to replacing a 50+ year old shelter in Wortman Park. Vehicle and equipment needs include addressing aging mowing equipment as well as an aging fleet. Overall, the challenge will continue to be to identify those capital needs, develop fundable replacement strategies, and begin to plan for those replacements in a manner that fits the City's resources and priorities.

Continue to develop strategies to provide acceptable maintenance levels

- Continue to monitor services levels changes to evaluate their long-term impact on the City's park assets, as well as to monitor their acceptability to City residents and the City Council.
- Strategies will continue to include identifying opportunities to reduce costs through operational efficiencies, as well as to continue to review service levels offered relative to established City wide priorities.

Develop and implement water conservation strategies

 Staff continues to monitor water use, and evaluate technology and funding available to reduce the City's irrigation water use, with the long-term goal of implementing a centralized irrigation control system.

Americans with Disability Act (ADA) Compliance

- Evaluate and address ADA issues within the park system; identify opportunities to remedy problems as projects are scoped and developed.
- Ensure that new facilities meet ADA requirements.



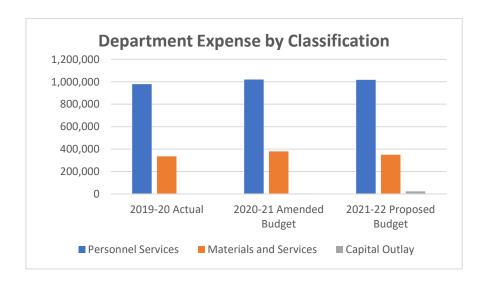
Guy Smith (17 years) and Jeff Hendricks 16 (years) spread material in the Riverside Dog Park.

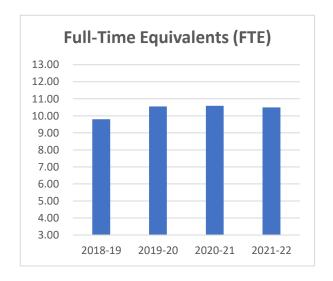


Double rainbow above Westside Greenway path

Department oost ourimary				
	2019-20 Actual	2020-21 Amended Budget	2021-22 Proposed Budget	Budget Variance
	2013-20 Actual	Budget	Duaget	Budget variance
Revenue				
Charges for Services	1,894	5,200	2,500	-2,700
Miscellaneous	109	100	0	-100
Revenue Total	2,003	5,300	2,500	-2,800
Expenses				
Personnel Services	978,464	1,020,306	1,016,949	-3,357
Materials and Services	334,972	380,346	350,128	-30,218
Capital Outlay	425	5,000	22,636	17,636
Expenses Total	1,313,861	1,405,652	1,389,713	-15,939
Unrestricted Resources Required	-1,311,857	-1,400,352	-1,387,213	13,139

	Adopted	Adopted	Adopted	Proposed
	2018-19	2019-20	2020-21	2021-22
Full-Time Equivalents (FTE)	9.80	10.55	10.59	10.49





Core Services

High Priority Services

- Maintain the City's park asset base, including:
 - o Turf/landscape maintenance
 - o Tree maintenance
 - o Maintenance of park amenities (sport courts, water feature, shelters, drinking fountains, interpretive signage, lighting, etc.)
 - o Park building and structure (play equipment, skate park, etc) maintenance
 - o Completion of park services, including litter removal, restroom cleaning, general park upkeep, and vandalism repair
- Emergency response to various incidents (weather related, accidents, etc) alongside Street Maintenance and Conveyance System field staff.

Medium High Priority Services

- Recreation sports program facility support
- Community event/volunteer support

1994	James Addition park -1.29 acre park - developed with turf, irrigation, benches, and play equipment.	2000	Development of Bend-O-River Park - 0.33 acre - including play equipment, basketball hoop, lawn area, and irrigation system.
1995	Senior Center built in West Wortman Park along with upgrades to the grounds.	2002	Development of Thompson Park - 2.40 acre - with
1996	Dancer Park Phase II completed, increasing the total acreage maintained to 35		restroom facility, play equipment, horseshoe court, basketball court, and shelter.
	acres.	2003	Ash Meadows Park
1996	Installation of recreation station in UpperCityPark.		upgraded - 1.29 acres - with turf, irrigation, benches, and plantings.
1997	Parks Maintenance managerial oversight transferred to Public Works Superintendent and becomes part of the newly created	2004	Dancer Park Phase III completed increasing the total acreage maintained to 75 acres.
	Community Development Department.	2004	McMinnville Rotary donates completed Tice Park - 32.82
1997	Goucher Street Linear Pathway - 2.46 acres - developed with turf, irrigation, benches, and plantings.		acres - with 1.2 miles of paths, 2 kiosks, pond, bridges, restroom facility, and irrigation.
1998	Lower City Park remodeled	2005	Remodel of City Park and Wortman Park completed.
	and upgraded with new irrigation, parking lot, and turf.	2005	BPA Pathway completed –
			8.43 acres – with 51 miles of concrete path and five benches.

- 2005 Discovery Meadows
 Community Park opens –
 21.45 acres water feature,
 skatepark, play equipment,
 baseball field, basketball
 courts, walking path, two
 shelters and restroom facility.
 Increasing the total of
 maintained parks to 223 acres.
- 2006 32 trees of varying size and value were lost throughout McMinnville Parks due to the windstorm on December 14, 2006. Over half have been replanted to date, with complete replacements planned.
- 2007 Computerized maintenance management program implemented, including a work order system and an asset management system.
- 2007 Dancer and Star Mill Parks play areas renovated with new play equipment, fall protection surfaces, walks, benches and landscaping.

- Dancer Park inundated in December 2007 flood, resulting in significant damage to roads, sports fields, fencing and trail system. With the help of volunteers, park is made ready for 2008 soccer and baseball season in time.
 Three new park facilities come on-line. They include West Hills Park, Riverside Dog Park, and the Westside Pedestrian path extension.
- 2010 Two of five staff certified as Aquatic Facility Operator's through the National Parks and Recreation Association to meet expected state requirements for water feature operation.
- 2010 Staff manages over 1,900 hours of volunteer and inmate labor in support of Park Maintenance operations.
- 2011 Chegwyn Farms, a four-acre neighborhood park, opens in NE McMinnville. The park features two farm themed playgrounds and is leased by the City in a partnership with the Yamhill Soil and Water Conservation District.

- 2012 Discovery Meadows water feature chemical controller upgraded to operate remotely and alert operators of alarms. This saves in labor and materials and helps to insure constant compliance with Oregon Health Division rules.
- Parks Maintenance staff plays a key role in Public Work's response to a major February snowstorm, working alongside Street and Wastewater Services staff on deicing and sanding crews and clearing sidewalks along City facilities.
- 2014 Riverside Dog Park lighting system installed. Park Maintenance staff participated in design review and inspections on the park systems' first significant LED lighting project.
- As part of succession planning, Senior Utility Worker position implemented.
- **2017** Lower City Park upgraded with new small shelter and bridge.
- 2018 Utility Worker I position added as part of a two-year phased process to restore park maintenance service levels.

- 2018 City park tennis courts reconfigured to six pickle ball courts and two tennis courts and resurfaced.
- **2019** Utility Worker I position added.
- 2019 Jay Pearson Park completed in NW McMinnville, featuring an inclusive accessible playground, paths, shelter and open space.

					0. 01.11.11.11.1			
2019 ACTUAL	2020 ACTUAL	TUAL AMI	2021 ENDED UDGET		Department : 19 - PARK MAINTENANCE Section : N/A Program : N/A	2022 PROPOSED BUDGET	2022 APPROVED BUDGET	2022 ADOPTED BUDGET
					RESOURCES			
					CHARGES FOR SERVICES			
10,538	1,894	,894	5,200	5390 Picnic site re	Park Rentals eservation fees for Wortman and Discovery Meadows picnic facilities.	2,500	2,500	2,500
10,538	1,894	,894	5,200		TOTAL CHARGES FOR SERVICES	2,500	2,500	2,500
					MISCELLANEOUS			
45	109	109	100	6600	Other Income	0	0	0
820	0	0	0	6600-05	Other Income - Workers' Comp Reimbursement	0	0	0
865	109	109	100		TOTAL MISCELLANEOUS	0	0	0
11,403	2,003	,003	5,300		TOTAL RESOURCES	2,500	2,500	2,500

			OI - GENERAL I OND			-	
2022 ADOPTE BUDGE	2022 APPROVED BUDGET	2022 PROPOSED BUDGET	Department : 19 - PARK MAINTENANCE Section : N/A	2021 ENDED UDGET	UAL AME	2020 ACTUAL	2019 ACTUAL
	BODGET	BODGET	Program : N/A				
			REQUIREMENTS				
			PERSONNEL SERVICES				
(0	0	Salaries & Wages	0 7000	646	646	1,201
557,174	557,174	557,174	OS Salaries & Wages - Regular Full Time Intendent - Public Works - 0.50 FTE Isor - Park Maintenance - 0.95 FTE Isor - Street Maintenance - 0.05 FTE Utility Worker - Park Maintenance - 1.00 FTE Worker II - Public Works - 4.00 FTE Worker I - Public Works - 2.00 FTE Inc - Public Works - 0.45 FTE Isons Support Specialist - Public Works - 0.50 FTE	Supervisor - Supervisor - Senior Utility Utility Worke Utility Worke Mechanic - F	025 57	563,025	497,385
32,41	32,410	32,410	15 Salaries & Wages - Temporary lelp - Park Maintenance - 1.04 FTE	34,096 7000-15 Extra Help -	408 3	22,408	30,172
5,60	5,600	5,600	20 Salaries & Wages - Overtime	5,650 7000-20	671	4,671	4,788
1,20	1,200	1,200	37 Salaries & Wages - Medical Opt Out Incentive	2,400 7000-37	400	2,400	2,400
(0	0	Fringe Benefits	0 7300	631	631	1,707
36,08	36,083	36,083	75 Fringe Benefits - FICA - Social Security	38,551 7300-05	903 3	35,903	32,330
8,64	8,649	8,649	Pringe Benefits - FICA - Medicare	9,017 7300-06	396	8,396	7,561
180,52	180,523	180,523	15 Fringe Benefits - PERS - OPSRP - IAP	87,914 7300-15	912 18	181,912	129,106
(0	0	16 Fringe Benefits - PERS Employer Incentive Program	0 7300-16	0	0	0
142,34	142,340	142,340	20 Fringe Benefits - Medical Insurance	10,080 7300-20	829 11	108,829	82,279
18,40	18,400	18,400	22 Fringe Benefits - VEBA Plan	16,000 7300-22	500 1	16,500	14,917
1,02	1,020	1,020	25 Fringe Benefits - Life Insurance	1,020 7300-25	029	1,029	881
3,02	3,026	3,026	30 Fringe Benefits - Long Term Disability	3,148 7300-30	093	3,093	2,731
30,25	30,259	30,259	Fringe Benefits - Workers' Compensation Insurance	31,470 7300-35	810 3	28,810	19,064
26	265	265	Fringe Benefits - Workers' Benefit Fund	267 7300-37	206	206	211
(0	0	Fringe Benefits - Unemployment	1,001 7300-40	5	5	2,648
1,016,949	1,016,949	1,016,949	TOTAL PERSONNEL SERVICES	20,306	464 1,020	978,464	829,383
			MATERIALS AND SERVICES				
750	750	750	Training	750 7530	402	402	1,007
1,300	1,300	1,300	Employee Events shared city-wide for employee training, materials, and events.	1,100 7540 Costs share	881	881	877

01 - GENERAL FUND

2019 ACTUAL	2020 ACTUAL	2021 AMENDED BUDGET		Department : 19 - PAF Section : N/A Program : N/ A	KK MAINTENANC	E			2022 PROPOSED BUDGET	2022 APPROVED BUDGET	2022 ADOPTED BUDGET
3,456	2,968	4,500		Travel & Education	Travel & Education r professional conferences and reimbursement to employees for approved					2,500	2,500
12,998	13,835	16,500	7590	Fuel - Vehicle & Equipmen	t				17,000	17,000	17,000
23,187	23,977	27,750	7600	Electric & Natural Gas					25,250	25,250	25,250
10,800	12,600	13,800	7610-05	Insurance - Liability					15,200	15,200	15,200
12,100	13,000	15,500	7610-10	Insurance - Property					15,600	15,600	15,600
5,105	6,054	10,000	7620	Telecommunications					8,000	8,000	8,000
2,079	2,394	2,500	7650	Janitorial					3,000	3,000	3,000
20,779	16,704	18,000	7660	Materials & Supplies					18,000	18,000	18,000
1,375	4,990	7,500	7720-10 Parks Maint maintenance	Repairs & Maintenance - Building Maintenance enance Department's shared cost of Public Works Shop buildings and grounds					5,000	5,000	5,000
20,405	16,754	22,000	7720-14	Repairs & Maintenance - V	17,500	17,500	17,500				
80,853	89,285	100,000	amenity repa	Repairs & Maintenance - P nance costs include solid waste disp airs/replacement, herbicides, garbac quipment parts, landscape bark, fall g material.	posal, fertilizer, lime, ge bags, dog waste s	jar stat	ion supplies,	irrigation	91,000	91,000	91,000
4,434	3,874	4,000	7720-27 Park vandal vandalized 6	Repairs & Maintenance - Park Vandalism lism costs including contract and material expenses to clean up graffiti and repair elements in the park system.				7,000	7,000	7,000	
1,717	1,398	2,100	7750	Professional Services					2,480	2,480	2,480
			<u>Descrip</u>	<u>tion</u>	<u>Units</u>		Amt/Unit	<u>Total</u>			
				ee Allocation	1		2,100	2,100			
				125 Admin Fee le Professional Services	1		80 300	80 300			
9,425	10,140	10,700	7780-07 Downtown 8	Contract Services - Downto					11,125	11,125	11,125
91,544	99,743	102,500	maintenance repairs, tree	Contract Services - Park M vices augment staff capacity to add e, electrical, plumbing, light construction planting/pruning/removal, turf/lands sticide applications and water feature.	ress systems needs ction, irrigation repair scape maintenance p	rs, į	play equipme		93,500	93,500	93,500
1,932	4,984	3,700	7800-39 Miscellaneo	M & S Equipment - Parks us small equipment for operations a	nd maintenance				2,500	2,500	2,500
497	599	3,000	7800-42	M & S Equipment - Shop us small equipment and tools for sho		ain	itenance		1,000	1,000	1,000
4,250	3,752	5,586	7840 I.S. Fund ma	M & S Computer Charges aterials & supplies costs shared city-	-wide				5,763	5,763	5,763

City of McMinnville Budget Document Report

2019 ACTUAL	2020 ACTUAL	2021 AMENDED BUDGET	Department : 19 - PARK MAINTENANCE Section : N/A Program : N/A					2022 PROPOSED BUDGET	2022 APPROVED BUDGET	2022 ADOPTED BUDGET
5,591	6,639	8,860	M & S Computer Charges - Park Mai	ntenance	e		6,660	6,660	6,660	
			<u>Descrip</u>	<u>tion</u>	<u>Units</u>	Amt/Unit	<u>Total</u>			
			Hanser WWS	sewer database 25%-shared with Street,Eng,	1	3,500	3,500			
			ESRI Arcview 17%-shared with Bldg,Plan,Eng,Street,WWS		1	2,200	2,200			
			Office 365 licensing		4	240	960			
314,412	334,972	380,346		TOTAL MATERIALS AND SERVICES				350,128	350,128	350,128
				CAPITAL OUTLAY						
0	425	0	8750 I.S. Fund ca	Capital Outlay Computer Charges pital outlay costs shared city-wide				636	636	636
0	0	5,000	8750-65	Capital Outlay Computer Charges - I	Park Mai	ntenance		5,000	5,000	5,000
0	0	0	8800	Building Improvements				0	0	0
74,091	0	0	8850	Vehicles				17,000	17,000	17,000
			Descrip	<u>tion</u>	<u>Units</u>	Amt/Unit	<u>Total</u>			
			5' Zero	turn mower (replaces 2006 unit)	1	17,000	17,000			
0	0	0	9300-05	Park Improvements - Play Equipmen	nt			0	0	0
74,091	425	5,000	TOTAL CAPITAL OUTLAY					22,636	22,636	22,636
,217,886	1,313,861	1,405,652	TOTAL REQUIREMENTS				1,389,713	1,389,713	1,389,713	

LIBRARY DEPARTMENT

Budget Highlights

The McMinnville Public Library builds equity and literacy, saves the earth's resources, assists people during economic downturns, and shapes and reflects the vibrancy of our town. These priorities were highlighted during the COVID-19 challenges of the last year, with the Library responding to the changing needs of the community by offering

- Home delivery of library materials
- Outdoor story times
- Increased service over the phone including technology assistance, book selection, and research assistance
- The new Shelf Help program whereby library staff make curated selections for regularly scheduled delivery to library patrons
- A Stuffie Sleepover event where children brought in their dolls and stuffed animals to spend an exciting night at the Library, engaging in fun activities such as visiting the Police and Fire Departments, using the diving board and floaties at the Aquatic Center, and engaging in an obstacle course at the Community Center.
- Increased digital content for borrowing, including streaming movies through Kanopy, ebooks and audio books through Overdrive, and access to Consumer Reports online, as well as many other digital magazines.
- Books, seeds, and crafts delivered to grade school students through school pick up sites during school shutdowns.

When I got my library card, that's when my life began.

—Rita Mae Brown, author



Funding Highlights

While primary funding for the Library comes from the City General Fund, other resources are reflected in fiscal year 2021-22.

- \$ 189,462 Chemeketa Cooperative Regional Library Service
- \$8,000 Friends of the McMinnville Public Library (likely to be increased due to City budget cuts)
- \$ 31,250 Library Foundation of McMinnville (likely to be increased due to City budget cuts)
- \$5,000 McMinnville Kiwanis
- \$6,590 Oregon State Ready to Read grant
- \$800 McMinnville Soroptimists

Budget Challenges

The primary cost of library service is staff, materials for borrowing, and technology. With the necessity of reducing the budget came a reduction in these areas.

As with most general fund personnel, all library staff are furloughed 20% from April 5 through September 6, 2021. While this certainly creates difficulties for reaching the level of service provided pre-pandemic, we do plan to add back some services as the COVID-19 vaccination becomes more widely distributed and social restrictions decrease. We recently moved from 3 open days (23 open hours) to 5 open days (33 open hours).

(~\$110,000 reduction in 01-21.7000)

- The library relies heavily on a well-trained group of volunteers. It was unfortunately necessary to reduce the budget for recognition of these volunteers. (\$1000 reduction in 01-21.7580)
- A primary challenge of the library is to inform the community of all the services available through the library including books, DVDs, games, puzzles, downloadable audio and video, streaming video, story times, and more. However, it was decided to decrease funding to the public information budget. (\$1000 reduction in 01-21.7660-30)
- The library has over 70 computers used by staff and the public. While normally on a 3-5 year replacement schedule to keep these computers up to date, this year there will be no computer replacements at the library due to budget constraints.

(\$11,000 reduction in 01-21.7840-70)

• The library has still not recovered the cuts to the book budget from 2012, when the Library Foundation and Friends of the Library stepped in with funds for purchasing books and other items for patrons to borrow. Instead of replenishing this funding in the city budget, the budget has been further reduced. The Friends and Foundation will likely increase their support for purchasing library materials for borrowing, becoming a primary source of funding instead of their preferred purpose to fund added value programs and resources for the library. (\$19,000 reduction in 01-21.8150)



Mac-Town 2032 Strategic Plan Library Focus

This budget reflects the Library's best efforts to continue to creatively focus on the needs of the community and the Goals of Mac-Town 2032 while considering COVID-19 and budget challenges.

Below are some of the work that the library continues in support of the priorities of Mac-Town 2032

City Government Capacity

Develop and foster local and regional partnerships

- The McMinnville Public Library partners with local and state libraries to bring you:
 - Oregon Library Passport Card Bring your McMinnville Public Library Card to any Oregon Public Library to get a library card at that institution and increase your borrowing power!

- Oregon Digital Library Consortium Use your McMinnville Public Library Card to borrow downloadable ebooks and audiobooks from a collection shared with the members of the Oregon Digital Library Consortium.
- CCRLS (Chemeketa Cooperative Regional Library Service) – Borrow physical and electronic material from 18 different libraries within Polk, Yamhill, and Marion Counties.

City Government Capacity

Develop and foster local and regional partnerships

- The McMinnville Public Library staff partner with local and regional agencies to bring services to our community:
 - Free tax preparation to over 300 people through AARP and other entities.
 - This summer the McMinnville Public Library and Parks & Recreation Departments will bring a Summer of Fun to the community after more than a year of social distancing. We are excited to partner with other City departments, McMinnville Downtown Association, McMinnville Education Foundation, Unidos, YCAP, Evergreen Museum, and many more businesses and organizations.

Invest in the City's workforce

- The Public Library Association, a division of the American Library Association, is holding its annual conference in Portland, Oregon in 2022, and the library plans to send staff to this exciting educational conference.
- Library staff proposals can be submitted by any staff member. Proposals are evaluated and implemented by staff, empowering them to pursue their interests while meeting the goals of MacTown-2032.

• Library staff regularly attend training in person and online to build technical, communication, management, leadership, and person to person skills.

<u>Mac-Town 2032 Strategic Plan Library Focus cont.</u> Civic Leadership

Attract and develop future leaders

- Through volunteer engagement, staff training, and Friends and Foundation Boards the McMinnville Public Library offers options for civic engagement and leadership opportunities.
- 2021 Summer Reading Program and will encourage community involvement and civic engagement through games and incentives, inspiring people to attend community and civic activities. This will increase knowledge and awareness of all that is available in the community. Awareness leads to engagement which can lead to leadership in many forms.

Community Safety & Resiliency

Build a community culture of safety

 Library staff are trained and practiced in creating a safe environment for those who visit the library. An updated Patron Code of Conduct, regular training on managing difficulties, and quick response from Police and Fire all assist in creating a safe environment.

Economic Prosperity

Improve systems for economic mobility and inclusion

 Libraries are relied upon during times of economic downturn for online access, job resources, entertainment and connection. The library is continuing to build resources for the community to use during uncertain times.

Engagement & Inclusion

Celebrate the diversity of McMinnville

- The Library engages with the Hispanic community through programs such as El día de los niños and Book Buddies, with the intention of building relationships and trust with the Latino community. The library is often a place of first engagement with City government, and we want to share this opportunity with other Departments through greater programming and communication with Latinos.
- Library staff were integral in creating the Equity, Diversity, Inclusion & Antiracism Toolkit produced by the Oregon Library Association. This publication will continue to be used in the coming year to build awareness, knowledge, and best practices.

Cultivate cultural competency and fluency throughout the community

 The Library is a welcoming and safe place for everyone in our community, and programs and materials reflect that through a focus on various cultures, religions, economic status, gender orientation, and more.



Growth & Development Character

- The McMinnville Public Library is a hub of the community, bringing all walks of life together for a common purpose of education, enrichment, and entertainment. Public libraries serve as a community focal point and culturally enrich a community.
- Work will continue with MacPAC to develop plans for building a new library, which will serve our community for decades into the future. Exciting and innovative library space, programs, and resources have been proven to increase the economy of a community through increased livability, education, and tourism.

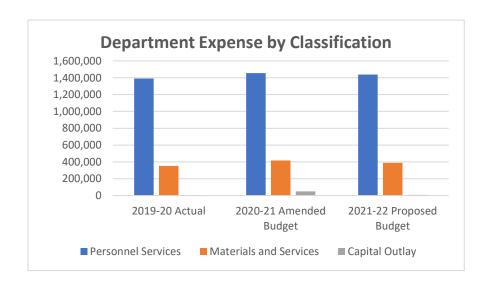
The health of our civilization, the depth of our awareness about the underpinnings of our culture and our concern for the future can all be tested by how well we support our libraries. —Carl Sagan

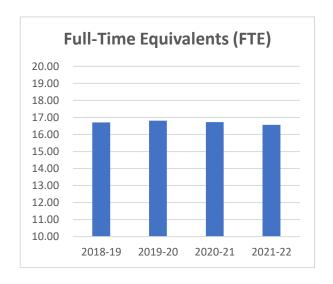


Donortm	ant Ca	A C.	mmari
Departm	enii Gu	osi Su	IIIIIIai y

	2019-20 Actual	2020-21 Amended Budget	2021-22 Proposed Budget	Budget Variance
Revenue				
Charges for Services	480	500	240	-260
Fines and Forfeitures	15,081	11,000	4,000	-7,000
Intergovernmental	184,147	191,230	196,052	4,822
Miscellaneous	33,818	61,500	51,750	-9,750
Revenue Total	233,526	264,230	252,042	-12,188
Expenses				
Personnel Services	1,390,865	1,455,703	1,438,017	-17,686
Materials and Services	351,878	416,693	388,511	-28,182
Capital Outlay	6,271	50,000	8,477	-41,523
Expenses Total	1,749,014	1,922,396	1,835,005	-87,391
Unrestricted Resources Required	-1,515,488	-1,658,166	-1,582,963	75,203

	Adopted	Adopted	Adopted	Proposed
	2018-19	2019-20	2020-21	2021-22
Full-Time Equivalents (FTE)	16.71	16.81	16.72	16.56





Core Services

High Priority Services (Service Priority 1)

- Make available an up to date, relevant, and diverse collection of traditional library materials for borrowing- books, audio, video for all ages and in languages appropriate for the community
- Deliver early literacy programming and education for children and their caregivers
- Maintain a safe and comfortable space for people to read, learn, grow, and inquire
- Offer access to materials from other libraries through an integrated library computer system, education regarding how to use this system, and processing of borrowing materials from other libraries
- Bridge the digital divide by providing computers, internet access, WiFi, printing, and technology training
- Provide confidential library patron account management in person and online

Medium High Priority Services (Service Priority 2)

- Provide an up to date, relevant, and diverse collection of nontraditional library materials for borrowing- downloadable audio and ebooks, games and puzzles, technology, etc. for all ages
- Provide bilingual access to library resources through purchasing of materials in languages appropriate for the community, scheduling bilingual staff at public service desks, and creating materials for the public in appropriate languages
- Assisting patrons in fulfilling library needs, such as recommending research and reading materials, assisting with technology, and training and information regarding using library resources
- · Maintain a well-organized, curated collection of library materials for borrowing in person and online

Medium Priority Services (Service Priority 3)

- Offer home delivery of library materials
- Deliver Book Buddies bookmobile outreach to youth in our community who otherwise may not be able to access the library
- Offer education and entertainment programs for children, tweens, and teens
- Build public awareness of library resources and services

Medium Low Priority Services (Service Priority 4)

- Offer education and entertainment programs for adults
- Provide community meeting space

1909	The first public library in
	McMinnville is started by the
	Civic Improvement Club in the
	Wright Building.

1910 Civic Improvement Club works with the city and applies to the Carnegie Institute to build a library.

1913 In February 1913, the Carnegie library building is dedicated.



McMinnville Public Library and 16 other libraries form the Chemeketa Cooperative Regional Library Service (CCRLS).

McMinnville voters pass a 20-year bond levy (\$1,715,000) to build a library addition.

Library addition opens, adding 11,500 square feet.

1986 Library installs its first automation system.

1996 Library undergoes major repairs, renovations, and earthquake retrofit.

2000 Children's Bookmobile "hits the road" – funded by the City and Library Foundation.

2008 Library2Go downloadable book service offered through Oregon Digital Library Consortium.

2012 Library celebrates 100 years serving the community and receives the McMinnville Downtown Association Manager's Award for the festivities.



2013 The Oregon Library Passport program extends borrowing privileges for to over 130 public libraries.



2015 Book Buddies bookmobile program begins, bringing the library summer reading program to locations outside the library.



2016 Library completes plaza enhancement and receives the McMinnville Downtown Association Main Street Award for the project.

All CCRLS library materials are "tagged" with Radio Frequency Identification (RFID) to assist in borrowing and inventory processes.

2018 Library Children's Room remodel funded primarily with grants and donations from Friends of the Library, Kiwanis, Ford Family and Oregon Community Foundations.



Before Remodel



After Remodel



2020 Library introduces home delivery in response to the COVID-19 pandemic.

01 - GENERAL FUND

2022 APPROVED BUDGET	2022 PROPOSED BUDGET	Department : 21 - LIBRARY Section : N/A	2020 2021 ACTUAL AMENDED	2019
		Program: N/A	BUDGET	ACTUAL
		RESOURCES		
		<u>INTERGOVERNMENTAL</u>		
0	0	4780 OR State Aid Grant - Library Ready to Read Grant provided annually by the Oregon State Library on a per capita basis to all Oregon libraries, expended through account 8150-55, Books & Materials-State Grant Materials.	5,164 6,000	5,570
3,090	3,090	4780-05 OR State Aid Grant - Library - Odd CY The Ready to Read Grant is provided annually the Oregon State Library on a per capita basis to all Oregon libraries, expended through account 8150-55, Books & Materials-State Grant Materials. This grant is run on a calendar year, so is listed in separate accounts for easier tracking.	0 0	0
3,500	3,500	4780-10 OR State Aid Grant - Library - Even CY The Ready to Read Grant is provided annually the Oregon State Library on a per capita basis to all Oregon libraries, expended through account 8150-56, Books & Materials-State Grant Materials. This grant is run on a calendar year, so is listed in separate accounts for easier tracking.	0 0	0
189,462	189,462	5050 CCRLS - Library Chemeketa Cooperative Regional Library Service (CCRLS) reimburses cities for library use by individuals who live outside the City service area (generally the school district boundaries) to equalize the property tax disparity between what City residents pay for library service and what county residents pay.	178,984 185,230	170,094
196,052	196,052	TOTAL INTERGOVERNMENTAL	184,147 191,230	175,663
		CHARGES FOR SERVICES		
240	240	5430 Outside City User Fee \$60 per household per year for full borrowing privileges as determined by the Chemeketa Cooperative Regional Library Service(CCRLS) Advisory Council to provide "equity" for the difference between City resident tax rate and county resident tax rate dedicated to CCRLS.	480 500	1,243
240	240	TOTAL CHARGES FOR SERVICES	480 500	1,243
		FINES AND FOREFITURES		
4,000	4,000		15,081 11,000	27,687
4,000	4,000	TOTAL FINES AND FORFEITURES	15,081 11,000	27,687
		MISCELLANEOUS		
500	500		0 500	5,191
0	0	Donations received from the public and local service groups for bookmobile materials and	378 0	1,249
240 4,000 4,000 500		240 4,000 4,000 500	\$60 per household per year for full borrowing privileges as determined by the Chemeketa Cooperative Regional Library Service(CCRLS) Advisory Council to provide "equity" for the difference between City resident tax rate and county resident tax rate dedicated to CCRLS. TOTAL CHARGES FOR SERVICES FINES AND FORFEITURES 6160 Fines & Lost Books Charges to library patrons for materials borrowed and not returned. TOTAL FINES AND FORFEITURES 4,000 MISCELLANEOUS 6440 Donations - Library General library donations received from the public and local service groups for library books, materials, equipment, and special programs. This money is expended through account 8160, Donations-Library. 6440-05 Donations - Library - Bookmobile Donations received from the public and local service groups for bookmobile materials and	\$60 per household per year for full borrowing privileges as determined by the Chemeketa Cooperative Regional Library Service(CCRLS) Advisory Council to provide "equity" for the difference between City resident tax rate and county resident tax rate dedicated to CCRLS. 480 500 TOTAL CHARGES FOR SERVICES FINES AND FORFEITURES 15,081 11,000 6160 Fines & Lost Books Charges to library patrons for materials borrowed and not returned. 15,081 11,000 TOTAL FINES AND FORFEITURES 4,000 MISCELLANEOUS 0 500 6440 Donations - Library General library donations received from the public and local service groups for library books, materials, equipment, and special programs. This money is expended through account 8160, Donations-Library. 378 0 6440-05 Donations - Library - Bookmobile 0

City of McMinnville Budget Document Report

2019 ACTUAL	2020 ACTUAL	2021 AMENDED BUDGET	Department : 21 - LIBRARY Section : N/A Program : N/A	2022 PROPOSED BUDGET	2022 APPROVED BUDGET	2022 ADOPTE BUDGE
20,122	14,718	30,000	6440-10 Donations - Library - Library Foundation Even CY The Library Foundation raises money for the Book Buddies bookmobile program. These funds are expensed through account 01-21.7680-11, Donations - Library Foundation Even CY and 7000-10 and 7000-15, Regular Part Time and Temporary Salaries and Wages.	15,500	15,500	15,500
0	0	0	6440-11 Donations - Library - Library Foundation Odd CY The Library Foundation raises money for the Book Buddies bookmobile program. These funds are expensed through account 01-21.7680-12, Donations - Library Foundation Odd CY and 7000-10 and 7000-15, Regular Part Time and Temporary Salaries and Wages.	15,750	15,750	15,750
0	7,995	8,000	6440-15 Donations - Library - Friends of the Library The Friends of the Library support the purchase of materials for borrowing and library programs. These funds are expensed through account 01-21.7680-16, Donations - Friends of the Library.	8,000	8,000	8,000
0	0	0	6440-20 Donations - Library - Adult Programs	0	0	0
7,681	4,479	5,000	6440-25 Donations - Library - Children's Programs Donations received from the public, granting agencies, and local service groups. This money expended through expenditure account 7680-15, Materials & Supplies-Donations-Children's Programs.	4,000	4,000	4,000
0	0	12,000	6440-35 Donations - Library - Kiwanis Donations received from the public, granting agencies, and local service groups. This money expended through expenditure account 8160-35, Donations-Library Kiwanis.	5,000	5,000	5,000
9,837	6,248	6,000	6600-98 Other Income - Library Miscellaneous library revenues including reimbursement for postage charge on inter-library loans, public access computer terminal printing fees, public access copy machine copy fees, and miscellaneous library revenues.	3,000	3,000	3,000
44,079	33,818	61,500	TOTAL MISCELLANEOUS	51,750	51,750	51,750
248,672	233,526	264,230	TOTAL RESOURCES	252,042	252,042	252,042

				OI - GENERAL I OND			
2019 ACTUAL	2020 ACTUAL	2021 AMENDED BUDGET		Department : 21 - LIBRARY Section : N/A Program : N /A	2022 PROPOSED BUDGET	2022 APPROVED BUDGET	2022 ADOPTEI BUDGE
				REQUIREMENTS			
				PERSONNEL SERVICES			
2,159	817	0	7000	Salaries & Wages	0	0	0
516,843	555,631		7000-05 Library Direc Library Serv Librarian III Librarian III Librarian III	Salaries & Wages Salaries & Wages - Regular Full Time ctor - 1.00 FTE rices Manager - 1.00 FTE - Children's Services - 1.00 FTE - Circulation - 1.00 FTE - Reference - 1.00 FTE - Reference / Young Adult - 1.00 FTE Children's Services - 2.00 FTE	584,846	584,846	584,846
351,242	335,652	325,422	7000-10 Librarian II - Library Tech Library Assi Library Assi Library Assi	Assistant - Technical Services - 1.00 FTE Salaries & Wages - Regular Part Time Reference - 1.23 FTE Innical Assistant - Circulation - 2.61 FTE Innical Assistant - Technical Services - 0.70 FTE Innical Assistant - Children's - 1.05 FTE Innical Services - 0.70 FTE Innical Services -	324,023	324,023	324,023
			Book Buddie	Inding comes from the Library Foundation revenue account 01-21.6441-10 for the es bookmobile program staffing			
2,765	3,922		7000-15	Salaries & Wages - Temporary	0	0	0
33	76		7000-20	Salaries & Wages - Overtime	0	0	0
4,900	4,503		7000-37	Salaries & Wages - Medical Opt Out Incentive	3,696	3,696	3,696
3,097	-140		7300	Fringe Benefits	0	0	0
53,092	54,419	,	7300-05	Fringe Benefits - FICA - Social Security	55,212	55,212	55,212
12,417	12,727		7300-06	Fringe Benefits - FICA - Medicare	13,232	13,232	13,232
222,252	270,801	,	7300-15	Fringe Benefits - PERS - OPSRP - IAP	289,502	289,502	289,502
0	0	0	7300-16	Fringe Benefits - PERS Employer Incentive Program	0	0	0
99,957	124,789	142,696	7300-20	Fringe Benefits - Medical Insurance	141,074	141,074	141,074
15,417	19,333	20,000	7300-22	Fringe Benefits - VEBA Plan	19,000	19,000	19,000
1,782	1,692	1,728	7300-25	Fringe Benefits - Life Insurance	1,620	1,620	1,620
4,374	4,401	•	7300-30	Fringe Benefits - Long Term Disability	4,312	4,312	4,312
592	703	841	7300-35	Fringe Benefits - Workers' Compensation Insurance	819	819	819
413	359	385	7300-37	Fringe Benefits - Workers' Benefit Fund	381	381	381

2019 ACTUAL	2020 ACTUAL	2021 AMENDED BUDGET		Department : 21 - LIBRARY Section : N/A Program : N/A	2022 PROPOSED BUDGET	2022 APPROVED BUDGET	2022 ADOPTE BUDGE
284	265	300	7400-10	Fringe Benefits - Volunteers - Workers' Compensation Insurance	300	300	300
1,292,164	1,390,865	1,455,703		TOTAL PERSONNEL SERVICES	1,438,017	1,438,017	1,438,017
				MATERIALS AND SERVICES			
908	611	700	7500 Charges for offees.	Credit Card Fees redit card payment at circulation desk for lost items and out of area library card	500	500	500
2,241	1,647	2,200		Employee Events city-wide for employee training, materials, and events.	2,200	2,200	2,200
9,774	11,527	10,000	7550	Travel & Education in professional organizations, registration and travel to workshops, conferences	10,000	10,000	10,000
2,324	1,957	2,500	7580 Online backgr	Volunteer Recognition round checks for library volunteers, recognition and gifts, including annual preciation Day program and refreshments.	1,500	1,500	1,500
181	1,430	600	7590 Fuel costs for	Fuel - Vehicle & Equipment home delivery, and mileage reimbursement for homebound program and reschools and daycares.	2,000	2,000	2,000
21,255	23,022	25,000	7600	Electric & Natural Gas	23,500	23,500	23,500
13,600	14,100	15,700	7610-05	Insurance - Liability	17,700	17,700	17,700
9,400	9,700	11,300	7610-10	Insurance - Property	11,900	11,900	11,900
13,499	15,660	16,000		Telecommunications ne service, elevator and alarm phones.	15,000	15,000	15,000
28,060	25,259	30,000		Janitorial orial services and supplies and litter patrol.	27,000	27,000	27,000
600	599	650	7660 General librar	Materials & Supplies ry and staff room supplies.	650	650	650
649	703	650	7660-15 Inter-library lo	Materials & Supplies - Postage ban books returned by mail and other library mailing costs.	650	650	650
3,889	3,115	3,500	7660-20 Supplies for a	Materials & Supplies - Public Services adult services including staff office supplies and copy paper, toner, and supplies adult computer use.	3,500	3,500	3,500
836	1,702	2,500	7660-30 Brochures, be contact inform	Materials & Supplies - Public Information pokmarks, and other materials to inform public of library services, hours, and nation.	1,500	1,500	1,500
1,549	1,754	1,000	7660-60	Materials & Supplies - Administration	1,000	1,000	1,000
2,756	1,725	2,000		Materials & Supplies - Library Circulation Cooperative Regional Library Service (CCRLS) chargebacks for courier service in work group supplies.	2,500	2,500	2,500

202 ADOPTI BUDGI	2022 APPROVED BUDGET	2022 PROPOSED BUDGET				Department : 21 - LIBRAF Section : N/A Program : N/ A		2021 AMENDED BUDGET	2020 ACTUAL	2019 ACTUAL
6,00	6,000	6,000	ks and		rocessing s	Materials & Supplies - Library ces supplies: office and printer supplierials; book covers, labels and audio		6,000	5,683	4,760
2,00	2,000	2,000	craft	Materials & Supplies - Children's Programs Idren's services including staff office supplies and copy paper, toner, craft iscellaneous costs for children's programming.				2,500	2,550	2,490
	0	0		grams	Adult Pro	Materials & Supplies - Donatio	7680-10	0	0	0
	0	0	tion	ibrary Foundat	nis budget.	Materials & Supplies - Donatio pokmobile program supplies come fit t 01-21.6440-10 includes funds to re for Book Buddies.	revenue acco	12,000	6,314	8,836
	0	0	tion	ibrary Foundat	nis budget.	Materials & Supplies - Donatio pokmobile program supplies come fr t 01-21.6440-11 includes funds to re for Book Buddies.	revenue acco	0	0	0
	0	0	ed	Program, fund	ner Reading	Materials & Supplies - Donatio amming and supplies, including the account 6440-25, Donations-Librar		5,000	4,479	7,681
	0	0		the Library	Friends o	Materials & Supplies - Donatio	7680-16	8,000	7,995	0
18,00	18,000	18,000			Repairs	Repairs & Maintenance - Build	7720-08	18,000	22,863	15,323
25,00	25,000	25,000		scheduled gutte	tions, extra intenance, g	Repairs & Maintenance - Build nance including pest control, alarm in reatment for roof, elevator and HVA and other regularly scheduled buildin	cleaning, mos	25,000	24,541	27,573
60	600	600	icle.	ne delivery veh	bile and ho	Repairs & Maintenance - Vehic nance and supplies for the library bo	7720-14 Repairs, main	400	0	254
3,53	3,530	3,530				Professional Services	7750	2,700	1,962	2,249
			Total 2,800 330 400	Amt/Unit 2,800 330 400	<u>Units</u> 1 1 1	Illocation Admin Fee rofessional Services				
10,00	10,000	10,000	ace			Maintenance & Rental Contractenance agreements, leases, softwaneter lease, book vendor access an	Equipment ma	10,000	7,270	9,609
2,50	2,500	2,500	hese	& Supplies. TI	in Materials	M & S Equipment her items have previously been bud e tracked here.	Furniture and	5,000	10,505	5,750
	0	0		dation	rary Foun	M & S Equipment - Donations	7810-05	0	0	0
76,84	76,841	76,841				M & S Computer Charges als & supplies costs shared city-wide		82,393	55,340	57,606

01 - GENERAL FUND

_	-			UI - GLINLINAL	IOND					
2019 ACTUAL	2020 ACTUAL	2021 AMENDED BUDGET		Department : 21 - I Section : N/A Program : N/A	LIBRARY			2022 PROPOSED BUDGET	2022 APPROVED BUDGET	2022 ADOPTEI BUDGE
13,133	15,035	27,700	7840-70	M & S Computer Charg	es - Library			16,800	16,800	16,800
				otion 1865 licensing ement computers	<u>Units</u> 20 6	Amt/Unit 240 2,000	<u>Total</u> 4,800 12,000			
19,831	20,979	22,000	8150-05 Fiction and	Books & Materials - Adnon-fiction print books for adult				15,000	15,000	15,000
2,323	1,312	1,500	8150-15 Online subs	Books & Materials - Ref criptions for public use: Cypress				0	0	(
13,964	15,147	15,500	8150-20 Library book	Books & Materials - Chi		2.		15,500	15,500	15,500
4,445	4,486	4,500	8150-25 Library mate	Books & Materials - You erials for young adults ages 12 -				4,500	4,500	4,500
4,021	4,558	5,500	8150-30 Large print l	Books & Materials - Lar books for visually impaired adult				6,500	6,500	6,500
1,646	1,377	2,000	8150-35 Books, med	Books & Materials - Spa ia, magazines and newspapers		rials		2,000	2,000	2,000
0	0	0	8150-40	Books & Materials - Bo	okmobile			0	0	(
5,025	4,367	4,500	8150-45 Newspaper	Books & Materials - Per and magazine subscriptions, inc		titles.		4,500	4,500	4,500
5,998	8,047	8,500	8150-50 Adult nonfic	Books & Materials - Audition and entertainment DVDs.	dio Visuals-DVD			8,500	8,500	8,500
5,039	5,017	5,500	8150-51 Fiction and	Books & Materials - Audinonfiction books on CD.	dio Visuals-CD Books			0	0	(
0	1,998	2,500	8150-53	Books & Materials - Au	dio & Ebooks			0	0	(
4,853	5,164	6,000	State Aid G	Books & Materials - Sta y-to-Read Grant expenditures fur rant-Library Odd CY. Ready to F per capita basis to all Oregon li	nded through revenue acc Read Grant provided annu	ount 4780-0		3,090	3,090	3,090
0	0	0	State Aid G	Books & Materials - Sta y-to-Read Grant expenditures fur rant-Library Even CY. Ready to y on a per capita basis to all Ore	nded through revenue acc Read Grant provided annu	ount 4780-1	0, Oregon Oregon	3,500	3,500	3,500
0	0	2,000	as cake par	Books & Materials - Em in public library service emerge is, outdoor games, and other ex such items for library patrons to	regularly to offer unique it citing new library collection			0	0	C
5,191	0	500	8160	Donations - Library ary purchases and materials fundation		unt 6440, Do	onations-	300	300	300
1,249	378	0	8160-05 Books and	Donations - Library - Bo materials for children's outreach count 6440-05, Donations-Librar	(day cares, preschool, etc	:.) funded thre	ough	0	0	0

City of McMinnville Budget Document Report

2019 ACTUAL	2020 ACTUAL	2021 AMENDED BUDGET		Department : 21 - LIBRARY Section : N/A Program : N/A	2022 PROPOSED BUDGET	2022 APPROVED BUDGET	2022 ADOPTED BUDGET
0	0	0	8160-10	Donations - Library - Adult Programs	0	0	0
0	0	0	8160-15	Donations - Library - Children's Programs	4,000	4,000	4,000
0	0	0	8160-25	Donations - Library - Library Foundation Even CY	14,500	14,500	14,500
0	0	0	8160-30	Donations - Library - Library Foundation Odd CY	11,250	11,250	11,250
0	0	7,200	8160-35	Donations - Library - Kiwanis	5,000	5,000	5,000
0	0	0	8160-40	Donations - Library - Friends of the Library	8,000	8,000	8,000
340,369	351,878	416,693		TOTAL MATERIALS AND SERVICES	388,511	388,511	388,511
				CAPITAL OUTLAY			
0	6,271	0		Capital Outlay Computer Charges apital outlay costs shared city-wide	8,477	8,477	8,477
230	0	50,000	8800 Fire Alarm S	Building Improvements System	0	0	0
230	6,271	50,000		TOTAL CAPITAL OUTLAY	8,477	8,477	8,477
,632,762	1,749,014	1,922,396		TOTAL REQUIREMENTS	1,835,005	1,835,005	1,835,005

GENERAL FUND NON-DEPARTMENTAL

Budget Highlights

Revenues

Property Taxes - Current

The City's permanent property tax rate is \$5.02 per \$1,000 of assessed value.

- The 2020-21 proposed budget projects a 4.0% increase in assessed value (AV) compared to 2019-20 AV. The AV increase in 2019-20 was approximately 5.3% compared to the prior year.
- The City assumes 7.5% on property taxes levied will not be collected, this includes amounts for refunds, credits, and discounts, as well as unpaid taxes due. After adjusting for this figure, property tax revenues are estimated at \$14.5 million for current receipts in fiscal year 2020-21 with an additional \$400,000 budgeted for prior year taxes.
- The Covid-19 emergency are not anticipated to impact the AV calculations for next year but collections rates of current year property tax in May 2020 and next November 2020 may decline with jurisdictions seeing a higher proportion of property tax receivables in the next year or more. At this time, longer term impacts on this revenue source are unknown though potentially could be significant if businesses and property owners experience sustained negative economic consequences.

Franchise Fees

- McMinnville Water & Light payment in-lieu of tax for 2020-21 is projected to be similar to estimated payments for 2019-20.
- Franchise fee revenue for cable, telephone, natural gas, and waste collection are projected to be relatively consistent with prior year levels.

Intergovernmental

 State Shared Revenues - Oregon state shared revenues are a significant source of funding for General Fund operations. Cigarette taxes are projected to be flat relative the prior year. However, the City's allocation of State shared revenue, which is a distribution of the State's liquor and marijuana receipts, is expected to increase slightly compared to the prior year.

- State and local marijuana taxes Taxes collected for both State and local marijuana taxes are trending slightly positive relative prior year and are budgeted \$167,000 and \$185,000, respectively.
- The stay at home emergency orders have resulted in reported upticks in liquor and marijuana sales. The City is not revising its state shared revenue budgets due to the uncertainty inherent in the situation and its unknown duration.

Urban Renewal

In 2016-17 the City executed a bank loan for approximately \$2.0 million to fund street improvements for the portion of Alpine Avenue within the urban renewal district. Loan proceeds were receipted into the General Fund and then transferred to the Urban Renewal Fund. Debt Service payments for the bank loan, which will be paid with urban renewal tax increment dollars transferred from the Urban Renewal Debt Service Fund, are included in the 2020-21 Proposed Budget.

PERS Transition Liability

In 2016-17 the City also executed a bank loan for approximately \$3.5 million, with loan proceeds used to "refinance" the City's PERS transition liability at a lower interest rate. Debt service payments included in the 2020-21 Proposed Budget will be paid from general operating funds of the City.

Transfers In

- Reimbursement from other funds for Administration, Finance, Engineering, Planning, and Parks and Recreation Administration personnel services support - \$1,491,295
- Reimbursement from other funds for Engineering Materials and Services costs - \$81,282

General Fund – Non-Departmental

- Transient Lodging Tax Represents 30% of the net Tax collected

 \$338,800 and reimbursement of \$11,800 for Finance, \$4,500 for
 Planning, and \$17,900 for Administration General Fund costs to administer the tax.
 - Transient Tax estimates have been revised down by 30% in Q4FY2019-20 and Q1FY2020-21.
- Urban Renewal Tax increment revenues received in Urban Renewal Debt service are transferred to reimburse the General Fund for debt service on urban renewal debt - \$187,300; personnel services support in Planning \$46,800 and in Finance and Admin \$21,700.
- Insurance Services Distribution of surplus reserve to the General Fund of \$427,800. Over the last several years, the reserve in the Insurance Services Fund has grown, due to actual premium costs and claims expense being less than budgeted. The Insurance Services fund transfers funds to the General Fund for staffing and administering these activities \$51,000 and is also continuing to support the Human Resource Manager position in the General Fund \$120,500.

Expenditures

Transfers Out

- Transfer to Emergency Communications Fund for police and fire (General Fund) emergency dispatch services is \$863,700. The increased amount is due to an assumed 3% increase in the City's contribution to YCOM.
- Transfer to Ambulance Fund General Fund support of the Ambulance Fund is eliminated with the change of moving Ambulance activities to the Fire Department mid-year in FY2019-20.
- Transfer to Information Systems Reimburses the Information Systems and Services (IS) Fund for personnel services support.

Future Challenges and Opportunities

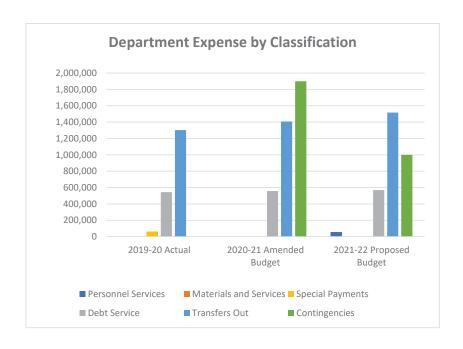
The City's tax base grew rapidly between 2004 and 2009, resulting in significant increases in assessed property values. However, due to local economic conditions and corresponding lack of building activity, the increase in assessed values slowed significantly between 2009 and 2012. In the last several years, assessed values are showing a slow but steady trend upward. We anticipate this sustainable growth in assessed values will continue.

The City's general property tax revenue is directly related to changes in assessed values. Therefore, new construction and a healthy housing market have a significant impact on property tax revenue and the City's ability to fund services to the public. Conversely, should major tax payers experience significant and/or sustained difficulties due to the Covid-19 pandemic with its associated negative economic consequences, the City's tax base could also contract.

General Fund - Non-Departmental 2021 - 2022 Proposed Budget

Department Cost Summary

	2019-20 Actual	2020-21 Amended Budget	2021-22 Proposed Budget	Budget Variance
Revenue				
Intergovernmental	1,760,133	1,186,500	1,116,000	-70,500
Licenses and Permits	3,481,034	3,350,750	3,667,170	316,420
Miscellaneous	520,468	549,248	462,293	-86,955
Other Financing Source	0	0	0	0
Property Taxes	14,006,209	14,900,000	15,272,000	372,000
Transfers In	2,802,574	2,972,827	1,926,913	-1,045,914
Revenue Total	22,570,418	22,959,325	22,444,376	-514,949
Expenses				
Personnel Services	0	0	51,097	51,097
Materials and Services	0	0	0	0
Debt Service	543,951	556,541	569,590	13,049
Special Payments	57,581	0	0	0
Transfers Out	1,302,125	1,407,621	1,516,474	64,146
Contingencies	0	1,900,000	1,000,000	128,292
Expenses Total	1,903,657	3,864,162	3,137,161	-643,241
Unrestricted Resources Available	20,666,760.73	19,095,163.00	19,307,215.00	128,292.00



thousand of assessed value.

General Fund – Non-Departmental

Historical Highlights

1916 1980	Voters establish original operating property tax base. First library operations 3-year serial levy passed - \$45,000 per	1996	November 1996, Oregon voters passed Measure 47 rolling back assessed values two years and limiting yearly assessed	2002	November 2002 general election local option levy proposal of \$1.78 per thousand of assessed value fails.
1985	year. Second library operations 3- year serial levy passed - \$65,000 per year.	1007	value increases to 3% unless significant improvements made to property.	2003	Due to extreme financial pressures in the steel industry and rising power costs, Cascade Steel Rolling
1986	First police, library, and transportation 3-year serial levy passed - \$300,000 per year.	1997	January and February 1997, City Council, Budget Committee, and Department Heads review		Mills requested a limit to the heavy industrial user class franchise fee growth to 2002 – 2003 plus 3% annual
1988	March election passed library operations 1-year serial levy - \$80,000 per year.		City provided services and develop a budget reduction plan to address Measure 47/50 which	200=	growth. City Council ratified request with Resolution 2003-14.
1988	November 1988 general election, "Life McMinnville Style" new tax base passed - \$1,775,000. Replaced original City tax base and several serial levies routinely used to supplement operations for police, library, transportation,	1997	included significant budget cuts and fee increases. May 1997, Oregon voters passed Measure 50 to "clean up" Measure 47 inconsistencies. Measure 50 established district	2005	Transfers of ~\$328,000 into the General Fund helped purchase the OMI Regional Building for a total of \$1,065,000; Building became the new Community Development Center. Following the Community
	street repair, traffic signals, community center operations, and parks and recreation.	1997	permanent tax rates. City's permanent rate is established at \$5.02.		Choices Project, the 2006 – 2007 Proposed Budget added three police officer
1990	November 1990 general election, Oregon voters passed Measure 5 limiting non-school property tax rates to \$10.00 per	2000	First year City levies entire \$5.02 per thousand assessed value permanent rate.		positions and one planning position.

2006 McMinnville Water & Light

(W&L) payment in-lieu of tax in proposed budget is less than amount collected in previous vear. Trend is due to extensive conservation initiatives W&L has undertaken over the last several years.

2007 Implementation of Logos.net

financial system established "non-assigned" revenues in Non-Departmental classification.

2008 All operating permanent rate,

\$5.02, property tax supported funds folded into the General Fund; i.e., Fire, Parks & Recreation, and Improvements

Funds.

2016 Executed a bank loan to

refinance the City's PERS transition liability and to fund the Urban Renewal Alpine Avenue project.

338

			01 - GENERAL I GIV		•	•
2022 ADOPTED BUDGET	2022 APPROVED BUDGET	2022 PROPOSED BUDGET	Department : 99 - NON-DEPARTMENTAL Section : N/A Program : N/A	2021 AMENDED BUDGET	2020 ACTUAL	2019 ACTUAL
			RESOURCES			
			PROPERTY TAXES			
14,972,000	14,972,000	14,972,000	4100-05 Property Taxes - Current Permanent operating property tax levy is \$5.02 per \$1,000	14,500,000	13,664,282	13,080,836
300,000	300,000	300,000		400,000	341,926	618,473
15,272,000	15,272,000	15,272,000	TOTAL PROPERTY TAXES	14,900,000	14,006,209	13,699,308
			LICENSES AND PERMITS			
2,011,515	2,011,515	2,011,515	4205-05 Franchise Fees - McMinnville Water & Light McMinnville Water and Light Department payment-in-lieu-of property tax: 6% residential, commercial, and "regular" industrial users, 3% special class of heavy industrial users - presently only Cascade Steel Rolling Mills and Air Liquide.	1,825,000	1,909,687	1,868,128
3,500	3,500	3,500	4205-06 Franchise Fees - Miscellaneous-Telecommunications Telephone franchise fee is 7% and is allocated to General Fund Non-Departmental (4%) and Emergency Communications Fund (3%). 3% allocated to Emergency Communications Fund is dedicated to "Enhanced 911" emergency communications system.	3,500	4,984	4,522
26,600	26,600	26,600	4205-07 Franchise Fees - Frontier-Cable Cable franchise fee is 5% and is allocated to General Fund Non-Departmental (2.75%) and Telecommunications Fund (2.25%). 2.25% allocated to Telecommunications Fund is distributed to McMinnville Community Media (MCM) for managment of local public access channel.	32,000	29,877	33,969
27,075	27,075	27,075	4205-08 Franchise Fees - Frontier-Telephone Telephone franchise fee is 7% and is allocated to General Fund Non-Departmental (4%) and Emergency Communications Fund (3%). 3% allocated to Emergency Communications Fund is dedicated to "Enhanced 911" emergency communications system.	32,500	29,381	35,527
177,480	177,480	177,480	ů ,	159,000	166,965	167,097
385,000	385,000	385,000	4205-20 Franchise Fees - Recology Western Oregon Recology - Western Oregon franchise fee was increased from 3% to 4% effective October 2017 and from 4% to 5% effective July 2018	382,500	393,842	366,438
215,000	215,000	215,000	4205-25 Franchise Fees - Northwest Natural NW Natural gas franchise fee is 5%.	215,000	220,264	213,094
542,000	542,000	542,000	4205-30 Franchise Fees - McMinnville Wastewater Services Wastewater Services franchise fee is 5%.	512,000	520,155	0
275,000	275,000	275,000	4215 Marijuana Tax - Local Local City tax is based on 3% of marijuana sales	185,000	201,792	156,674

2019

2020

2021

01 - GENERAL FUND

Department : 99 - NON-DEPARTMENTAL

ACTUAL	ACTUAL	AMENDED BUDGET		Section: N/A Program: N/A	PROPOSED BUDGET	PROPOSED APPROVED ADO	
4,222	4,087	4,250	4490 Fees collect	Licenses & Permits - Misc ted for liquor licenses, bicycle licenses, vehicle permits, etc.	4,000	4,000	4,000
2,849,671	3,481,034	3,350,750		TOTAL LICENSES AND PERMITS	3,667,170	3,667,170	3,667,170
				INTERGOVERNMENTAL			
0	0	0	4545	Federal FEMA Grant	0	0	0
0	571,563	288,882	4548	Coronavirus Relief Fund (CRF)	0	0	0
38,796	36,993	38,500	State Share	OR State Cigarette Taxes and Revenue Statutory distribution of 1.7% of state imposed taxes on cigarette ted on a per capita basis to Oregon cities.	25,000	25,000	25,000
373,624	401,235	396,000	State Share	OR State Revenue Sharing and Revenue Statutory distribution of 14% of the state's liquor receipts allocated a formula basis.	400,000	400,000	400,000
562,361	599,911	585,000	State Share	OR State Liquor Taxes and Revenue Statutory distribution of 20% of the state's liquor receipts allocated as per capita basis.	635,000	635,000	635,000
119,481	150,431	167,000	State shared	OR State Marijuana Taxes d revenue - statutory distribution of 10% of state's marijuana tax receipts allocated a per capita basis	56,000	56,000	56,000
0	0	0	5010-01	Yamhill County - Other County Distributions	0	0	0
1,094,262	1,760,133	1,475,382		TOTAL INTERGOVERNMENTAL	1,116,000	1,116,000	1,116,000
				MISCELLANEOUS			
151,605	127,503	158,000		Interest hterest income earned on investments	60,000	60,000	60,000
0	0	0	6310-01	Interest - Property taxes	20,000	20,000	20,000
0	36,302	22,000	6600	Other Income	0	0	0
344,496	356,663	369,248	paying debt	Other Income - PERS Transition Liability Reimb ced PERS transition liability for lower interest rate in 2016. General Fund is service payments on refinancing loan and operating departments reimburse the nd based on the department's covered payroll.	382,293	382,293	382,293
496,101	520,468	549,248		TOTAL MISCELLANEOUS	462,293	462,293	462,293

2022

2022

2022

				UI - GENERAL FUND						
2019 ACTUAL	2020 ACTUAL	2021 AMENDED BUDGET		Department : 99 - NON-DEPAR Section : N/A Program : N/A	RTMENTA	L		2022 PROPOSED BUDGET	2022 APPROVED BUDGET	2022 ADOPTEI BUDGE
				TRANSFERS IN						
6,540	8,057	6.977	6900-05	Transfers In - Special Assessments				7,702	7,702	7,702
5,5 15	5,55	-,-	Descrip		<u>Units</u>	Amt/Unit	<u>Total</u>	, -	, -	, -
				tration and Finance personnel services	1	7,702	7,702			
			support	•	'	7,702	7,702			
392,821	337,659	339,929	6900-07	Transfers In - Transient Lodging Ta	ıx			380,429	380,429	380,429
			<u>Descrip</u>		<u>Units</u>	Amt/Unit	<u>Total</u>			
				& Finance personnel services support.	1	29,998	29,998			
		0		r 30% of transient lodging taxes collected		350,431	350,431	4 400	4 400	4 40
0	0	0	6900-15	Transfers In - Emergency Commun	ications			1,429	1,429	1,429
			<u>Descrip</u>		<u>Units</u>	Amt/Unit	<u>Total</u>			
				personnel services support.	1	1,429	1,429			
249,418	273,322	305,591	6900-20	Transfers In - Street				281,414	281,414	281,41
			<u>Descrip</u>		<u>Units</u>	Amt/Unit	<u>Total</u>			
			Enginee support	ering, Admin, & Finance personnel services	1	259,503	259,503			
				und support of Engineering operations.	1	21,911	21,911			
125,619	143,258	98,190	6900-25	Transfers In - Airport				101,582	101,582	101,582
			Descrip	<u>tion</u>	<u>Units</u>	Amt/Unit	<u>Total</u>			
			Airport I	Fund support of Engineering operations.	1	7,254	7,254			
			Enginee support	ering, Admin, & Finance personnel services	1	94,328	94,328			
173,824	191,705	144,253	6900-45	Transfers In - Transportation				109,194	109,194	109,19
			Descrip	<u>tion</u>	<u>Units</u>	Amt/Unit	<u>Total</u>			
				ortation Fund support of Engineering	1	7,523	7,523			
			•	ering, Admin, & Finance personnel services	1	101,671	101,671			
E 4 700	50,000	E0 440	support			·		47.025	47.005	47.00
54,723	59,009	56,119	6900-50	Transfers In - Park Development				47,035	47,035	47,03
			<u>Descrip</u>		<u>Units</u>	Amt/Unit	<u>Total</u>			
				Rec Admin, Admin, & Finance personnel support.	1	47,035	47,035			
44,031	66,231	68,396	6900-58	Transfers In - Urban Renewal				46,113	46,113	46,113
			Descrip	<u>tion</u>	<u>Units</u>	Amt/Unit	<u>Total</u>			
			Plannin	g personnel services support	1	46,113	46,113			
	0	•	6900-59	Transfers In - Urban Renewal Debt				0	0	C

				OI - OLINLINAL I OND						
2019 ACTUAL	2020 ACTUAL	2021 AMENDED BUDGET		Department : 99 - NON-DEPAR Section : N/A Program : N/A	RTMENTA	L		2022 PROPOSED BUDGET	2022 APPROVED BUDGET	2022 ADOPTEI BUDGE
69,875	31,404	17,331	6900-70	Transfers In - Building				18,841	18,841	18,841
			Descrip	<u>otion</u>	<u>Units</u>	Amt/Unit	<u>Total</u>			
			Engine support	ering, Admin, & Finance personnel services t.	1	18,841	18,841			
304,257	331,187	359,141	6900-75	Transfers In - Wastewater Services	;			361,697	361,697	361,697
			<u>Descrip</u>	<u>otion</u>	<u>Units</u>	Amt/Unit	<u>Total</u>			
			Wastev operati	vater Services Fund support of Engineering ons.	1	27,236	27,236			
			Engine support	ering, Admin, & Finance personnel services t.	1	334,461	334,461			
228,203	249,194	168,476	6900-77	Transfers In - Wastewater Capital				204,847	204,847	204,847
			<u>Descrip</u>	<u>otion</u>	<u>Units</u>	Amt/Unit	<u>Total</u>			
			Wastev operati	vater Capital Fund support of Engineering ons.	1	15,935	15,935			
			Engine support	ering, Admin, & Finance personnel services t.	1	188,912	188,912			
228,605	174,483	0	6900-79 Closing the	Transfers In - Ambulance Ambulance Fund and moving remaining balar	nce to the G	eneral Fund.		0	0	0
140,347	552,923	599,331		Transfers In - Insurance Services Services Fund distribution is to fund salaries ar manager in General Fund Administration Department		nefits for Hun	nan	179,333	179,333	179,333
			Descrip	<u>otion</u>	<u>Units</u>	Amt/Unit	<u>Total</u>			
			Adminis suppor	stration and Finance personnel services t.	1	65,245	65,245			
			HR-Ins	urance Service Fund distribution	1	114,088	114,088			
0	209,542	187,293	6901-59	Transfers In - Interfund Debt - Urba	ın Renewa	al Debt Ser	vice	187,297	187,297	187,297
			Descrip	<u>otion</u>	<u>Units</u>	Amt/Unit	<u>Total</u>			
			Bank lo	oan payment - Principal	1	152,120	152,120			
			Bank Id	pan payment - Interest	1	35,177	35,177			
0	174,600	619,800	6901-77	Transfers In - Interfund Debt - Was	tewater C	apital		0	0	0
2,338,400	2,802,574	2,972,827		TOTAL TRAN	SFERS II	N		1,926,913	1,926,913	1,926,913
20,477,742	22,570,418	23,248,207		TOTAL RES	OURCES			22,444,376	22,444,376	22,444,376

2019 ACTUAL	2020 ACTUAL	2021 AMENDED BUDGET	S	rtment : 99 - NON-DEPART ection : N/A ogram : N/A	MENTAI	_		2022 PROPOSED BUDGET	2022 APPROVED BUDGET	2022 ADOPTEI BUDGE
				REQUIREME	NTS					
			PERSONN	IEL SERVICES						
0	0	0	7300-40 Fringe Ben	efits - Unemployment				51,097	51,097	51,097
0	0	0		TOTAL PERSONNEI	SERV	<u>ICES</u>		51,097	51,097	51,097
			<u>MATERIAI</u>	LS AND SERVICES						
0	0	0	7750-25 Profession	al Services - County charç	jes			0	0	0
0	0	0		TOTAL MATERIALS A	ND SEF	RVICES		0	0	0
			SPECIAL I	PAYMENTS						
0	0	0	9396 Grant Pass	Through Funds				0	0	0
0	57,581	277,532	9396-05 Grant Pass	Through Funds - Corona	irus Re	lief Funds		0	0	0
0	57,581	277,532		TOTAL SPECIAL P	AYMEN	NTS		0	0	0
			DEBT SER	RVICE						
255,780	275,060	295,290		sition Liability - Principal Liability was refinanced with a	10 year b	ank loan.		316,540	316,540	316,540
88,716	81,603	73,958		sition Liability - Interest Liability was refinanced with a	10 year b	ank loan.		65,753	65,753	65,753
100,000	146,060	149,060		nue-Urban Renewal - Princissued by City in 2016-17 for co		n of Urban R	enewal	152,120	152,120	152,120
43,499	41,228	38,233		nue-Urban Renewal - Inter ssued by City in 2016-17 for co		of Urban Re	enewal	35,177	35,177	35,177
487,995	543,951	556,541		TOTAL DEBT S	ERVICE	<u> </u>		569,590	569,590	569,590
			TRANSFE	RS OUT						
728,100	893,670	900,872	9700-15 Transfers C	Out - Emergency Commun	ications			897,972	897,972	819,282
			<u>Description</u>		<u>Units</u>	Amt/Unit	<u>Total</u>			
			General Fund support for Police	r YCOM dispatching service-	1	630,553	630,553			
			General Fund support for equipment debt pmt	,	1	37,172	37,172			
			Fire	r YCOM dispatching services-	1	53,045	53,045			
			General Fund support for Ambulance	r YCOM dispatching services-	1	98,512	98,512			

2022 ADOPTE BUDGE	2022 APPROVED BUDGET	2022 PROPOSED BUDGET			L	MENTA	Department : 99 - NON-DEPART Section : N/A Program : N/A		2021 AMENDED BUDGET	2020 ACTUAL	2019 ACTUAL
C	0	0					700-58 Transfers Out - Urban Renewal	9700-58	0	0	182,630
C	0	0					700-79 Transfers Out - Ambulance	9700-79	0	0	800,000
456,881	456,881	456,881					700-80 Transfers Out - Information Systems	9700-80	456,187	408,455	350,177
			<u>Total</u>	<u>Jnit</u>	Amt/Unit	<u>Units</u>	<u>Description</u>	Desc			
			456,881	381	456,881	1	Information Systems personnel services support.	Inform			
161,621	161,621	161,621		l	Capital	ewater	701-77 Transfers Out - Interfund Debt - Was	9701-77	50,562	0	0
			<u>Total</u>	<u>Jnit</u>	Amt/Unit	<u>Units</u>	<u>Description</u>	Desc			
			37,312	312	37,312	1	Payment on 2020 Police vehicles - 3	Payn			
			38,980	980	38,980	1	Payment on 2021 Police vehicles - 3	Paym			
			53,247	247	53,247	1	Payment on 2021 Fire Dept Defibrillators	Paym			
			26,366	366	26,366	1	Payment on 2021 Fire Dept vehicle & air compressor	Payn			
			5,716	716	5,716	1	Payment on 2021 Police audio visual equipment	Payn			
1,437,784	1,516,474	1,516,474			<u>JT</u>	RS OL	TOTAL TRANSF		1,407,621	1,302,125	2,060,907
							<u>CONTINGENCIES</u>				
1,000,000	1,000,000	1,000,000					800 Contingencies	9800	1,900,000	0	0
1,000,000	1,000,000	1,000,000			<u> </u>	ENCIE	TOTAL CONTING		1,900,000	0	0
							ENDING FUND BALANCE				
685,600	685,600	685,600	Service hters.	h of S	ne Length o	ent for th	901-07 Designated End FB - General Fd - LC esignated carryover from proposed budget year to sbuseq ward Program (LOSAP), the City's retirement benefit program	Designate	508,258	711,883	655,396
1,470,823	1,377,133	1,377,133			ear, include	quent ye		9999 Undesign	111,112	4,876,208	5,847,768
2,156,423	2,062,733	2,062,733			ANCE	D BAL	TOTAL ENDING FUN		619,370	5,588,091	6,503,164
5,214,894	5,199,894	5,199,894				MENT	TOTAL REQUIR		4,761,064	7,491,748	9,052,066

2019 ACTUAL	2020 ACTUAL	2021 AMENDED BUDGET	Department : N/A Section : N/A Program : N/A	2022 PROPOSED BUDGET	2022 APPROVED BUDGET	2022 ADOPTED BUDGET
30,857,036	35,060,152	36,036,816	TOTAL RESOURCES	35,229,154	35,229,154	35,264,154
30,857,036	35,060,152	36,036,816	TOTAL REQUIREMENTS	35,229,154	35,229,154	35,264,154

SPECIAL ASSESSMENT FUND

Budget Highlights

Downtown Economic Improvement District (DEID) --- In 1986, the City Council adopted an ordinance creating an economic improvement district and authorizing assessments on properties that benefit from the district. The purpose of the special assessment in the downtown area is to promote business activity by coordinating the efforts of all property owners.

DEID assessments that are collected by the City are passed through to the McMinnville Downtown Association (MDA).

DEID assessments for 2020 through 2022 are based on a rate of \$0.75 per square foot for properties in Zone 1 of the District. Zone 1 is primarily the downtown portion of 3rd Street. For properties in Zone 2, the rate is \$0.375 per square foot. Zone 2 is primarily the downtown portion of 2nd Street and 4th Street. These are the same rates that were in effect for 2013 through 2019.

The current assessment cycle duration is from August 1, 2019 through July 31, 2022. City Council reviews the DEID ordinance at the end of the assessment cycle and determines if the DEID will be renewed and whether the rates will be increased.

The fund also is used for some grants.

- In FY2019-20 a Community Development Block Grant (CDBG) program federal grant was awarded and will continue into the FY2021-22 fiscal year.
- In FY20-21, unanticipated grants to support economic assistance grants due to the Covid pandemic were included for \$57,000 to local businesses.

Core Services

The Special Assessment Fund is a special revenue fund and is currently used to account for DEID assessments, which are committed by ordinance for a specific purpose.

Mac-Town 2032 Strategic Plan

 Use of the DEID assessments is particularly relevant to one of the goals of the Strategic Plan:

Economic Prosperity – Provide economic opportunity for all residents through sustainable growth across a balanced array of traditional and innovative industry sectors. The MDA is a key partner with the City and businesses within the District. The MDA coordinates activities, organizes marketing efforts, serves as a source of information and assistance, and recruits new businesses.

Future Challenges and Opportunities

Interest is charged to property owners who do not pay their DEID assessment in a timely manner. This interest is used to partially offset the City's administrative costs and is not passed through to the MDA.

In the context of Covid-19's cascading economic impacts, this assessment vehicle will be evaluated regarding how it can be best leveraged to support the small business within the assessment boundaries.

FY2021-22 may also ultimately include additional economic development support activities but at the time of building the budget, the City did not have sufficient information to be able to incorporate it at this time; a supplemental budget process will be used should funding become available for this type of programming.

Special Assessment Fund 2021 - 2022 Proposed Budget

Fund Cost Summary				
		2020-21 Amended	2021-22 Proposed	
	2019-20 Actual	Budget	Budget	Budget Variance
Revenue				
Beginning Fund Balance	145,086	140,779	133,979	-6,800
Intergovernmental	15,000	650,000	325,000	-325,000
Miscellaneous	2,677	3,450	1,250	-2,200
Special Assessments	53,509	60,000	60,000	0
Revenue Total	216,272	854,229	520,229	-334,000
Expenses				
Materials and Services	68,509	710,000	385,000	-325,000
Transfers Out	8,057	6,977	7,702	725

35,000

751,977

102,252

35,000

427,702

92,527

0

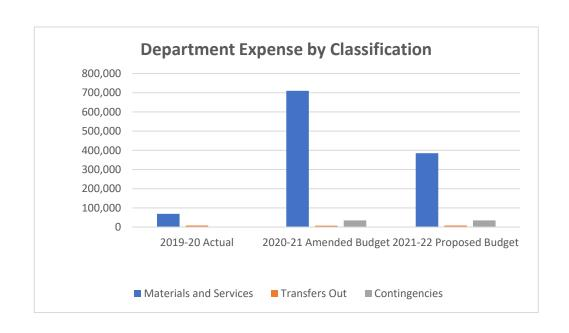
-324,275

-9,725

0

76,566

139,706



Contingencies

Expenses Total

Ending Fund Balance

1976	City Council establishes Villard Street Local Improvement District.	1992	City Council re- establishes DEID – 3rd three-year assessment district ~\$42,000.	2004	City Council re-establishes DEID – 7th three-year assessment district ~\$51,500.
1986	City Council establishes Cleveland Avenue Local Improvement District - \$77,500.	1993	City Council establishes Pacific Avenue Local Improvement District -	2007	City Council re-establishes DEID – 8th three-year assessment district.
1986	City Council establishes Downtown Economic Improvement District (DEID) — 1st three-year assessment district ~\$33,000. DEID assessments collected "passed	1995	\$30,000. City Council reestablishes DEID – 4th three-year assessment district ~\$42,000.	2010 2013	City Council re-establishes DEID – 9th three-year assessment district. DEID assessments collected passed through to MDA. City Council re-established
1987	through" to McMinnville Downtown Association (MDA). City Council establishes Michelbook Lane Local	1998	City Council establishes Burnette Road Local Improvement District - \$361,500.	_010	DEID – 10 th three-year assessment district. DEID assessments collected are passed through to MDA.
1989	Improvement District - \$71,500. City Council re-establishes DEID – 2nd three-year assessment district ~\$33,000. DEID assessments collected	1998	City Council re- establishes DEID – 5th three-year assessment district ~\$44,500.	2015	City is awarded a \$400,000 Community Development Block Grant (CDBG) for housing rehabilitation grants to low and moderate income homeowners.
1991	"passed through" to MDA. City Council establishes NE Hembree Street Local Improvement District - \$130,000.	1999 2001	City Council establishes Newby Sidewalk Local Improvement District - \$23,000. City Council re- establishes DEID – 6th	2019	City is awarded a \$500,000 Community Development Block Grant (CDBG) for housing rehabilitation in partnership with the Yamhill County Housing Authority.
1991	City Council establishes NE Newby Street Local Improvement District - \$98,000.		three-year assessment district ~\$47,000.	2021	City distributed \$57,000 in Covid-19 relief grants to local businesses.

05 - SPECIAL ASSESSMENT FUND

2019 ACTUAL	2020 ACTUAL	2021 AMENDED BUDGET	Department : N/A Section : N/A	2022 PROPOSED BUDGET	2022 APPROVED BUDGET	2022 ADOPTE BUDGE
			Program : N/A RESOURCES			
			BEGINNING FUND BALANCE			
148,632	145,086	140,779	1090 Beginning Fund Balance Estimated July 1 carryover from prior year	133,979	133,979	133,979
148,632	145,086	140,779	TOTAL BEGINNING FUND BALANG	<u>CE</u> 133,979	133,979	133,979
			INTERGOVERNMENTAL			
0	15,000	450,000	Community Development Block Grnt - 2019 Housin Rehabilitation	ng 325,000	325,000	325,000
0	0	0	American Rescue Plan	0	7,081,800	7,081,800
0	0	100,000	1548-05 Coronavirus Relief Fund (CRF) - Covid-19 Busines	s Assist Fund 0	0	C
0	0	100,000	OR Business Development Dept - Covid-19 Busine Fund	ess Assist 0	0	C
0	0	0	OR Dept of Administrative Svcs - Navigation Center	er Grant 0	0	C
0	15,000	650,000	TOTAL INTERGOVERNMENTAL	325,000	7,406,800	7,406,800
			SPECIAL ASSESSMENTS			
53,718	53,509	60,000	Downtown Economic Assessment Collections from the Downtown Economic Improvement District (DEID) Asse collected are passed through to the McMinnville Downtown Association (MD anabling ordinance.		60,000	60,000
			Budget Note: The three-year DEID Assessment District's duration is from Aululy 31, 2022.	ugust 1, 2019 to		
53,718	53,509	60,000	TOTAL SPECIAL ASSESSMENTS	60,000	60,000	60,000
			MISCELLANEOUS			
2,939	2,647	3,400	S310 Interest	1,200	1,200	1,200
55	30	50	6310-25 Interest - Assessments nterest collected on past due assessment accounts.	50	50	50
2,994	2,677	3,450	TOTAL MISCELLANEOUS	1,250	1,250	1,250

05 - SPECIAL ASSESSMENT FUND

2022 ADOPTED BUDGET	2022 APPROVED BUDGET	2022 PROPOSED BUDGET	Department : N/A Section : N/A Program : N/A	2021 AMENDED BUDGET	2020 ACTUAL	2019 ACTUAL
			REQUIREMENTS			
			MATERIALS AND SERVICES			
0	0	0	7595-05 Business Assistance Grant - Covid-19	200,000	0	0
7,081,800	7,081,800	0	7710 Materials & Supplies - Grants American Rescue Plan funds	0	0	0
60,000	60,000	60,000	8020 McMinnville Downtown Association Pass through to the McMinnville Downtown Association (MDA) of the DEID assessment collections.	60,000	53,509	53,718
325,000	325,000	325,000	Yamhill Co Affordable Housing - 2019 Community Dev Block Grant	450,000	15,000	0
7,466,800	7,466,800	385,000	TOTAL MATERIALS AND SERVICES	710,000	68,509	53,718
			TRANSFERS OUT			
7,702	7,702	7,702	9700-01 Transfers Out - General Fund	6,977	8,057	6,540
			<u>Description</u> <u>Units</u> <u>Amt/Unit</u> <u>Total</u>			
			Administration and Finance personnel services 1 7,702 7,702 support.			
7,702	7,702	7,702	TOTAL TRANSFERS OUT	6,977	8,057	6,540
			CONTINGENCIES			
35,000	35,000	35,000	9800 Contingencies	35,000	0	0
35,000	35,000	35,000	TOTAL CONTINGENCIES	35,000	0	0
			ENDING FUND BALANCE			
92,527	92,527	92,527	9999 Unappropriated Ending Fd Balance Undesignated carryover from proposed budget year to subsequent year, includes the excess (deficit) of revenues over (under) expenditures from proposed budget year operations.	102,252	139,706	145,086
92,527	92,527	92,527	TOTAL ENDING FUND BALANCE	102,252	139,706	145,086
7,602,029	7,602,029	520,229	TOTAL REQUIREMENTS	854,229	216,272	205,344

05 - SPECIAL ASSESSMENT FUND

2019 ACTUAL 205,344	2020 ACTUAL 216,272	2021 AMENDED BUDGET 854,229	Department : N/A Section : N/A Program : N/A TOTAL RESOURCES	PROPOSED BUDGET 520,229	APPROVED BUDGET 7,602,029	ADOPTED BUDGET 7,602,029
205,344	216,272	854,229	TOTAL REQUIREMENTS	520,229	7,602,029	7,602,029

TRANSIENT LODGING TAX FUND

Budget Highlights

- Cities and counties are permitted by the State of Oregon to charge a transient lodging tax (TLT) for temporary lodging at hotels, motels, bed & breakfasts, and other temporary lodgings. In 2013, the City Council adopted a TLT ordinance that assessed an 8% tax on the rent charged by a transient lodging provider. The tax is assessed on the occupant, collected by the provider, and turned over to the City of McMinnville.
- Effective August 1, 2017, the transient lodging tax rate was increased 10 percent and, effective January 1, 2018, RV parks and campgrounds were included in the definition of transient lodging tax providers.
- While Oregon law requires that at least 70% of revenue collected as transient lodging tax be used to fund tourism promotion, the remaining 30% may be appropriated at the City Council's discretion. The 2021-22 proposed budget includes a transfer of those discretionary funds to the General Fund.
- Among the revenue streams most impacted by the Covid-19 pandemic is TLT. In FY2020-21, current estimates anticipate revenues under 60% of the last complete fiscal year without Covid (FY2018-19). Current trends show revenues and stays rebounding; the FY2021-22 budget assumes revenues approaching FY2018-19 levels.

Core Services

- Visit McMinnville, a stand-alone, non-profit destination marketing organization (DMO), with the sole purpose of effectively marketing McMinnville as a tourist destination, receives 70% of the TLT.
- The 2021-22 budget will support the City's ability to focus on Visit McMinnville's activities, especially in an effort to contribute to a cohesive, long term vision and connection of our Downtown, Granary, and Alpine districts.

Mac-Town 2032 Strategic Plan

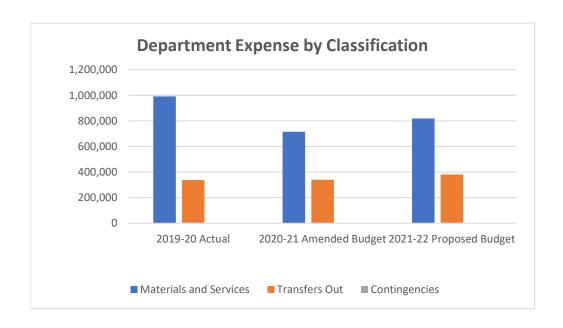
- The transient lodging tax program is particularly relevant to two of the goals identified in the Strategic Plan:
 - Economic Prosperity Provide economic opportunity for all residents through sustainable growth across a balanced array of traditional and innovative industry sectors. Visit McMinnville's marketing efforts positively impact retailers, food service and lodging providers, and the wine industry by significantly increasing tourism in McMinnville.

City Government Capacity – Strengthen the City's ability to prioritize and deliver municipal services with discipline and focus. Discretionary funds transferred to the General Fund help support administrative, public safety, and cultural services provided by the City.

Future Challenges and Opportunities

Uncertainty with tourism generally and TLT revenues specifically remains. However, evidence from actual occupancy levels in the 2021 calendar year indicate that McMinnville is well positioned to be a destination of choice for day trips and weekend getaways by previously home-bound people living on the I-5 corridor who have disposable economic resources to use for tourist activities.

Fund Cost Summary				
		2020-21 Amended	2021-22 Proposed	
	2019-20 Actual	Budget	Budget	Budget Variance
Revenue				
Beginning Fund Balance	262,486	0	0	0
Licenses and Permits	1,059,160	1,050,000	1,197,000	147,000
Miscellaneous	7,889	4,600	2,200	-2,400
Revenue Total	1,329,535	1,054,600	1,199,200	144,600
Expenses				
Materials and Services	991,876	714,671	818,771	104,100
Transfers Out	337,659	339,929	380,429	40,500
Contingencies	0	0	0	0
Expenses Total	1,329,535	1,054,600	1,199,200	144,600
Ending Fund Balance	0	0	0	0



- 2013 Transient Lodging Tax
 Ordinance No. 4974 adopted
 by City Council assessing an
 8% tax on the rent charged by
 a transient lodging provider.
- 2014 Transient Lodging Tax (TLT) collected by lodging providers beginning in January 2014.
- 2015 City Council directs TLT bylaws be revised to create a stand-alone, non-profit destination marketing organization. Visit McMinnville, to market McMinnville as a tourist destination.
- Ordinance No. 5026 adopted by City Council. TLT rate was increased from 8% to 10% effective August 1, 2017. This Ordinance also included RV parks and campgrounds in the definition of transient lodging tax providers effective January 1, 2018.
- 2020 March 2020, Governor's

 Emergency Order closes
 restaurants and bars for dinein patronage as well as
 museums, theaters and
 recreation facilities.

2022 Trends indicate revenue levels approaching the last full fiscal year prior to the pandemic are a reasonable forecast for the year.

07 - TRANSIENT LODGING TAX FUND

2022 ADOPTEI	2022 APPROVED	2022 PROPOSED	Department : N/A Section : N/A	2021 AMENDED	2020 ACTUAL	2019 ACTUAL
BUDGET	BUDGET	BUDGET	Program: N/A	BUDGET		
			RESOURCES			
			BEGINNING FUND BALANCE			
0	0	0	4090 Beginning Fund Balance Estimated July 1 carryover from prior year	0	262,486	208,750
0	0	0	TOTAL BEGINNING FUND BALANCE	0	262,486	208,750
			LICENSES AND PERMITS			
1,197,000	1,197,000	1,197,000	4220 Transient Lodging Tax Transient Lodging Taxes (TLT) are collected by lodging providers and are turned over to the City. In 2017-18, TLT rates were increased from 8% to 10% and RV parks and campgrounds became subject to the tax	1,200,000	1,059,160	1,274,661
1,197,000	1,197,000	1,197,000	TOTAL LICENSES AND PERMITS	1,200,000	1,059,160	1,274,661
			MISCELLANEOUS			
200	200	200	6310 Interest Interest on past due transient lodging tax payments	2,600	1,888	810
2,000	2,000	2,000	6600 Other Income Penalties on past due transient lodging tax payments	2,000	6,001	1,925
2,200	2,200	2,200	TOTAL MISCELLANEOUS	4,600	7,889	2,735
1,199,200	1,199,200	1,199,200	TOTAL RESOURCES	1,204,600	1,329,535	1,486,147

07 - TRANSIENT LODGING TAX FUND

				or invalidition to be						
2019 ACTUAL	2020 ACTUAL	2021 AMENDED		Department : N/A Section : N/A				2022 PROPOSED	2022 APPROVED	2022 ADOPTE
		BUDGET		Program : N/A				BUDGET	BUDGET	BUDGE
				REQUIREN	<i>IENTS</i>					
				MATERIALS AND SERVICES						
0	0	0	7660	Materials & Supplies				0	0	(
569	516	1,100	7750	Professional Services				1,100	1,100	1,100
			<u>Descri</u>	<u>ption</u>	<u>Units</u>	Amt/Unit	<u>Total</u>			
			Audit F	Fee Allocation	1	1,000	1,000			
			City-wi	de Professional Services	1	100	100			
830,271	991,360	818,571	McMinnville	Tourism Promotion & Programs odging Taxes paid to Visit McMinnville. FY20 very in order to match the accrued Q4 revenue to a andard 4 quarterly payments.				817,671	817,671	817,67
830,840	991,876	819,671		TOTAL MATERIALS	AND SEI	RVICES		818,771	818,771	818,77 <i>′</i>
				TRANSFERS OUT						
392,821	337,659	384,929	9700-01	Transfers Out - General Fund				380,429	380,429	380,429
			<u>Descri</u>	<u>ption</u>	<u>Units</u>	Amt/Unit	<u>Total</u>			
			Transfe	er 30% of transient lodging taxes collected	1	350,431	350,431			
			Admin	& Finance personnel services support.	1	29,998	29,998			
392,821	337,659	384,929		TOTAL TRANS	FERS OL	<u>JT</u>		380,429	380,429	380,429
				ENDING FUND BALANCE						
262,486	0	0	Excess of r	Unappropriated Ending Fd Balance evenue over expenditures that is carried over to y. This allows all available dollars to be spent of	subseque			0	0	
			contingency	,						
262,486	0	0	Contingency	TOTAL ENDING FU	ND BAL	ANCE		0	0	(

07 - TRANSIENT LODGING TAX FUND

2019 ACTUAL	2020 ACTUAL	2021 AMENDED BUDGET	Department : N/A Section : N/A Program : N/A	2022 PROPOSED BUDGET	2022 APPROVED BUDGET	2022 ADOPTED BUDGET
1,486,147	1,329,535	1,204,600	TOTAL RESOURCES	1,199,200	1,199,200	1,199,200
1,486,147	1,329,535	1,204,600	TOTAL REQUIREMENTS	1,199,200	1,199,200	1,199,200

TELECOMMUNICATIONS FUND

Budget Highlights

- The Telecommunications Fund is used to account for a portion of the cable franchise fees collected from Frontier Communications and Comcast Cable. The total cable franchise fee is 5% and is allocated to General Fund Non-Departmental (2.75%) and the Telecommunications Fund (2.25%). Franchise fee revenues allocated to the Telecommunications Fund are passed through to McMinnville Community Media (MCM).
- The City also receives a Public Education and Government (PEG) subscriber fee from Frontier Communications and Comcast Cable. The PEG fee is \$1 per subscriber per month. These funds are also passed through to MCM and are restricted for capital purposes.

Core Services

- McMinnville Community Media (MCM) is a non-profit organization that was formed by the McMinnville City Council. In July 2001, MCM assumed management and operation of public, education and governmental (PEG) access for the McMinnville community.
- MCM is responsible for managing and operating the community access channels as a public forum, ensuring that the channels are available for all forms of public expression, information and debate on public issues.
- MCM is also responsible for ensuring the public's access to community access channels, equipment, facilities, and media literacy training, on an equitable basis.

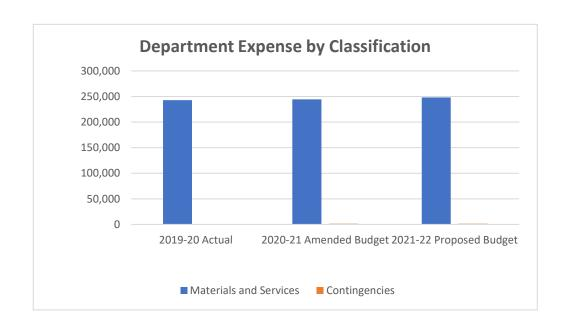
Future Challenges and Opportunities

- Cable franchise fees have had a range of actual annual variances from -2.9% to 4.0% with two of the last three years running negative for Comcast, the larger revenue source. FY20-21 revenues are anticipated to be slightly higher for Comcast while former Frontier customers are lagging prior year revenue levels. FY2021-22 revenues are anticipated to be 1% higher than FY2020-21 estimates.
- The revenue impact of Frontier's bankruptcy and its successor firm's plans and customer base level is uncertain.

Mac-Town 2032 Strategic Plan

- The City's financial support of McMinnville Community Media (MCM) is particularly relevant to one of the Strategic Plan goals:
 - Engagement and Inclusion Create a culture of acceptance and mutual respect that acknowledges differences and strives for equity. The City's contribution of telecommunications franchise fee revenue to MCM promotes diversity in community access, assuring that programming serves under-served populations and reflects a broad range of community interests.

Fund Cost Summary				
		2020-21 Amended	2021-22 Proposed	
	2019-20 Actual	Budget	Budget	Budget Variance
Revenue				
Beginning Fund Balance	1,886	1,986	1,947	-39
Licenses and Permits	242,970	244,250	248,000	3,750
Miscellaneous	47	100	20	-80
Revenue Total	244,903	246,336	249,967	3,631
Expenses				
Materials and Services	242,970	244,250	248,000	0
Contingencies	0	1,500	1,500	-80
Expenses Total	242,970	245,750	249,500	-80
Ending Fund Balance	1,933	586	467	3,711
Ending I and Balance	1,933	300	407	3,1



- 1982 Original 15-year cable television franchise agreement passed by City Council action, Ordinance 4231. New 3% franchise fee revenue dedicated to General Fund.
- Telecommunications Fund implemented in anticipation of successful completion of new franchise agreement and "past sins" negotiations with TCI Cablevision of Oregon dba AT&T Broadband.
- 2001 New franchise agreement with TCI Cablevision of Oregon dba AT&T Broadband signed and becomes effective July 1, 2001.
- 2001 New agreement raises franchise fee from 3% to 5%. City Council dedicates 2.25% of raised franchise fee to the Telecommunications Fund and 2.75% to the General Fund.
- 2001 New agreement also requires a \$1 per month per account PEG access support subscriber fee which must be spent on cable access channel capital equipment.

- 2001 City contracts with McMinnville Community Media (MCM), a non-profit corporation, newly formed to operate the local access channel.
- McMinnville Community
 Media (MCM) contracts with
 Multnomah County Television
 (MCTV) to operate the local
 access channel until MCM
 can lease space, construct
 technical connections to
 McMinnville Marketplace
 location, and open a new
 studio.
- City receives \$453,500 from TCI / AT&T a combination of \$352,500 of "past sins money", \$75,000 for MCM to begin operating the local access channel by July 1, 2001, and ~\$26,000 for move to McMinnville Marketplace.
- April 1, 2002 MCM takes over operating McMinnville's local access Channel 11 from MCTV.
- January 2003, MCM expands on-screen community bulletin board for use by local groups and organizations.

- 2005 MCM expands media literacy curriculum and creates digital learning lab for computer editing and production.
- January 2006, Major upgrade of mcm11.org website, allowing form submittal and easy access to program listings.
- Estimated "past sins" balance remaining at July 1, 2007 is ~\$120,000.
- 2008 MCM purchases a government surplus cargo van transforming it into a multi-camera mobile production truck.
- "Past sins" settlement remainder of \$32,200 and accrued interest of \$11,000 paid to MCM. Remaining accrued interest of about \$40,000 to be paid in fiscal year 2010-2011.

10 - TELECOMMUNICATIONS FUND

_			TO TELEGONIMONIOATIONS TOND			
2019 ACTUAL	2020 ACTUAL	2021 AMENDED BUDGET	Department : N/A Section : N/A Program : N/A	2022 PROPOSED BUDGET	2022 APPROVED BUDGET	2022 ADOPTE BUDGE
			RESOURCES			
			BEGINNING FUND BALANCE			
1,850	1,886	1,986	4090 Beginning Fund Balance Estimated July 1 carryover from the prior year	1,947	1,947	1,947
1,850	1,886	1,986	TOTAL BEGINNING FUND BALANCE	1,947	1,947	1,947
			LICENSES AND PERMITS			
27,793	24,445	27,000	4205-07 Franchise Fees - Frontier-Cable Cable franchise fee is 5% and is allocated to General Fund Non-Departmental (2.75%) and Telecommunications Fund (2.25%). 2.25% allocated to Telecommunications Fund is distributed to McMinnville Community Media (MCM) for management of local public access channel.	22,000	22,000	22,000
136,716	136,608	145,000	4205-15 Franchise Fees - Comcast Communications-Cable Cable franchise fee is 5% and is allocated to General Fund Non-Departmental (2.75%) and Telecommunications Fund (2.25%). 2.25% allocated to Telecommunications Fund is distributed to McMinnville Community Media (MCM) for management of local public access channel.	145,000	145,000	145,000
11,382	9,523	10,250	4275-07 Subscriber Fees - PEG - Frontier-Cable \$1 per month subscriber fee received from Frontier for public access channel capital expenditures; passed through to McMinnville Community Media (MCM).	8,000	8,000	8,000
71,809	72,394	72,000	4275-15 Subscriber Fees - PEG - Comcast-Cable \$1 per month subscriber fee received from Comcast for public access channel capital expenditures; passed through to McMinnville Community Media (MCM).	73,000	73,000	73,000
247,700	242,970	254,250	TOTAL LICENSES AND PERMITS	248,000	248,000	248,000
			MISCELLANEOUS			
36	47	100	6310 Interest	20	20	20
36	47	100	TOTAL MISCELLANEOUS	20	20	20
249,586	244,903	256,336	TOTAL RESOURCES	249,967	249,967	249,967

10 - TELECOMMUNICATIONS FUND

_	-			10 TELECOMMONICATIONS FORD			
2019 ACTUAL	2020 ACTUAL	2021 AMENDED BUDGET		Department : N/A Section : N/A Program : N/A	2022 PROPOSED BUDGET	2022 APPROVED BUDGET	2022 ADOPTE BUDGE
				REQUIREMENTS			
				MATERIALS AND SERVICES			
136,716	136,608	145,000		McMinnville Community Media - Comcast Franchise Fees-Cable able franchise fee passed through to McMinnville Community Media (MCM) for ent of local public access channel.	145,000	145,000	145,000
27,793	24,445	27,000		McMinnville Community Media - Frontier Franchise Fee-Cable able franchise fee passed through to McMinnville Community Media (MCM) for ent of local public access channel.	22,000	22,000	22,000
71,809	72,394	72,000		McMinnville Community Media - PEG Access Support-Comcast hrough to McMinnville Community Media (MCM) of the \$1 per month subscriber ed by Frontier. Fee is required to be spent on cable access channel capital .	73,000	73,000	73,000
11,382	9,523	10,250		McMinnville Community Media - PEG Access Support-Frontier hrough to McMinnville Community Media (MCM) of the \$1 per month subscriber ed by Comcast. Fee is required to be spent on cable access channel capital .	8,000	8,000	8,000
247,700	242,970	254,250		TOTAL MATERIALS AND SERVICES	248,000	248,000	248,000
				CONTINGENCIES			
0	0	1,500	9800	Contingencies	1,500	1,500	1,500
0	0	1,500		TOTAL CONTINGENCIES	1,500	1,500	1,500
				ENDING FUND BALANCE			
1,886	1,933	586	9999 Undesigna (deficit) of	Unappropriated Ending Fd Balance sted carryover from proposed budget year to subsequent year, includes excess revenues over (under) expenditures from proposed budget year operations.	467	467	467
1,886	1,933	586		TOTAL ENDING FUND BALANCE	467	467	467
249,586	244,903	256,336		TOTAL REQUIREMENTS	249,967	249,967	249,967

10 - TELECOMMUNICATIONS FUND

2019 ACTUAL	2020 ACTUAL	2021 AMENDED BUDGET	Department : N/A Section : N/A Program : N/A	2022 PROPOSED BUDGET	2022 APPROVED BUDGET	2022 ADOPTED BUDGET
249,586	244,903	256,336	TOTAL RESOURCES	249,967	249,967	249,967
249,586	244,903	256,336	TOTAL REQUIREMENTS	249,967	249,967	249,967

Budget Highlights

- Frontier Telephone Franchise Fee -The City's telephone franchise fee is 7% and is allocated to General Fund Non-Departmental (4%) and the Emergency Communications Fund (3%). The revenue allocated to the Emergency Communications Fund is dedicated to the 911 emergency communications system.
- Transfers From Other Funds Transfers from the General Fund equal \$900,872, reflecting an assumed 5% increase in the City's contribution to Yamhill Communications Agency (YCOM) for dispatch services.

The proposed 2020-21 budget also includes transfers of \$37,172 from the General Fund to make debt service payments on emergency communications equipment acquired from Motorola in 2018-19. This transfer will occur for seven years, until the debt is paid off.

Transfers for both dispatch services and payments on the communications equipment are allocated as follows:

- 85% Police
- 5% Fire
- 10% Ambulance (now part of the General Fund Fire Department)
- McMinnville Public Safety Radio System --- Provides public safety radio infrastructure for police and fire, and emergency interoperability with public works, the McMinnville School District and Linfield College. The City is collecting system user fees from McMinnville School District and Linfield, which partially pays for equipment maintenance agreements and equipment repairs.

 Emergency Operations Center (EOC) - The EOC is based in the Police Department facility and is used for major disasters.
 The communications section is based at the Fire Department and is used for smaller events like mass casualties.

Core Services

- City of McMinnville's membership contribution provides the most significant portion of YCOM's funding – 43%. The next largest member contribution is paid by Yamhill County – 37%.
- The YCOM funding formula is based on a distribution of YCOM costs; 85% law enforcement and 15% fire protection and emergency medical services

Mac-Town 2032 Strategic Plan

The City's paying for the cost of dispatch services and maintenance of emergency communications equipment is particularly relevant to one of the Strategic Plan goals:

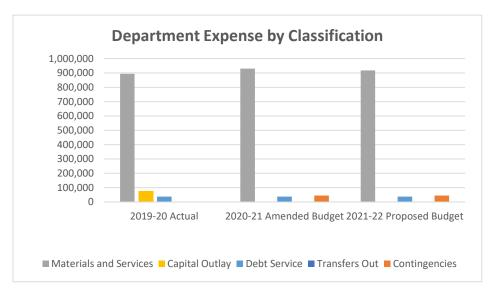
Community Safety & Resiliency – Proactively plan for and responsively maintain a safe and resilient community. Emergency communications equipment acquired in 2018-19 and partially funded with reserves from this fund will support exceptional police, fire, and emergency medical services provided to the community.

Future Challenges and Opportunities

 Identifying funding sources for maintaining and improving the public safety radio system.

Fund Cost Summary

	2019-20 Actual	2020-21 Amended Budget	2021-22 Proposed Budget	Budget Variance
Revenue				
Beginning Fund Balance	401,382	109,310	95,409	-13,901
Charges for Services	15,480	15,480	15,480	0
Intergovernmental	7,500	7,500	7,500	0
Licenses and Permits	25,782	27,000	23,500	-3,500
Miscellaneous	731	1,000	200	-800
Other Financing Source	0	0	0	0
Transfers In	893,670	900,872	897,972	-2,900
Revenue Total	1,344,545	1,061,162	1,040,061	-21,101
Expenses				
Materials and Services	894,111	930,551	917,478	-13,073
Capital Outlay	75,000	0	0	-34,174
Debt Service	37,172	37,173	37,172	34,174
Transfers Out	0	0	1,429	-13,073
Contingencies	0	45,000	45,000	10,173
Expenses Total	1,006,282	1,012,724	1,001,079	10,173
Ending Fund Balance	338,262	48,438	38,982	-31,274



- 1987

 Yamhill Communications
 Agency (YCOM) is formed
 under ORS 190. Previously
 Yamhill County and City of
 McMinnville operated joint
 emergency communication
 center in the basement of
 Yamhill County Courthouse.
 During this time, emergency
 communication expenses are a
 department in the General
 Fund.
- 1988 YCOM moves into a remodeled portion of the Police Department rent and primarily utility free.
- July 1, 1990, telephone franchise fee increased from four percent to seven percent. Franchise fee increase allowed by State of Oregon to fund enhanced 911 telephone service.
- 1990 July 1, 1990, Emergency
 Communications Fund
 implemented to receive
 additional three percent of
 telephone franchise fee
 dedicated to enhanced 911 with
 original four percent of
 telephone franchise fee
 continuing as General Fund
 revenues.

- 1990 State of Oregon shared revenues distributed from telephone tax revenue moved from General Fund to the new Emergency Communication Fund.
- 1990 YCOM City of
 McMinnville
 membership
 contribution made from
 the new Emergency
 Communication Fund.
- Communications Fund balanced by an annual transfer from the General Fund. Transfer funded 75% from General Fund property taxes, 8.75% Fire Fund property taxes, and 16.25% Ambulance Fund emergency medical service fees.
- 1992 City funds YCOM equipment purchase to move toward providing enhanced 911 \$86,800.

- YCOM Policy Board revises funding formula to allocate costs 85% to police member entities and 15% to fire member entities.
- 2004 City's first budgets to implement its Emergency Operations Center (EOC).

Fiscal Year	YCOM City Contribution
2011 – 2012	649,400
2012 – 2013	666,500
2013 – 2014	684,900
2014 – 2015	721,600
2015 – 2016	742,300
2016 - 2017	770,900
2017 - 2018	793,200
2018 - 2019	814,400
2019 - 2020	855,400
2020 - 2021	860,682
2021 - 2022	860,682

YCOM Policy Board votes to change the YCOM 190 intergovernmental agreement reorganizing the YCOM Policy Board management structure to a 5-member Executive Board. The Executive Board is comprised of one County Commissioner, one City of McMinnville representative, one "at-large" fire district member, one "at-large" city member, and the County Sheriff who also serves as Board Chairperson.

YCOM prepares to move into the City of McMinnville's new Public Safety Building.

McMinnville replaces its old Tait MPT Trunked public safety radio system with a Motorola three site, three channel simulcast system.

The City receives information that the current subscriber units (mobile and portables) are no longer serviceable. The City looks to update the Police Department's mobile radios and portables.

2019 Emergency
Communication system upgrade switches analog system to digital P25 radio system, allowing interoperability with other jurisdictions.

2019 ACTUAL	2020 ACTUAL	2021 AMENDED BUDGET	Department : N/A Section : N/A Program : N/A	2022 PROPOSED BUDGET	2022 APPROVED BUDGET	2022 ADOPTEI BUDGE
			RESOURCES			
			BEGINNING FUND BALANCE			
156,197	401,382	109,310	4090 Beginning Fund Balance Estimated July 1 carryover from the prior year	95,409	95,409	95,409
156,197	401,382	109,310	TOTAL BEGINNING FUND BALANCE	95,409	95,409	95,409
			LICENSES AND PERMITS			
3,392	3,743	3,000	4205-06 Franchise Fees - Miscellaneous-Telecommunications Telephone franchise fee is 7% and is allocated to General Fund Non-Departmental (4%) and Emergency Communications Fund (3%). 3% allocated to Emergency Communications Fund is dedicated to "Enhanced 911" emergency communications system.	3,000	3,000	3,000
26,648	22,038	24,000	4205-08 Franchise Fees - Frontier-Telephone Telephone franchise fee is 7% and is allocated to General Fund Non-Departmental (4%) and Emergency Communications Fund (3%). 3% allocated to Emergency Communications Fund is dedicated to "Enhanced 911" emergency communications system.	20,500	20,500	20,500
30,041	25,782	27,000	TOTAL LICENSES AND PERMITS	23,500	23,500	23,500
			INTERGOVERNMENTAL			
7,500	7,500	7,500	5040-05 Yamhill Communications Agency - Radio System City funds for radio equipment reserve held by Yamhill County	7,500	7,500	7,500
7,500	7,500	7,500	TOTAL INTERGOVERNMENTAL	7,500	7,500	7,500
			CHARGES FOR SERVICES			
15,990	15,480	15,480	5325 System Access Fees Fees charged for access to City's radio system.	15,480	15,480	15,598
15,990	15,480	15,480	TOTAL CHARGES FOR SERVICES	15,480	15,480	15,598
			MISCELLANEOUS			
2,485	731	1,000	6310 Interest	200	200	200
2,485	731	1,000	TOTAL MISCELLANEOUS	200	200	200

2019 ACTUAL	2020 ACTUAL	2021 AMENDED BUDGET		Department : N/A Section : N/A Program : N/A				2022 PROPOSED BUDGET	2022 APPROVED BUDGET	2022 ADOPTE BUDGE
				TRANSFERS IN						
728,100	893,670	900,872	6900-01	Transfers In - General Fund				897,972	897,972	819,282
			<u>Descrip</u>	<u>tion</u>	<u>Units</u>	Amt/Unit	<u>Total</u>			
				Fund support for Emergency Comm ent debt payment	1	37,172	37,172			
			Genera Police	Fund support for YCOM dispatching services-	1	630,553	630,553			
			Genera Fire	Fund support for YCOM dispatching services-	1	53,045	53,045			
			Genera Ambula	Fund support for YCOM dispatching services- nce	1	98,512	98,512			
89,000	0	0	6900-79	Transfers In - Ambulance				0	0	C
817,100	893,670	900,872		TOTAL TRANS	ERS IN	<u>J</u>		897,972	897,972	819,282
,029,313	1,344,545	1,061,162		TOTAL RESOL	JRCES			1,040,061	1,040,061	961,489

2019 ACTUAL	2020 ACTUAL	2021 AMENDED BUDGET		Department : N/A Section : N/A				2022 PROPOSED BUDGET	2022 APPROVED BUDGET	2022 ADOPTE BUDGE
				Program : N/A	IFNTO					
				REQUIREM	IEN 15					
				MATERIALS AND SERVICES						
3,956	3,695	11,320	7720-06	Repairs & Maintenance - Equipmen	t			11,320	11,320	11,32
			<u>Descrip</u>		<u>Units</u>	Amt/Unit	<u>Total</u>			
				t IP address for remote access	12	110	1,320			
			Repairs under c	for communications equipment not covered ontract	1	10,000	10,000			
36,178	48,765	45,781	7750	Professional Services				45,476	45,476	45,47
			Descrip	tion_	<u>Units</u>	Amt/Unit	<u>Total</u>			
			Audit Fe	ee Allocation	1	1,300	1,300			
			City-wid	e Professional Services	1	100	100			
			Day Wir	eless annual maintenance agreement	12	3,673	44,076			
0	3,294	9,750	7800	M & S Equipment				0	0	
814,445	838,357	863,700		8180-05 YCOM - Other Governmental Services City's support for dispatching emergency communication services provided by Yamhill Communications Agency (YCOM).				860,682	860,682	782,11
854,579	894,111	930,551		TOTAL MATERIALS	AND SE	RVICES		917,478	917,478	838,90
				CAPITAL OUTLAY						
0	75,000	0	8710	Equipment				0	0	
0	75,000	0		TOTAL CAPITA	L OUTL	<u>AY</u>		0	0	
				DEBT SERVICE						
0	34,538	29,125	Lease used	Equipment-Lease Purchase - Princi ment for lease authorized in 2019-20. Paymoto to purchase new mobile and portable radios for IPD's primary radio channel from analog to dig	ent due on or the Polic	e Department,	as well	30,333	30,333	30,33
	2,634	8,048	9520-10 Interest payr	Equipment-Lease Purchase - Intere ment on lease due September 15, 2020.	st			6,839	6,839	6,83
0										
0	37,172	37,173		TOTAL DEBT	SERVIC	<u>E</u>		37,172	37,172	37,17
	37,172	37,173		TOTAL DEBT S	<u>SERVICI</u>	<u>E</u>		37,172	37,172	37,17
	37,172	<u> </u>			<u>SERVICI</u>	<u>E</u>		37,172 1,429	37,172 1,429	
0	· · ·	<u> </u>	9700-01 <u>Descrip</u>	TRANSFERS OUT Transfers Out - General Fund	<u>Units</u>	Amt/Unit	<u>Total</u>	·	·	<u>`</u>
0	· · ·	<u> </u>	9700-01 <u>Descrip</u>	TRANSFERS OUT Transfers Out - General Fund			<u>Total</u> 1,429	·	·	37,17

2019 ACTUAL	2020 ACTUAL	2021 AMENDED BUDGET	Department : N/A Section : N/A Program : N/A	2022 PROPOSED BUDGET	2022 APPROVED BUDGET	2022 ADOPTED BUDGE
			CONTINGENCIES			
0	0	45,000	9800 Contingencies	45,000	45,000	45,000
0	0	45,000	TOTAL CONTINGENCIES	45,000	45,000	45,000
			ENDING FUND BALANCE			
174,733	338,262	48,438	9999 Unappropriated Ending Fd Balance Undesignated carryover from proposed budget year to subsequent year, includes excess (deficit) of revenues over (under) expenditures from proposed budget year operations	38,982	38,982	38,982
174,733	338,262	48,438	TOTAL ENDING FUND BALANCE	38,982	38,982	38,982
,029,312	1,344,544	1,061,162	TOTAL REQUIREMENTS	1,040,061	1,040,061	961,489

2019 ACTUAL	2020 ACTUAL	2021 AMENDED BUDGET	Department : N/A Section : N/A Program : N/A	2022 PROPOSED BUDGET	2022 APPROVED BUDGET	2022 ADOPTED BUDGET
1,029,313	1,344,545	1,061,162	TOTAL RESOURCES	1,040,061	1,040,061	961,489
1,029,312	1,344,545	1,061,162	TOTAL REQUIREMENTS	1,040,061	1,040,061	961,489



Budget Highlights

- The pandemic has had a significant impact on revenues for the Street Fund over the past year. Similar to the General Fund, as a cost savings measure to rebuild fund reserves, staff furloughs have been implemented. This will have an impact on the Division's ability to deliver services over the next budget cycle. Staff will be carefully monitoring revenues, and will be making adjustments to spending as the situation requires. Thus, some of the highlights discussed below will be revenue dependent; i.e. if revenues are down, these expenditures will be reduced or not implemented. This approach is consistent with the Government Capacity priority in the City's recent Strategic Plan, with a focus on the strengthening the City's ability to prioritize and deliver municipal services with discipline and focus.
- COVID-19 continues to impact the Division's operations. Force preservation strategies such as limiting vehicle to one occupant and staggering crew start times remain in place. These strategies are consistent with the Community Safety and Resiliency priority to proactively plan to responsibly maintain a safe and resilient community.
- The 2021-22 budget proposal continues the second year of funding to increase seasonal labor to address increased maintenance requirements related to newly constructed facilities.
- Winter flooding and ice storm events placed a significant strain on the Division's resources and staff. January flooding impacted roadways and drainage systems. Street crews removed tree related debris from over 380 sites around the community after the ice storm. Staff began meeting with Oregon Emergency Management (OEM) to seek FEMA reimbursement for some of this work, but at this point that funding is uncertain.

- The budget request includes funding to replace a 1996 one ton flatbed pick up. These units are used for a wide variety of tasks related to the Division's mission.
- The resources for additional labor and equipment replacement are consistent with the division's commitment to the Strategic Plan value of stewardship, and represent an effort to be responsible caretakers of our shared public assets and resources.
- The proposed budget continues to provide resources to put a high priority on localized pavement repair work. Additionally, as with past practice, funds have been transferred to the Transportation Fund to support pavement preservation projects funded through the Transportation Fund.
- The budget proposal continues to allocate funding to improve traffic signage and pavement markings throughout the community. This last year staff implemented a "driver feedback" sign program that places these radar units at strategic locations along corridors with noted speeding problems. For FY 21-22 staff has proposed purchasing two additional radar sign assemblies to expand this program.
- Staff utilizes condition rating systems for sign retro-reflectivity and pavement markings. Deficient signs and markings are identified and scheduled for replacement over the coming year, with the condition ratings used to establish priorities. Specific signage projects will include the annual nighttime retro-reflectivity surveys and resulting replacements, as well moving into the fifth phase of a five year program to upgrade residential street signage to the new federal standards. Staff will continue a program to install shared lane markings as per the adopted Transportation System plan in various locations around the community as well.

- Maintenance of storm water facilities continues to have no direct funding source and repairs are made on an emergency basis
 - The budget proposal only. continues to carry over funding for a repair/replacement culvert Edmunston Street in southwest McMinnville. Hill Road. Alpine Avenue and Old Sheridan are all roadways that have had storm water quality facilities installed in recent years. These include storm planters, infiltration swales, and detention



Street Crew Training Session

ponds. These new facilities need to be cared for on a proactive

schedule in order to maintain their effectiveness, which is a requirement of the environmental permits for these projects.

The budget continues funding for street lighting. In 2015 the City partnered with McMinnville Water and Light to develop and implement street lighting standards, which will include LED lighting fixtures as standard. LED upgrades would lead to significantly lower energy consumption, but at a higher capital cost than replacing with traditional fixtures. As a note, all new City funded street lighting improvements, either new installations or replacements, are with LED fixtures. This includes lighting recently installed along Old Sheridan. Street lighting constitutes approximately 26% of the Street Funds Materials and Services budget.

Core Services

The Division's core services are consistent with the City's Strategic Plan Value of Stewardship. This stewardship is reflected in the Division's primary mission to maintain the City's transportation system asset base. These services are also consistent with the City Government Capacity priority in that they represent the Division's ongoing efforts to identify and focus on core services. The Street Maintenance staff's primary mission is maintaining the City's transportation system. This includes approximately 113 centerline miles of street, beautification areas, undeveloped rights of way, 379

reverse frontages, alleys, and storm water conveyance, detention and treatment facilities. Maintenance includes regularly scheduled activities as well as demand-driven responses to weather, vehicular accidents, and special events.

Pavement Maintenance

- Preservation projects include pavement overlays and slurry seals. These projects are developed, designed, procured and managed by Engineering staff with support from Street Maintenance staff.
- Street repair activities include partial and full depth localized repairs, skin patches, pot hole filling and temporary cold mix repairs in inclement weather. This work is conducted with both inhouse and contract forces. This work is done in response to pavement failures, as well as in advance of planned repair or preventive maintenance work. Furlough impacts will reduce the "in-house" element of this work this budget cycle.
- Crack sealing remains an important "first defense" maintenance tactic that is cost effective and relatively inexpensive. The City owns its own crack sealing equipment and typically applies approximately 15,000 pounds of material each year on candidate streets. Furlough impacts will reduce this maintenance effort this budget cycle.

Pedestrian Facilities

- The City utilizes the Public Right of Way Accessibility Guidelines (PROWAG) as a standard in the right of way.
- Curb, gutter and sidewalk repairs: In the downtown area, sidewalk repairs are conducted adjacent to City owned properties or in a 50/50 cost share with property owners who are addressing street tree related damages. Outside of the downtown area, private property owners are responsible for sidewalks adjacent to their property. The City is responsible for curb/gutter damage, and conducts that work with both in house staff and contract forces.

- The City partners with property owners completing sidewalk repairs to install PROWAG compliant curb ramps at street intersections where needed.
- City staff installs and maintains accessible parking spaces adjacent to private residences upon an approved request.
- City staff installs and maintains on-street ADA parking spaces in the downtown core.
- PROWAG compliant ramps are installed upon request in areas where there are no ramps, or existing ramps are not compliant.

Storm Water

- Residential street sweeping by contract on a six-week schedule; arterials/bike lanes on a monthly basis; weekly downtown street sweeping by contract
- Catch basin cleaning with the Wastewater Collections crews
- Storm water quality facility maintenance.
- Residential curb side leaf collection by City crews, with approximately four pickups per year

Vehicle/Equipment Maintenance

City-owned vehicles and equipment are maintained and repaired through a work order system, with the majority of work being performed by City staff. The Public Works Division maintains 61 vehicles and 160 various pieces of equipment at the Riverside Drive facility.

Right-of-Way (ROW) maintenance

 City-owned areas are maintained on scheduled basis with a combination of City personnel, contract labor, and inmate labor.

Community Event support

 Public Works staff place barricades, hang banners, and work with local groups in staging a wide variety of community events throughout the year.

Traffic Operations

- Street signs and regulatory signs are built, installed, and maintained. Signs and pavement markings are installed on a cost-recovery basis for developers. Signs are made on request for other City departments and for major city infrastructure projects.
- Traffic signals are maintained by the Oregon Department of Transportation (ODOT) via an intergovernmental agreement.
- Pavement markings are inspected and replaced on a condition based basis.
- Roadway striping is performed with contract forces on an annual basis.
- Curb painting is performed on a three year cycle, with school zones and downtown areas painted annually.
- Staff reviews various traffic signage and parking requests and provides recommendations to Engineering.
- Furlough impacts will likely increase response times for nonsafety related traffic operations work during this budget cycle.



Carlos Ochoa – New signage installation

Street Trees

- This program supports the Planning Department's administration of the street tree ordinance, and is an element in the City's "Tree City USA" designation. Site inspections and recommendations are provided on various street tree removal/planting requests. Tree related sidewalk issues are inspected in support of Engineering's sidewalk permit program. Furlough impacts will likely extend response time these requests.
- Staff waters and prunes City owned trees; major pruning work is by contract. This work is primarily in the downtown tree zone and in beautification areas.
- Storm damaged trees in the right of way are removed and debris clean up. This work is done with both staff and contract forces.

Emergency Response

This core service is tied to the Strategic Plan Community Safety and Resiliency priority and directly works to address this priority's objective to "provide exceptional police, municipal court, fire, emergency medical services (EMS), utility services and public works". Activities are typically related to inclement weather, accidents, and hazardous materials spill responses. Tasks include anti-icing/deicing, sanding, plowing, catch basin clearing, spill clean-up, closing flooded streets, sanitary sewer/storm drainage problems, removing downed trees from rights-of-way, etc. This work is done with support from the Park Maintenance and Wastewater Conveyance System crews.

Future Challenges and Opportunities

Newberg/Dundee By-Pass Local Funding

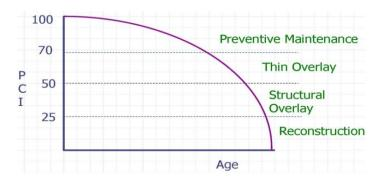
A portion of the City's gas tax revenue increase from the 2009 House Bill 2001 is dedicated to meet this obligation. Principal and interest payments will be approximately \$200,000 per year over the twenty year life of the loan. Payments began in 2017.

Maintenance Planning

- Continue using computerized maintenance management software (CMMS) to help project workloads and document maintenance activities. Utilize data to optimize street maintenance efforts. Staff will be working with Information Services to upgrade the City's existing CMMS this budget cycle.
- Continuous Improvement: As part of an on-going effort, Street Maintenance staff reviews various operations and asset maintenance activities to identify or re-affirm priorities, establish or revise condition standards and identify strong and weak performance areas.
- Plan for and implement storm water facility maintenance programs: these types of facilities will require a more proactive, planned maintenance effort as compared to existing facilities.
- Continue with various partnerships, including ODOT, Yamhill County, other Yamhill County cities and local service clubs. These partnerships are consistent with the City's mission as described in the Strategic Plan to deliver "high quality services in collaboration with partners for a prosperous, safe and livable community."

Pavement Management

- Continue to track network pavement conditions relative to available resources. Network conditions are expressed in a "Pavement Condition Index" (PCI). PCI ratings are from 0-100, with 0 a completely failed street and 100 a "like new" street. A common industry standard is that \$1 spent on preventive maintenance (slurry seal) can delay and save \$3-10 on rehabilitation (overlays) and perhaps \$30 or more on reconstruction work. Streets that are in "very good" condition have a PCI of 70 or greater.
- The City's current overall system PCI stands at 69. At this point, about 63% of the City's network meets that "very good" condition threshold.



To maintain that level will require an annual investment of approximately \$1.25 million dollars. Prior to the 2014 Transportation Bond measure, resource availability limited the City's annual investment to approximately \$525,000. Competing requirements such as the Newberg/Dundee bypass loan repayment and street lighting negatively impact that amount. While the 2014 Transportation Bond provided an infusion of approximately \$5.3 million dollars, over time, without additional resources, pavement conditions will continue to fall below the preventive maintenance threshold, leading to increased preservation costs. Additionally, the bond focused on repair and repaving efforts on neighborhood streets in poor condition. That means that facilities such as Lafayette Avenue (south of 8th Street) and 2nd Street (west of Adams), as well as other collectors, will need pavement preservation work in the very near future using Street Fund resources. House Bill 2017 will provide additional resources; however it is clear that without increasing the annual investment in the pavement network, pavement conditions will decline. As a note, House Bill 2017 requires that all cities report pavement conditions to ODOT every two years in order to receive funding. The City completed and submitted the second round of reporting in January of 2021.

Storm Water Management

As noted above there currently is no direct funding source for storm water related work. A small portion of the Wastewater Conveyance System staff's time is allocated to the Street Fund for routine cleaning and maintenance of the storm system in known problem areas. Thus there is no funding for system improvements or to address deficiencies within the system. The newly constructed storm water planters for Alpine Avenue, Hill Road and Old Sheridan Road have resulted in an increased workload for the Division. However, the City was recently notified that the Oregon DEQ has issued a mercury TMDL (total maximum daily load) limit for the Willamette River. This will require that the City create a mercury minimization plan for storm water, which will then most likely lead to the need to create a storm water utility for the community. Until that time, storm water maintenance costs will primarily remain with the Street Fund.

Aging Fleet

The Street Maintenance Division's powered rolling stock includes
 25 units with an estimated replacement value of \$1.7 million.

TYPE (# of units owned)	AVERAGE AGE
Street sweepers (1)	21 years
Utility trucks and vans (12)	21 years
Dump trucks (5)	28 years
Construction / maintenance equip (7) **	21 years**

^{**} Includes backhoes, right-of-way mower, tractors, water truck/flusher, and roller.

- Staff will continue to use a methodology that identifies replacement candidates based on condition, usage and need, and not just age. Replacement strategies can range from equipment replacements to re-evaluating operations to determining least cost options (contracts, rentals, lease, etc.).
- The use of repurposed units, as well as the acquisition of surplus units from other agencies (McMinnville Water and Light) has proven to be a useful strategy for the Street Fund. Over the past several years the Division has purchased and re-purposed units from other City departments as well as McMinnville Water and Light. This is good public fleet practice, and provides a value to the public in that units that are no longer useful in one role can be repurposed to another.

However, as the fleet continues to age, the challenge will be to regularly assess reliability, repair costs and functionality for various fleet units, including those used in emergency operations, and assess the most effective manner to fund their replacement. This results in another pressing demand for resources that impacts available funding for pavement preservation investments. Thus, developing a funding strategy within the available resources to continue to update the fleet continues to be a priority.

F 700	Ctroat Ciana maintainad
5,732	Street Signs maintained
835	Stop Signs
93,802 lineal ft	Yellow Curb, approximately ½ maintained yearly
13,101 lineal ft	Stop Bar Pavement Markings
153	Crosswalks
210	Pavement Marking Arrows
563	Misc. Pavement Markings – legends, bike lanes, RR crossings
15,000 pounds	Crack Sealant Applied annually
1.3 miles	Gravel Streets maintained

Accessibility

- Continue to partner with residents and businesses during sidewalk repairs to install PROWAG compliant curb ramps.
- Maintain accessible parking stalls throughout downtown area
- Continue to upgrade curb ramps along with street overlays as per Federal requirements. This work typically comprises 30-35% of the total construction cost of a typical pavement overlay project.
- Continue work to identifying pedestrian access challenges throughout the community and in the downtown core, and address as opportunities arise.



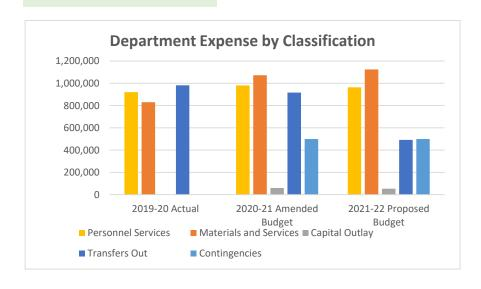
Jeff York - National Public Works Week

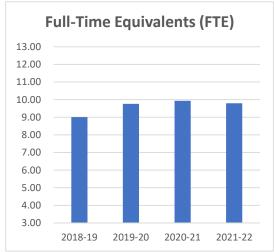
Street Fund

Fund Cost	Summary
-----------	---------

		2020-21 Amended	2021-22 Proposed	
	2019-20 Actual	Budget	Budget	Budget Variance
Revenue				
Beginning Fund Balance	2,089,468	1,520,117	1,364,613	-155,504
Intergovernmental	2,359,577	2,675,000	2,600,000	-75,000
Licenses and Permits	6	50	50	0
Miscellaneous	38,347	50,700	20,000	-30,700
Transfers In	21,156	22,889	5,777	-17,112
Revenue Total	4,508,553	4,268,756	3,990,440	-278,316
Expenses				
Personnel Services	921,096	981,149	964,070	-17,079
Materials and Services	829,987	1,072,602	1,124,934	52,332
Capital Outlay	531	60,000	53,277	-6,723
Transfers Out	982,820	916,212	492,055	28,530
Contingencies	0	500,000	500,000	-45,642
Expenses Total	2,734,435	3,529,963	3,134,336	11,418
Ending Fund Balance	1,774,118	738,793	856,104	-289,734

	Adopted 2018-19	Adopted 2019-20	Adopted 2020-21	Proposed 2021-22
Full-Time Equivalents (FTE)	9.01	9.76	9.93	9.79





Core Services

High Priority Services

- Maintain the City's street system asset base, including:
 - o Pavement maintenance
 - Traffic control installation and maintenance
 - Pedestrian facility maintenance
 - Right-of-way vegetation and street tree management
 - o Storm system management
 - o Vehicle/equipment maintenance
- Emergency response to various incidents (weather related, accidents, etc) alongside Park Maintenance and Conveyance System field staff.

Medium High Priority Services

• Community event/volunteer support

1962	Street Department has a 1950 pickup, 1949 dump truck, John Deere mower, and operates with 4 FTE's.	1997	Public Works Superintendent assumes managerial responsibility over parks maintenance.	2007	Computerized maintenance management program implemented, including a work order system and an
1976	Downtown core area tree planting completed.	1997	City of McMinnville awarded "Tree CityUSA".		asset management system.
1986	Crack Sealing Program begins on city streets to prolong street life.	2003	Retrofitted 19 Americans with Disability Act (ADA) approved wheelchair ramps in school zones.	2007	Decorative antique street lights installed along 3 rd Street, with new watering systems; cooperative effort
1987	Public Works Superintendent assumes managerial	2004	Street Department maintains 97 miles of		between MDA, MW&L and the Street Division.
	responsibility over streets and sewer operations.		streets.	2007	City awarded "Tree City USA" designation for the 10 th
1990	Leaf Pickup Program starts to help keep storm drains clear during winter rainy periods.	2005 Street Department maintains 100 miles of streets.		2008	consecutive year. Public Works crews responded to a 40-year snow
1990	City maintains 64 miles of paved streets.	2005	200 new street signs were installed.	2008	& ice event in December. First slurry seal project on
1994	Public Works Shops undergo remodel and office modular	2006	Street, Parks Maintenance, and		city streets to prolong street life.
	units set-up to develop office work areas.		Wastewater Collection Crews responded to 20 high water and 58 MPH	2009	Completed regulatory sign updates from newly
1994	Street sweeping function partially contracted.		wind-related calls due to December 14 th storm event.		implemented annual nighttime retro reflectivity ratings. Conducted second
1996	Seal Coating Program on city streets initiated to prolong street life.		Gvont.		annual rating on 1,450 regulatory signs as mandated by the Federal Highway Administration.

2010	In 20 th year of annual Leaf Collection program, Street Maintenance crews removed	2012	Pedestrian crossing at 15 th & Evans for McMinnville High school is improved with new	2016	As part of succession planning, Senior Utility Worker position implemented.
	approximately 2,855 cubic yards of leaves from McMinnville's streets.		ADA curb ramps, curb and gutter and landscaping.	201 7	City awarded "Tree City USA" designation for the 20 th
2010		2012	2 nd & Fleishauer intersection		consecutive year.
2010	Pavement management software system purchased to help track pavement conditions and develop preservation strategies for street network.		school safety improvements include new ADA curb ramps, signage, striping and new continental style crosswalks	2019	Utility Worker I position added to increase capacity to maintain new transportation system elements built with 2014
		2013	Pedestrian safety		Transportation bond.
2010	Implemented the use of liquid deicer on streets as a tool during snow and ice events.		improvements installed at mid block crossings on SW Filbert and SW Cypress	2019	Baker Creek Road re-striped from Crimson Court to Hill Road to add bike lanes and center left
2011	City utilizes "warm mix" asphalt		adjacent to Linear Park system, including new		turn lane.
	technology for the first time, paving Fenton Street from W. 2 nd to Wallace Road.		continental style crosswalks, signage and pedestrian paddles.	2020	Implemented a Driver Feedback program with the purchase of two Radar Driver Feedback
2011	8 th Street railroad crossing upgrading in partnership with Portland and Western Railroad. Improvements include concrete crossing panels and new pedestrian crossings.	2014	Public Works crews in partnership with local contractors responded to a major February snowstorm, utilizing liquid deicer, abrasives and road graders		Signs. These signs are pole mounted and will be rotated throughout the City in corridors that have been identified as having excessive speed concerns or complaints.
2012	2 nd & Hill intersection safety		to keep snow routes open.		
	improvements are completed in a joint project with Yamhill County. Intersection converted to a four	2015	Began upgrade of street name signs on arterial and collector streets to 6 inch		

period.

upper and lower case letters as recommended by Federal Highway Administration. Work

to be completed over a 3 year

way stop with new pavement markings on all four approaches.

20 - STREET FUND

					-	•
2022 ADOPTED BUDGET	2022 APPROVED BUDGET	2022 PROPOSED BUDGET		2021 AMENDED BUDGET	2020 ACTUAL	2019 ACTUAL
			RESOURCES			
			LANCE			
1,364,613	1,364,613	1,364,613	BLANCE	1,520,117 4090	2,089,468	2,097,924
1,304,013	1,304,013	1,304,013		Estimated J	2,009,400	2,091,924
1,364,613	1,364,613	1,364,613	GINNING FUND BALANCE	1,520,117	2,089,468	2,097,924
			<u>IITS</u>			
50	50	50		50 4300	6	16
50	50	50	ICENSES AND PERMITS	50	6	16
			<u>AL</u>			
0	0	0		0 4545	0	0
0	0	0	(CRF)	0 4548	42,986	0
2,600,000	2,600,000	2,600,000	ees, weight-mile taxes) distributed monthly to	2,675,000 4740 State highw cities on a p	2,316,591	2,474,381
2,600,000	2,600,000	2,600,000	NTERGOVERNMENTAL	2,675,000	2,359,577	2,474,381
15,000	15,000	15,000		45,700 6310	32,563	38,005
5,000	5,000	5,000		5,000 6600	5,784	8,888
20,000	20,000	20,000	L MISCELLANEOUS	50,700	38,347	46,893
5,777	5,777	5,777	Services	22,889 6900-85	21,156	5,337
			<u>Units</u> <u>Amt/Unit</u> <u>Total</u> 1 5,777 5,777	<u>Descrip</u> HR-Ins		
5,777	5,777	5,777	AL TRANSFERS IN	22,889	21,156	5,337
3,990,440	3,990,440	3,990,440	TAL RESOURCES	4,268,756	4,508,553	4,624,551

20 - STREET FUND

				20 - 31KLL1 1 0ND			
2019 ACTUAL	2020 ACTUAL	2021 AMENDED BUDGET		Department : N/A Section : N/A Program : N/A	2022 PROPOSED BUDGET	2022 APPROVED BUDGET	2022 ADOPTEI BUDGE
				REQUIREMENTS			
				PERSONNEL SERVICES			
1,446	1,172	0	7000	Salaries & Wages	0	0	0
445,650	496,602	511,766	Supervisor - Supervisor - Supervisor - Mechanic - Senior Utility Senior Utility Utility Worke Utility Worke Utility Worke	Salaries & Wages - Regular Full Time dent - Public Works - 0.50 FTE - Street Maintenance - 0.05 FTE - Park Maintenance - 0.05 FTE - SS & SD Maintenance - 0.10 FTE Public Works - 0.45 FTE y Worker - Street - 1.00 FTE y Worker - WWS - 0.10 FTE er II - Street - 3.00 FTE er II - Street - 1.00 FTE er I - Street - 1.00 FTE Support Specialist - Public Works - 0.50 FTE	496,334	496,334	496,334
42,449	38,122	56,140	7000-15	Salaries & Wages - Temporary Streets - 1.74 FTE	53,100	53,100	53,100
7,902	9,804	8,100	7000-20	Salaries & Wages - Overtime	7,500	7,500	7,500
320	1,170	1,320	7000-37	Salaries & Wages - Medical Opt Out Incentive	120	120	120
1,381	389	0	7300	Fringe Benefits	0	0	0
29,581	32,745	35,791	7300-05	Fringe Benefits - FICA - Social Security	33,702	33,702	33,702
6,918	7,658	8,371	7300-06	Fringe Benefits - FICA - Medicare	8,079	8,079	8,079
113,110	149,158	163,141	7300-15	Fringe Benefits - PERS - OPSRP - IAP	164,171	164,171	164,171
0	0	0	7300-16	Fringe Benefits - PERS Employer Incentive Program	0	0	0
104,692	118,798	126,292	7300-20	Fringe Benefits - Medical Insurance	131,574	131,574	131,574
18,308	18,525	17,525	7300-22	Fringe Benefits - VEBA Plan	18,500	18,500	18,500
755	870	864	7300-25	Fringe Benefits - Life Insurance	864	864	864
2,409	2,699	2,770	7300-30	Fringe Benefits - Long Term Disability	2,680	2,680	2,680
28,068	43,057	47,841	7300-35	Fringe Benefits - Workers' Compensation Insurance	46,221	46,221	46,221
205	204	227	7300-37	Fringe Benefits - Workers' Benefit Fund	224	224	224
109	123	1,001	7300-40	Fringe Benefits - Unemployment	1,001	1,001	1,001
803,302	921,096	981,149		TOTAL PERSONNEL SERVICES	964,070	964,070	964,070
				MATERIALS AND SERVICES			
1,602	877	1,500	7530	Training	1,250	1,250	1,250

20 - STREET FUND

2019 ACTUAL	2020 ACTUAL	2021 AMENDED BUDGET		Department : N/A Section : N/A Program : N/A				2022 PROPOSED BUDGET	2022 APPROVED BUDGET	2022 ADOPTEI BUDGE
1,012	766	1,000	7540 Costs share					1,100	1,100	1,100
3,839	2,987	5,700	7550	, , , , , , , , , , , , , , , , , , , ,					5,000	5,000
20,857	20,553	22,000	7590	Fuel - Vehicle & Equipment				18,000	18,000	18,000
13,384	13,448	15,000	7600	Electric & Natural Gas				13,500	13,500	13,500
59,700	63,200	65,500	7610-05	Insurance - Liability				66,800	66,800	66,800
7,700	8,300	9,600	7610-10	Insurance - Property				10,000	10,000	10,000
5,891	6,852	11,600	7620	Telecommunications				11,600	11,600	11,600
2,079	2,394	2,400	7650	Janitorial				2,900	2,900	2,900
15,492	16,746	17,000	7660	Materials & Supplies				17,500	17,500	17,500
47,025	53,266	80,000		Repairs & Maintenance d supplies for street maintenance activities				78,500	78,500	78,500
0	0	0	7720-05	Repairs & Maintenance - Inventory-I	nterDept	Projects		0	0	0
17,109	32,641	27,500	7720-06	Repairs & Maintenance - Equipment				27,500	27,500	27,500
0	0	0	7720-07	Repairs & Maintenance - Inventory-I	Equipme	nt		0	0	0
1,392	5,442	7,500	7720-10 Street Maint maintenance	Repairs & Maintenance - Building M enance Section's shared cost of Public Works s.			unds	5,000	5,000	5,000
0	0	0	7720-14	Repairs & Maintenance - Vehicles				0	0	0
4,734	4,716	7,500	7720-28 Materials an right-of-way	Repairs & Maintenance - Right of W d supplies for maintenance of right-of-way and		areas within	city street	6,000	6,000	6,000
19,190	40,182	40,000	7720-30	Repairs & Maintenance - Sidewalks construction of city sidewalks and wheelchair ra	ımps.			40,000	40,000	40,000
7,515	4,913	10,000	7720-32 Oregon Depowned traffic	Repairs & Maintenance - Traffic Signartment of Transportation (ODOT) contract for signals.		al maintenan	ce of City-	10,000	10,000	10,000
0	43,778	100,000	7720-35	Repairs & Maintenance - Storm Drai e storm drainage system within the public right-				100,000	100,000	100,000
4,576	9,936	18,900	7750	Professional Services				19,520	19,520	19,520
			Section City-wid Miscella	tion ee Allocation 125 Admin Fee le Professional Services aneous professional services ent Rating services	<u>Units</u> 1 1 1 1	Amt/Unit 3,000 120 400 10,000 6,000	Total 3,000 120 400 10,000 6,000			
			Faveille	ent Rating services	1	6,000	0,000			

City of McMinnville Budget Document Report

20 - STREET FUND

aget Bocament Report		20-SIREEL FUND								
2019 2020 ACTUAL ACTUAL		2021 Department : N/A AMENDED Section : N/A BUDGET Program : N/A					2022 PROPOSED BUDGET	2022 APPROVED BUDGET	2022 ADOPTEI BUDGE	
			Various cor	Program : N/A attract services with private companies and other	striping					
			Various contract services with private companies and other agencies for sweeping, striping, mowing, street repair, landscape, maintenance, snow removal, etc.							
			<u>Descri</u>	<u>otion</u>	<u>Units</u>	Amt/Unit	<u>Total</u>			
			Downto	own Sweeping	1	20,000	20,000			
			Citywide Sweeping			175,000	175,000			
			Inmate	Work Crew	1	3,600	3,600			
			Striping	•	1	25,000	25,000			
				Removal Services	1	5,000	5,000			
		Pavement Repairs			1	100,000	100,000			
			Backflo	ow Testing	1	1,200	1,200			
1,727	3,087	3,700		M & S Equipment ous small equipment for operations and mainter	nance			3,000	3,000	3,000
497	599	3,000	3,000 7800-42 M & S Equipment - Shop Miscellaneous small equipment and tools for shop operations and maintenance						1,000	1,000
5,194	4,690	6,982	7840 I.S. Fund m	M & S Computer Charges aterials & supplies costs shared city-wide				7,044	7,044	7,044
9,090	11,311	12,120	7840-75	M & S Computer Charges - Street				9,920	9,920	9,920
			Descrip	<u>otion</u>	<u>Units</u>	Amt/Unit	<u>Total</u>			
			Hansei Maint,	n sewer database 25%-shared with Eng,Park WWS	1	3,500	3,500			
			_	rcview 17%-shared with lan,Eng,ParkMaint,WWS	1	2,200	2,200			
			Street	Saver maintenance subscription	1	3,500	3,500			
			Office 3	365 licensing	3	240	720			
23,979	12,998	34,500		Signs ng materials and supplies, along with replacem	ent of dowr	ntown parking	g signage.	34,000	34,000	34,00
			<u>Descri</u>	<u>otion</u>	<u>Units</u>	Amt/Unit	<u>Total</u>			
			Sign M	aintenance Materials	1	22,000	22,000			
			Solar p	ole mounted radar sign assemblies	2	6,000	12,000			
252,648	269,265	285,000	McMinnville	8200 Street & Parking Lot Lighting McMinnville Water & Light Department charges for electrical service, installation of new luminaries, and cost of material for maintenance of street lights.					291,000	291,00
0	7,660	15,000	8210 Street Tree Program The street tree program includes activities related to planting, removal and pruning of street trees in the downtown core. It also includes work on right of way trees around the community related to storm damage, including clean-up, pruning, and removals.					15,000	15,000	15,000
739,059	829,987	1,072,602	TOTAL MATERIALS AND SERVICES					1,124,934	1,124,934	1,124,934
		· · ·								

20 - STREET FUND

J	•			ZU - STREET TOND						
2019 ACTUAL	2020 ACTUAL	2021 AMENDED BUDGET	Section : N/A			2022 PROPOSED BUDGET	2022 APPROVED BUDGET	2022 ADOPTED BUDGET		
				CAPITAL OUTLAY						
164,029	0	55,000	8710	Equipment				47,500	47,500	47,500
			Descript	ion	<u>Units</u>	Amt/Unit	<u>Total</u>			
			1 Ton Fl	atbed pickup (replaces 1996 unit)	1	47,500	47,500			
0	531	0	8750 I.S. Fund cap	Capital Outlay Computer Charges pital outlay costs shared city-wide				777	777	777
0	0	5,000	8750-75	Capital Outlay Computer Charges -	Street			5,000	5,000	5,000
164,029	531	60,000	TOTAL CAPITAL OUTLAY				53,277	53,277	53,277	
				TRANSFERS OUT						
249,418	273,322	305,591	9700-01	Transfers Out - General Fund				281,414	281,414	281,414
			<u>Descript</u>		<u>Units</u>	Amt/Unit	<u>Total</u>			
				und support of Engineering operations.	1	21,911	21,911			
			Enginee support.	ring, Admin, & Finance personnel services	1	259,503	259,503			
570,000	700,000	600,000	9700-45	Transfers Out - Transportation				200,000	200,000	200,000
			<u>Descript</u>	<u>ion</u>	<u>Units</u>	Amt/Unit	<u>Total</u>			
			Gas tax revenues used to fund Transportation Freezenses.		1	200,000	200,000			
9,276	9,498	10,621	9700-80	Transfers Out - Information System	ıs			10,641	10,641	10,641
			<u>Descript</u>		<u>Units</u>	Amt/Unit	<u>Total</u>			
				ion Systems personnel services support.	1	10,641	10,641			
828,694	982,820	916,212		TOTAL TRANS	FERS O	<u>JT</u>		492,055	492,055	492,055
				<u>CONTINGENCIES</u>						
0	0	500,000	9800	Contingencies				500,000	500,000	500,000
0	0	500,000		TOTAL CONTINGENCIES				500,000	500,000	500,000
				ENDING FUND BALANCE						
2,089,468	1,774,118	738,793	Undesignate	Unappropriated Ending Fd Balance Undesignated carryover from proposed budget year to subsequent year, includes the excess (deficit) of revenues over (under) expenditures from proposed budget year operations.					856,104	856,104
2,089,468	1,774,118	738,793	TOTAL ENDING FUND BALANCE					856,104	856,104	856,104
4,624,552	4,508,553	4,268,756	TOTAL REQUIREMENTS					3,990,440	3,990,440	3,990,440

20 - STREET FUND

2019 ACTUAL	2020 ACTUAL	2021 AMENDED BUDGET	Department : N/A Section : N/A Program : N/A	2022 PROPOSED BUDGET	2022 APPROVED BUDGET	2022 ADOPTED BUDGET
4,624,551	4,508,553	4,268,756	TOTAL RESOURCES	3,990,440	3,990,440	3,990,440
4,624,552	4,508,553	4,268,756	TOTAL REQUIREMENTS	3,990,440	3,990,440	3,990,440

AIRPORT MAINTENANCE FUND

Airport Layout Map

Budget Highlights

- Fixed Based Operations (FBO) services are being provided by Potcake Aviation which is working out of a temporary office.
- The 2021-22 budget includes FAA grant funding to complete the construction of the Apron & Taxiway Rehabilitation project (no City match required).
- The 2021-22 includes funding to continue managing and removing potential and known obstructions in the runway approach slopes.
- The 2021-22 budget includes both increased revenues and building maintenance commitments outlined in the new long term lease with the Oregon State Police.
- These projects will help meet Strategic Plan goal of Economic Prosperity and the objective of improving systems for economic mobility and inclusion.



Since 1948, the McMinnville Municipal Airport (MMV) has benefited from 26 federal grants totaling over \$19.6 million dollars.

Core Services

The airport is owned by the City of McMinnville and is included in the National Plan of Integrated Airport Systems, making it eligible for federal funding. McMinnville Municipal Airport, designated by airport code MMV, occupies approximately 461 acres of land.

- MMV is classified as a "Category II Urban General Aviation Airport" in the 2007 Oregon Aviation Plan. As such, MMV is a significant component in the statewide transportation system, and functions to accommodate corporate aviation activities (including business jets and helicopters), and other general aviation activities.
- The adopted 2004 Airport Layout Plan (ALP) identifies the current and future airport facility needs, and the improvements necessary to maintain a safe and efficient airport.
- The adopted "Minimum Standards for Commercial Aeronautical Activities" for the airport provide guidance and standards for current and future commercial activities and leases at the airport.
- MMV is a regional airport that supports the regional economy by connecting McMinnville and Yamhill County to statewide and interstate markets.
- There are several onsite services at MMV that support corporate and general aviation activities, including fixed-wing/rotary-wing flight instruction; aircraft/avionics maintenance; aircraft storage; self-piloted business flights; corporate flights; and personal flying.



There are 121 based aircraft at the McMinnville Municipal Airport.

- Per the FAA's Northwest Mountain Regional Airport Plan (2011), MMV was the third busiest (of nine) regional airports in Oregon, with an estimated 63,500 total aircraft operations during FAA fiscal year 2009.
- Airport Fund resources are used to maintain all facilities and equipment owned by the City. This includes hangars; the FBO building; the Oregon State Police building; and airfield infrastructure, including the runway, taxiways, lighting, and grounds.

Future Challenges and Opportunities

- City owned buildings and facilities (including hangers, maintenance hangars, and hanger taxiways) are in need of repair and replacement. These projects are low in priority for FAA grant funding and, therefore, must be funded by City or private resources. Very little, if any, Airport Maintenance Fund revenue is available for these projects.
- The airport has attempted to be totally self-supporting. However, due to the limited revenue generation, the City has had to come up with creative funding sources, such as the partnership with Evergreen Aviation which funded the City's required 5% match for the 17-35 Runway/Taxiway project completed in 2010; the successful procurement of a ConnectOregon V grant in 2014 which funded the City's required 10% match for the runway 4-22 project; and successful procurement of 7.5% of matching funds through the Oregon Department of Aviation Critical Oregon Airport Relief (COAR) grant). With all property tax supported funds struggling for revenues, it is more critical than ever that additional revenues are generated from other sources.
- FAA regulations continue to change. Security measures will likely increase in the future putting additional strain on Airport Maintenance Fund revenues.
- FBO needs and siting study was completed and adopted by the Airport Commission and City Council, but no funding is available to move forward with recommended plan. Potcake Aviation is moving forward with their own plan for a new FBO facility and is currently operation out of a temporary facility.



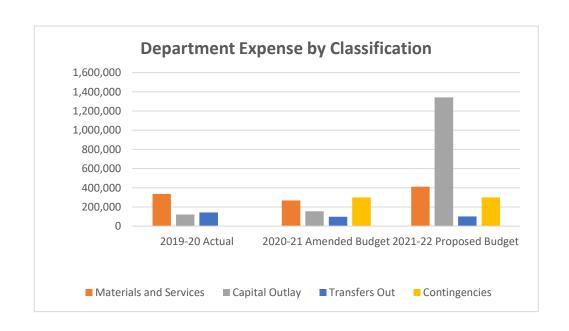
Obsta Moshinston Post Fish & Mildill

Threatened species such as the "Streaked Horn Lark" pose significant environmental challenges related to airport development and improvement projects.

2021 - 2022 Proposed Budget

Fund	Cost	Summary
------	------	---------

. unu cool cummary	2040 20 Actual	2020-21 Amended	2021-22 Proposed	Dudget Verience
	2019-20 Actual	Budget	Budget	Budget Variance
Revenue				
Beginning Fund Balance	-33,780	502,357	433,296	-69,061
Charges for Services	345,459	322,100	351,602	29,502
Intergovernmental	837,136	13,500	1,559,207	1,545,707
Miscellaneous	15,718	13,400	12,500	-900
Transfers In	0	155,000	0	-155,000
Revenue Total	1,164,533	1,006,357	2,356,605	1,350,248
Expenses				
Materials and Services	336,501	268,150	410,425	142,275
Capital Outlay	121,860	155,000	1,341,382	1,186,382
Transfers Out	143,258	98,190	101,582	3,392
Contingencies	0	300,000	300,000	0
Expenses Total	601,619	821,340	2,153,389	1,332,049
Ending Fund Balance	562,914	185,017	203,216	18,199



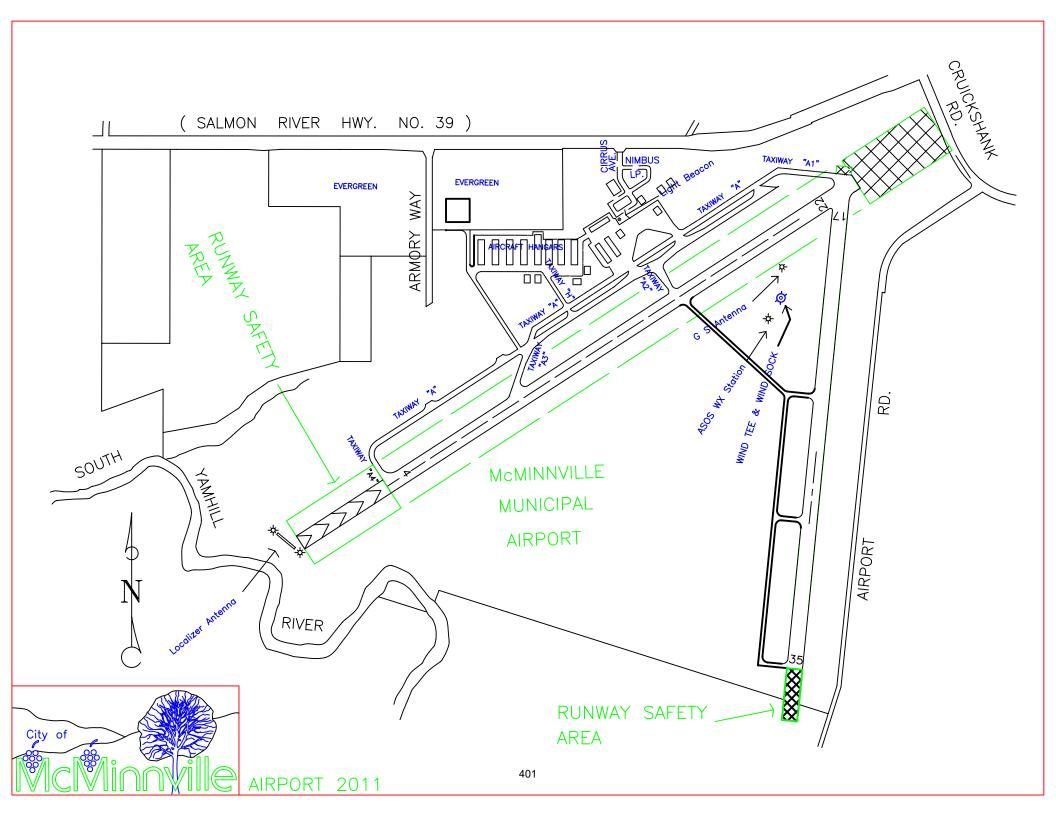
Core Services

High Priority Services

- Maintain the City's airport asset base, including:
 - o Airport Layout Plan project development and completion
 - o Contract Airport Manager coordination
 - Land lease and airport tenant management

1942	McMinnville Municipal Airport constructed as national defense project for World War II. The airport property is acquired (fee title) by the City	2003	Runway Protection Zone (RPZ) Tree Topping Project completed at a cost of \$165,000 – 90% FAA-AIP Grant funded.	2008	City and Oregon State Police reach agreement on lease terms on the former FAA Flight Services Station Building.
	in 1942 and the federal government constructs the airport and airfield facilities.	2004	Apron Expansion Project completed at a cost of \$490,000 – 90% FAA-AIP	2008	New taxiway to Evergreen hangar and reconstruction of Runway 17/35 completed.
1957	East Hangar is constructed.		Grant funded.	2009	Remodel of the former FAA
1973	Airport Layout Plan (ALP) and Master Plan is written.	2005	Completed Oregon Department of Aviation (ODA) sponsored		Flight Service Station for the Oregon State Police is completed. OSP occupies
1982	Voters pass 6-year bond levy to construct Automated Flight Service Building - \$700,000.		runway/taxiway seal coat project, paid off above- ground fuel tanks, and		90% of the building on a long term lease.
1987	Annual \$60,000 Transfer to Debt Service Fund eliminated.		completed major runway lighting repairs.	2010	Completion of the 17/35 Runway/Taxiway project at a cost of \$4.4mil.
1992	Main runway 4/22 reconstructed at cost of \$1,375,000 – 90% Federal Aviation Administration –	2006	FAA contracts out Flight Services to Lockheed- Martin. Flight Services Station to close.	2014	City successfully applies for a Connect Oregon V Grant for the City's 10% share of matching funds for an almost
	Airport Improvement Projects (FAA-AIP) Grant funded.	2006	City and Evergreen Aviation reach agreement on partnership for major airport		\$8M Runway re-construction project.
1999	New AVGAS and Jet A above ground fuel tanks installed		improvements.	2016	Konect Aviation takes over as Fixed Base Operator
	using lease/purchase 7-year financing.	2007	Environmental and design work begin for major airport		(FBO) and contract Airport Manager.
2001	Airport Taxiway Improvement Project completed at a cost of \$1,900,000 – 90% FAA – AIP Grant funded.		improvements.	2017	Potcake Aviation takes over as Fixed Base Operator (FBO) and contract Airport Manager.

- Primary Runway 4/22
 reconstructed at a cost of
 \$8.4M 90% Federal Aviation
 Administration Airport
 Improvement Projects (FAAAIP). 10% Matching funds
 paid by ConnectOregon V
 Grant.
- 2019 The Oregon International
 Airshow hosts a successful
 three day airshow at MMV,
 featuring the RAF Red Arrows.



25 - AIRPORT MAINTENANCE FUND

get Documen	пторогт			25 - AIRPORT MAINTENANCE FUND				
2019 ACTUAL	2020 ACTUAL	2021 AMENDED BUDGET		Department : N/A Section : N/A Program : N/A	2022 PROPOSED BUDGET	2022 APPROVED BUDGET	2022 ADOPTED BUDGET	
				RESOURCES				
				BEGINNING FUND BALANCE				
0	0	0	4025-02	Designated Begin FB-Airport Fd - Capital Replacement Reserve	0	0	(
-185,124	-33,780	502,357		Beginning Fund Balance uly 1 carryover from prior year	433,296	433,296	433,296	
-185,124	-33,780	502,357		TOTAL BEGINNING FUND BALANCE	433,296	433,296	433,29	
				INTERGOVERNMENTAL				
582,822	822,399	13,500	FY21: FAA	FAA Grant grant 3-41-0036-018-2018 (90% FAA, 7.5% COAR grant, 2.5% City) grant 3-41-0036-019-2020 (100% FAA, no City match)	1,467,207 1,467,207 1,46		1,467,20	
0	0	0	4580-20 FY22: FAA	FAA Grant - CARES Act Airport Grant 69,000 A grant 3-41-0036-020-2020 (100% FAA, no City match)		69,000	69,00	
0	0	0	4580-21 FY22: FAA 9	FAA Grant - CRRSA-Coronavirus Response & Rel grant 3-41-0036-021-2021 (100% FAA, no City match)	23,000	23,000	23,00	
72,883	0	0	4775-10	ODOT State Grants - Connect Oregon	0	0	0	
4,152	14,737	0	4790 FY21: Critical	OR Aviation Department Grant al Oregon Airport Relief (COAR) Program grant 2018-MMV-00015	0	0 0		
659,857	837,136	13,500		TOTAL INTERGOVERNMENTAL	1,559,207	1,559,207	1,559,20	
				CHARGES FOR SERVICES				
67,039	68,845	66,500	5400-05	Property Rentals - Crop Share & USDA	70,800	70,800	70,80	
63,595	64,917	60,600	5400-10	Property Rentals - Land Leases	66,800	66,800	66,80	
134,864	153,099	137,600	5400-15	Property Rentals - OSP Building	155,202	155,202	155,20	
8,728	8,040	10,300	5400-20	Property Rentals - Fixed Base Operator Lease	9,800	9,800	9,80	
53,600	50,558	47,100	5400-25	Property Rentals - City Hangar	49,000	49,000	49,00	
327,826	345,459	322,100		TOTAL CHARGES FOR SERVICES	351,602	351,602	351,60	
				MISCELLANEOUS				
1,669	3,162	400	6310	Interest	2,500	2,500	2,50	
4,197	2,500	0	6600	Other Income	0	0		
7,788	10,056	13,000	6600-40	Other Income - Fuel Flowage Fees	10,000	10,000	10,00	
13,653	15,718	13,400		TOTAL MISCELLANEOUS	12,500	12,500	12,50	
				TRANSFERS IN				
0	0	155,000	6901-77	Transfers In - Interfund Debt - Wastewater Capital	0	0	(

City of McMinnville Budget Document Report

25 - AIRPORT MAINTENANCE FUND

2019 ACTUAL	2020 ACTUAL	2021 AMENDED BUDGET	Department : N/A Section : N/A Program : N/A	2022 PROPOSED BUDGET	2022 APPROVED BUDGET	2022 ADOPTED BUDGET
0	0	155,000	TOTAL TRANSFERS IN	0	0	0
816,211	1,164,533	1,006,357	TOTAL RESOURCES	2,356,605	2,356,605	2,356,605

25 - AIRPORT MAINTENANCE FUND

2019 ACTUAL	2020 ACTUAL	2021 AMENDED BUDGET		Department : N/A Section : N/A Program : N/A				2022 PROPOSED BUDGET	2022 APPROVED BUDGET	2022 ADOPTEI BUDGE
				REQUIREM	ENTS					
				MATERIALS AND SERVICES						
12,375	6,700	8,500	7610-05	Insurance - Liability				8,800	8,800	8,800
4,800	5,200	11,900	7610-10	Insurance - Property				12,000	12,000	12,000
469	1,210	4,150	7660 Airport restro	Materials & Supplies com, janitorial and office supplies, miscellaneou	ıs permits			4,000	4,000	4,000
69,787	25,330	70,000	7720-40	Repairs & Maintenance - Runway/Ta	xiway			70,000	70,000	70,00
			Descript		<u>Units</u>	Amt/Unit	<u>Total</u>			
			Airport (Grounds Mowing	1	30,000	30,000			
				neous Repairs - Minor Paving, Painting, Etc	1	20,000	20,000			
			Airport (Obstruction Removal	1	20,000	20,000			
10,802	10,195	18,000	7740-05	Rental Property Repair & Maint - Bui	lding			18,100	18,100	18,10
			Descript	<u>tion</u>	<u>Units</u>	Amt/Unit	<u>Total</u>			
			Liability	Insurance Premiums	1	3,100	3,100			
			Miscella Etc	neous Repairs, Maintenance, Landscaping,	1	15,000	15,000			
58,241	69,006	77,500	7740-10	Rental Property Repair & Maint - OS	P			38,600	38,600	38,60
			Descrip	<u>tion</u>	<u>Units</u>	Amt/Unit	<u>Total</u>			
			Liability	Insurance Premiums	1	700	700			
			Property	/ Insurance Premiums	1	3,400	3,400			
			Generat	Office Heat Pump (RTU #3) Replacement & tor Wiring	1	10,000	10,000			
				ant Office Heat Pump (RTU #5) Replacement	1	7,000	7,000			
				neous Building Repairs, Landscaping, Etc	1	17,500	17,500			
15,849	952	10,000	7740-15	Rental Property Repair & Maint - Fue	el Tanks			10,000	10,000	10,00
49,054	44,325	41,600	7750	Professional Services				42,600	42,600	42,60
			<u>Descrip</u>	<u>tion</u>	<u>Units</u>	Amt/Unit	<u>Total</u>			
			Audit Fe	ee Allocation	1	1,500	1,500			
			City-wid	e Professional Services	1	100	100			
				t Airport Management	1	36,000	36,000			
			Miscella	neous Professional Services	1	5,000	5,000			
99,608	0	0	7760-45	Professional Svcs - Plan/Study - Env Svc	/ironme	ntal Design	& Const	0	0	(
93,292	167,346	15,000	7770-53 Apron rehab	Professional Services - Projects - Aprilitation/reconstruction project construction serv				194,825	194,825	194,82
7,815	6,237	11,500		Airport Lighting area lighting maintena	ince and p	oower costs.		11,500	11,500	11,50

City of McMinnville Budget Document Report

25 - AIRPORT MAINTENANCE FUND

•	•		23 - AIN ON MAINTENANCE FOND			
2019 ACTUAL	2020 ACTUAL	2021 AMENDED BUDGET	Section . NA	2022 PROPOSED BUDGET	2022 APPROVED BUDGET	2022 ADOPTEI BUDGE
			Program : NA			
422,092	336,501	268,150	TOTAL MATERIALS AND SERVICES	410,425	410,425	410,425
			CAPITAL OUTLAY			
133,155	121,860	155,000	8920 Land Improvements FY21: JetA fuel tank replacement FY22: Electrical to City Hangars (CARES Act Grant)	69,000	69,000	69,000
129,885	0	0	8920-10 Land Improvements - FAA - Runway & Taxiway Const	0	0	0
0	0	0	8920-11 Land Improvements - FAA - Apron Rehab Construction Apron Rehabilitation Project Construction (100% FAA Grant)	1,272,382	1,272,382	1,272,382
39,240	0	0	8920-15 Land Improvements - Leasee Improvements	0	0	0
302,280	121,860	155,000	TOTAL CAPITAL OUTLAY	1,341,382	1,341,382	1,341,382
			TRANSFERS OUT			
125,619	143,258	98,190	9700-01 Transfers Out - General Fund	101,582	101,582	101,582
			DescriptionUnitsAmt/UnitTotalAirport Fund support of Engineering operations.17,2547,254Engineering, Admin, & Finance personnel services support.194,32894,328			
0	0	0	9701-77 Transfers Out - Interfund Debt - Wastewater Capital	0	0	0
125,619	143,258	98,190	TOTAL TRANSFERS OUT	101,582	101,582	101,582
			CONTINGENCIES			
0	0	300,000	9800 Contingencies	300,000	300,000	300,000
0	0	300,000	TOTAL CONTINGENCIES	300,000	300,000	300,000
			ENDING FUND BALANCE			
0	0	0	9925-02 Designated End FB - Airport Fd - Capital Replacement Reserve	0	0	0
-33,780	562,914	185,017	9999 Unappropriated Ending Fd Balance Undesignated carryover from proposed budget year to subsequent year, includes the excess (deficit) of revenues over (under) expenditures from proposed budget year operations.	203,216	203,216	203,216
-33,780	562,914	185,017	TOTAL ENDING FUND BALANCE	203,216	203,216	203,216
816,211	1,164,533	1,006,357	TOTAL REQUIREMENTS	2,356,605	2,356,605	2,356,605

25 - AIRPORT MAINTENANCE FUND

2019 ACTUAL	2020 ACTUAL	2021 AMENDED BUDGET	Department : N/A Section : N/A Program : N/A	2022 PROPOSED BUDGET	2022 APPROVED BUDGET	2022 ADOPTED BUDGET
816,211	1,164,533	1,006,357	TOTAL RESOURCES	2,356,605	2,356,605	2,356,605
816,211	1,164,533	1,006,357	TOTAL REQUIREMENTS	2,356,605	2,356,605	2,356,605

TRANSPORTATION FUND

Budget Highlights

- Planned capital improvements during fiscal year 2021-22 include:
 - \$ 85,000 for repaving NE 18th Street, between NE Hembree Street and NE McDonald Lane as part of the NE High School Sanitary Sewer Rehabilitation Project. This is the last of the pavement preservation projects identified in the voter approved 2014 transportation bond measure;
 - \$200,000 for the application of slurry sealcoat to various City streets; and
 - \$500,000 for the design and installation of a new traffic signal at the Baker Creek Road / Michelbook Lane intersection.
- The 2021-22 proposed budget includes \$ 250,000 to begin the update of the City's Transportation System Plan.
- Also included in the 2021-22 budget proposal is the \$201,248 principal & interest payment on the ODOT loan for the City's portion of the Newberg Dundee bypass project. The City will use a portion of our allocated Federal Surface Transportation Program (STP) funds to cover the scheduled loan payment. The remainder of the City's STP funds will be aggregated with future STP allotments and fund exchanged with ODOT in a future fiscal year to help pay for street preservation work.

Core Services

- Capital improvements to the City's transportation system that increase the system capacity.
- Contracted maintenance projects that extend the life of the City's transportation system.

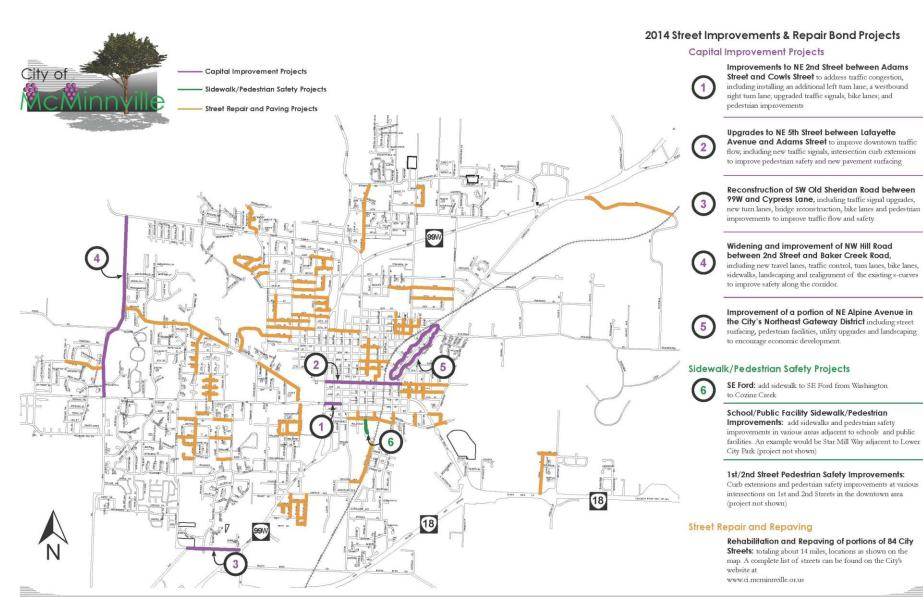
Future Challenges and Opportunities

 Develop an implementation plan to address the transportation capital needs identified in the updated Transportation System Plan.





In early 2021, the \$4.8-million Old Sheridan Road Improvements project was completed. improving vehicular, pedestrian, and bicycle safety between SE Cypress Lane and Highway 99W. This project was the last of the five major Capital Improvements identified in the transportation bond measure approved by the voters in 2014.



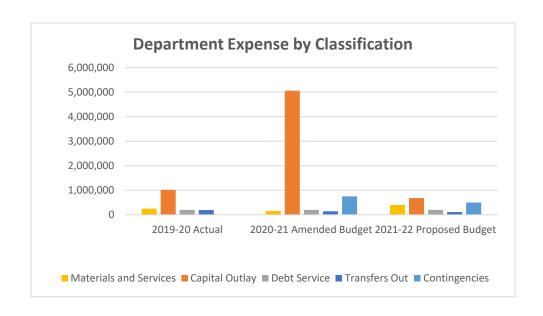
Measure #36-165 | Election Information

2021 - 2022 Proposed Budget

Transportation Fund

Fund Cost Summary

,	2019-20 Actual	2020-21 Amended Budget	2021-22 Proposed Budget	Budget Variance
Revenue		<u> </u>		
Beginning Fund Balance	5,699,016	5,509,663	2,983,528	-2,526,135
Charges for Services	744,944	400,000	400,000	0
Intergovernmental	201,248	1,201,248	201,248	-1,000,000
Miscellaneous	118,464	109,400	34,000	-75,400
Other Financing Source	0	0	0	0
Transfers In	700,000	600,000	200,000	-400,000
Revenue Total	7,463,672	7,820,311	3,818,776	-4,001,535
Expenses				
Materials and Services	249,233	157,900	398,500	240,600
Capital Outlay	1,018,195	5,060,000	685,000	-4,375,000
Debt Service	201,248	201,249	201,248	-1
Transfers Out	191,705	144,253	109,194	-35,059
Contingencies	0	750,000	500,000	-250,000
Expenses Total	1,660,381	6,313,402	1,893,942	-250,000
Ending Fund Balance	5,803,291	1,506,909	1,924,834	-3,751,535



1856 1900	The "McMinnville Town Plat" drawn establishing the streets in the area generally bounded by Adams Street / 1st Street / Evans Street / 5th Street. In the early 1900's, many of the downtown area streets constructed.	1983	Voters pass 3-year street and traffic signal serial levy - \$140,000 per year. Voters pass 3-year serial levy for street maintenance, street repairs, and traffic signals - \$105,000 per year.	1995	City Council adopts Resolution 1995-14 establishing system development charges (SDC) for street, traffic control, and pedestrian facilities. The resolution sets a rate of \$125 per equivalent trip length for new development.
1950	Approximately 15 miles of City streets mostly from the downtown area north to 15 th Street - both east and west of Adams / Baker Streets.	1990	Approximately 64 miles of City streets development taking place along the West Second Street corridor; in the McDonald Lane area north of 99W; in the 3-mile Lane / Kingwood area;	1995 1996	Transportation Fund implemented to account for SDCs and street capital projects. McMinnville voters approve an expanded 10-
1970	Approximately 40 miles of City streets Growth occurred in the Michelbook Land / Baker Creek Road area; along McDonald and McDaniel Lanes; near Linfield; and in the Fellows /	1994 1995	and in the McMinnville Industrial Promotion industrial area. City adopts "Transportation Master Plan." May 1995, voters failed		year general obligation bond measure for street improvements, overlays, and school zone safety projects - \$7,415,000. Expanded measure includes Lafayette Avenue and passes by 965 votes.
1975	Brockwood area. Voters pass 5-year roadway serial levy - \$120,000 per year.	<i>,</i> ,,,,,,,,,,,,,,,,,,,,,,,,,,,,,,,,,,,	10-year transportation debt service bond levy by 5 votes - \$5,995,000.	1997	West 2 nd Street improved with bike lanes, sidewalks, and a traffic signal at Michelbook Lane - bond
1980	Voters pass 3-year street and traffic signal serial levy - \$140,000 per year.				project.

- 1997 Baker Creek Road
 extension project
 completed linking Baker
 Creek Road more directly
 with Hwy 99W bond
 project.
- 1999 In 1999 / 2000, Lafayette Avenue improvements constructed - bond project.
- 2000 Pedestrian improvements along Fellows Street west of 99W are installed bond project.
- city Council adopts
 resolution adjusting the
 transportation SDC rate to
 \$146 per equivalent trip
 length for new
 development.

2007 City
Council adopts resolution
adjusting the
transportation SDC rate to
\$149 per equivalent trip
length for new
development.

Working through the
Oregon Department of
Transportation, the City
accessed approximately
\$700,000 in federal
economic stimulus funds
to complete asphalt
overlays on 2.25 miles of

City collector streets and to upgrade about 140 corner curb ramps to current standards.

- 2010 City Council adopts the update to the City's Transportation System Plan that addresses both current and future local transportation needs.
- traffic signal at the intersection of Lafayette
 Avenue / Orchard Avenue was energized, greatly improving the traffic flow at that location.
- 2013 City Council authorizes
 Mayor to accept ODOT's
 terms & conditions on
 proposed Oregon
 Transportation
 Infrastructure bank loan
 for City's share of local
 funding match for the
 Newberg-Dundee bypass
 project.
- 2014 The voters approved ballot measure 36-165, including \$24-million of needed transportation capital, street repair and repaving, and pedestrian safety improvements.

- The City worked with the School District to identify needed pedestrian safety improvements near schools and other public facilities. In 2017, the City completed \$1.2-million of work to sidewalks and crosswalks in many areas of the community, including:
 - Adding sidewalk along Ford Street south of 1st Street:
 - Upgrades to the Fellows Street / Agee Street crossing;
 - Installation of sidewalk and crossing improvements along South Davis Street (Alethea Way to Cleveland Avenue);
 - Upgrades to the Michelbook Lane / Ash Street crossing;
 - Upgrades to the Galloway Street / 15th Street crossing;
 - Completion of the Star Mill Way - Wallace Road sidewalk: and
 - Sidewalk improvements along Grandhaven Street (Lucas Drirve to Grandhaven Drive)



2017 The NE 5th Street
Improvement Project is
completed, the first of the
five capital improvement
projects identified in the
voter approved
transportation bond
measure, improving safety
in the corridor and
providing an alternate
east west connection in



2018 The Alpine Avenue
Improvements Project is
completed, the second of
the five capital
improvement projects
identified in the voter
approved transportation
bond measure.



Pedestrian Safety
Improvements project is completed, the third of the five capital improvement projects identified in the voter approved transportation bond measure.



2019 The NW Hill Road Improvements Project is completed, the fourth of the five capital improvement projects identified in the voter approved transportation bond measure.



The Old Sheridan Road Improvements project is completed, the last of the five capital improvement projects identified in the voter approved transportation bond measure.

2021



45 - TRANSPORTATION FUND

2022 ADOPTED BUDGET	2022 APPROVED BUDGET	2022 PROPOSED BUDGET	Section : N/A	2021 AMENDED BUDGET	2020 ACTUAL	2019 ACTUAL
			RESOURCES			
			BEGINNING FUND BALANCE			
0	0	0	· · · · · · · · · · · · · · · · · · ·	2,834,865	2,533,096	2,243,937
0	0	0	4045-15 Designated Begin FB-Transport Fd - Bond Proceeds Proceeds carried forward from GO bonds designated for projects, as defined in November 2014 ballot measure	2,281,360	3,112,267	8,300,612
2,983,528	2,983,528	2,983,528	4090 Beginning Fund Balance Estimated July 1 undesignated carryover from prior year	393,438	53,653	-174,077
2,983,528	2,983,528	2,983,528	TOTAL BEGINNING FUND BALANCE	5,509,663	5,699,016	10,370,473
			INTERGOVERNMENTAL			
201,248 201,248 201,248			4810 OR Federal Exchange - TEA 21 The City exchanges its Federal Surface Transportation Program (STP) allocations for State funds. For FY22, the amount includes fund exchange to cover the principal/interest on the ODOT loan for the City's share of the Newberg/Dundee Bypass (\$201,428).	1,201,248	201,248	201,248
201,248	201,248	201,248	TOTAL INTERGOVERNMENTAL	1,201,248	201,248	201,248
			CHARGES FOR SERVICES			
400,000	400,000	400,000	5500 System Development Charges Transportation system development charges (SDC) received from new development. Oregon Revised Statutes require transportation SDCs be used to fund projects that increase the city's transportation system capacity.	400,000	744,944	664,848
400,000	400,000	400,000	TOTAL CHARGES FOR SERVICES	400,000	744,944	664,848
			MISCELLANEOUS			
24,000	24,000	24,000	6310 Interest	79,600	63,363	41,092
10,000	10,000	10,000	6310-30 Interest - Bond	29,800	55,101	149,844
0	0	0	6600 Other Income	0	0	0
34,000	34,000	34,000	TOTAL MISCELLANEOUS	109,400	118,464	190,936
			TRANSFERS IN			
200,000	200,000	200,000	Description Gas tax revenues used to fund Transportation Fund expenses. Description Units Amt/Unit Total 1 200,000 200,000	600,000	700,000	570,000
200,000	200,000	200,000	TOTAL TRANSFERS IN	600,000	700,000	570,000

City of McMinnville Budget Document Report

45 - TRANSPORTATION FUND

2019 ACTUAL	2020 ACTUAL	2021 AMENDED BUDGET	Department : N/A Section : N/A Program : N/A	2022 PROPOSED BUDGET	2022 APPROVED BUDGET	2022 ADOPTED BUDGET
11,997,505	7,463,672	7,820,311	TOTAL RESOURCES	3,818,776	3,818,776	3,818,776

45 - TRANSPORTATION FUND

2019 ACTUAL	2020 ACTUAL	2021 AMENDED BUDGET		Department : N/A Section : N/A Program : N/ A				2022 PROPOSED BUDGET	2022 APPROVED BUDGET	2022 ADOPTEI BUDGE
				-	UIREMENTS					
				MATERIALS AND SERVICE	CES CES					
69,797	41,645	52,900	7750	Professional Services				48,500	48,500	48,500
			Descript		<u>Units</u>	Amt/Unit	<u>Total</u>			
				e Allocation e Professional Services	1	10,000 500	10,000 500			
			•	Parkway Committee Support	1	18,000	18,000			
				neous Consulting Services	1	20,000	20,000			
0	0	0	7750-57	Professional Services - Fina	ncing Administra	ation		0	0	(
0	0	0	7760-10 Transportation	Professional Svcs - Plan/Stu on System Plan Update (FY22 - FY 23		ion System	Plan	250,000	250,000	250,00
0	0	0	7770-20	Professional Services - Proje signal		d & Michel	book	100,000	100,000	100,00
0	0	0	Traffic study 7770-65	and engineering design for new traffice Professional Services - Projection	•	a Daniasan	ant.	0	0	
0	-			-	-		ient	_		
4,263	0	_	7770-67	Professional Services - Proje		_		0	0	
10,189	0		7770-70	Professional Services - Proje		•		0	0	(
47,492	0	0	7770-73	Professional Services - Proje		-	nts	0	0	
336,190	207,588	105,000	7770-74 Consulting s	Professional Services - Projectivices related to Old Sheridan Road			asure)	0	0	(
467,931	249,233	157,900		TOTAL MATER	RIALS AND SE	RVICES		398,500	398,500	398,50
				CAPITAL OUTLAY						
0	0	0	9000-20 Installation o	Traffic Signals - Baker Cr Rd f new traffic signal.	I & Michelbook			400,000	400,000	400,000
93,692	116,745	0	9020-05 Slurry seal a	Street Resurfacing - Seal Co pplication on various City streets.	ating			200,000	200,000	200,00
0	50	1,500,000		Street Resurfacing - Contract verlay of various City streets, primarily		ge resources		0	0	(
800,252	396,844	60,000	9020-20 Street repair	Street Resurfacing - Bond M and repaving projects	easure			85,000	85,000	85,00
22,798	0	0	9030-05	Street Improvements - 2nd S	Street			0	0	(
14,769	0	0	9030-06	Street Improvements - 5th St	treet			0	0	(
2,598,287	6,590	0	9030-08	Street Improvements - Hill R	oad North			0	0	
0	497,966	3,500,000		Street Improvements - Old S				0	0	(

45 - TRANSPORTATION FUND

2040	2020	2024	Department : N/A		2022	2022	2022
2019 ACTUAL	2020 ACTUAL	2021 AMENDED	Section: N/A		2022 PROPOSED	2022 APPROVED	2022 ADOPTED
		BUDGET	Program : N/A		BUDGET	BUDGET	BUDGET
1,890,937	0	0	030-11 Street Improvements - 1st & 2nd Street Pedestrian		0	0	0
34,750	0	0	030-12 Street Improvements - Pedestrian & Safety		0	0	0
0	0	0	1150-05 Developer Reimbursement - Storm Drainage Developer reimbursements for oversizing storm drainage systems that benefit future equirements of the city beyond a particular development's immediate storm drainage	re growth	0	0	0
5,455,486	1,018,195	5,060,000	TOTAL CAPITAL OUTLAY	ige needs.	685,000	685,000	685,000
0,100,100	.,010,100		DEBT SERVICE				
454 400	457.000	404 400			4.40.007	440.007	4.40.007
154,409	157,899	161,468	1472-05 ODOT Loan - Newberg/Dundee Bypass - Principal Payment on ODOT loan for Phase I of project		146,097	146,097	146,097
46,839	43,349	39,781	1472-10 ODOT Loan - Newberg/Dundee Bypass - Interest nterest payment for City's loan balance		55,151	55,151	55,151
201,248	201,248	201,249	TOTAL DEBT SERVICE		201,248	201,248	201,248
			TRANSFERS OUT				
173,824	191,705	144,253	700-01 Transfers Out - General Fund		109,194	109,194	109,194
			DescriptionUnitsAmt/UnitTransportation Fund support of Engineering operations.17,523	<u>Total</u> 7,523			
			Engineering, Admin, & Finance personnel services support. 1 101,671	101,671			
173,824	191,705	144,253	TOTAL TRANSFERS OUT		109,194	109,194	109,194
			<u>CONTINGENCIES</u>				
0	0	750,000	800 Contingencies		500,000	500,000	500,000
0	0	750,000	TOTAL CONTINGENCIES		500,000	500,000	500,000
			ENDING FUND BALANCE				
2,533,096	3,044,236	1,200,924	Designated End FB - Transport Fd - Transportation SDC Designated system development charge (SDC) carryover from proposed budget you be ubsequent year; accumulation of transportation SDC revenues will be MORE that can sportation SDC expenditures since the implementation of the transportation SDC and the system of the transportation SDC expenditures since the implementation of the transportation since the implementation of the transportation since the implementation of the transportation since the implementation since the	ear to n qualifying	0	0	0
3,112,267	2,352,288	0	945-15 Designated End FB - Transport Fd - Bond Proceeds is anticipated that all bond proceeds will be spent in 2018-19		0	0	0
53,652	406,768	305,985	·	20	1,924,834	1,924,834	1,924,834
5,699,016	5,803,291	1,506,909	TOTAL ENDING FUND BALANCE		1,924,834	1,924,834	1,924,834
11,997,504	7,463,672	7,820,311	TOTAL REQUIREMENTS		3,818,776	3,818,776	3,818,776
, ,	,,	,,	TOTAL REGURENTO		,, -	,, -	,,

City of McMinnville Budget Document Report

45 - TRANSPORTATION FUND

2019 ACTUAL	2020 ACTUAL	2021 AMENDED BUDGET	Department : N/A Section : N/A Program : N/A	2022 PROPOSED BUDGET	2022 APPROVED BUDGET	2022 ADOPTED BUDGET
11,997,505	7,463,672	7,820,311	TOTAL RESOURCES	3,818,776	3,818,776	3,818,776
11,997,504	7,463,672	7,820,311	TOTAL REQUIREMENTS	3,818,776	3,818,776	3,818,776

PARK DEVELOPMENT FUND

Budget Highlights

- The Park Development Fund's main funding source has been the voter approved \$9.1 million parks bond measure from 2000. That funding source is slated to be paid off in 2021. Other sources of revenue for this fund include potential grants and Parks SDC's.
- The opening of the new Jay Pearson Neighborhood park project in 2019 marked the first barrier free park in McMinnville.

Future Challenges and Opportunities

- The 1999 Master Plan paved the way for great park projects and it has served our community very well over the years. After almost 20 years, it needs to be updated to create a vision for the next 20 years of park development in McMinnville. The Planning Commission work plan tentatively has this planning effort occurring around 2023 within existing resources. This timeframe could be accelerated if additional funding or grants are obtained.
- Through the master planning process, new or improved funding sources for park acquisition, development and maintenance should be determined. In addition, the Parks SDC methodology should be reviewed along with potentially expanding who pays Parks SDC's. Currently residential permits pay Parks SDC's but commercial and industrial permits do not.
- The community has an expectation that parks will continue to develop, that unfinished park projects will be completed, and that deteriorating or deferred projects will be funded and completed. At this time, they are not adequately funded.
- The buildable lands analysis and future conversations related to the urban growth boundary continue to be a challenge for providing open spaces in McMinnville. The community set a standard of 14 acres of open space per thousand population back in 1999 and we have not achieved that and given the lack of available land that community standard remains at risk.

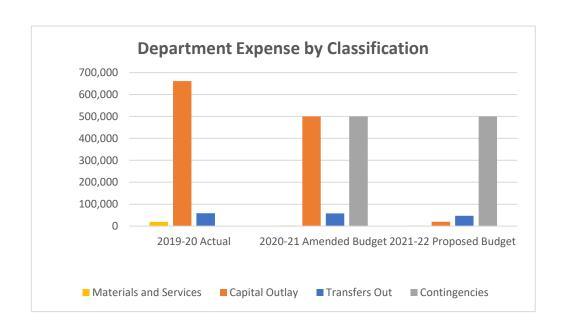
Mac-Town 2032 Strategic Plan in Park Development

- Continuing on the path of ensuring there are barrier free parks and recreational amenities for people of all abilities should be at the forefront of future park development (Engagement and Inclusion). Leading with diversity, equity and inclusion in all of our plans is not only best management practices but reflects our values as a city.
- Open spaces and natural areas contribute significantly to economic prosperity and quality of life. As cities grow, it is essential to provide open space amenities in walking distance to housing. A successful plan for open space will look at networks, connectors, natural areas, active and passive recreation spaces as well as ensuring equitable and inclusive access to well maintained and diverse outdoor spaces.

Park Development Fund

Fund	Cost	Summary	7
-------------	------	---------	---

	2019-20 Actual	2020-21 Amended Budget	2021-22 Proposed Budget	Budget Variance
Revenue				
Beginning Fund Balance	1,215,820	1,249,209	1,604,028	354,819
Charges for Services	620,594	400,000	320,000	-80,000
Intergovernmental	132,980	0	0	0
Miscellaneous	245,501	22,508	10,308	-12,200
Transfers In	0	0	0	0
Revenue Total	2,214,894	1,671,717	1,934,336	262,619
Expenses				
Materials and Services	19,530	2,500	1,700	-800
Capital Outlay	661,143	500,000	20,000	-480,000
Transfers Out	59,009	58,119	47,035	-11,084
Contingencies	0	500,000	500,000	0
Expenses Total	739,682	1,060,619	568,735	-491,884
Ending Fund Balance	1,475,213	611,098	1,365,601	754,503



1906	In 1906 – 1908, 22 people contributed \$100 each and two people contributed \$200 to purchase land for a City Park. Park	1960	Wortman Park acquisition completed - Wortman/ Koch family donations.	1985	From 1985 – 1986: Dancer Park phases I and II completed - 40 acres, trails, 4 baseball/softball fields, 4 soccer fields.
	bonds were also sold totaling \$7,100 and 8 ½ acres were purchased and City Park was born. A park plan was developed that	1968	Quarry Park Site on West Second Street acquired from State of Oregon.	1988	From 1988 – 1992, Westvale, Jandina, and James Additions, Ashmeadows Greenway in west McMinnville constructed in
	included a grandstand, playground and lake, a sprinkling system fed	197 7	Airport Park completed.		neighborhood phases.
1000	by a planned water tower that was filled using a 5 horsepower pump that drew water from Cozine Creek.	1979	Tice Property purchased for \$200,000 with 10-year note secured by McMinnville Water & Light and paid from General	1991	City Council adopts a park system development charge (SDC) of \$300 per residential unit.
\$3,000 a developn a pond, a	More park bonds sold totaling \$3,000 authorized for further development of City Park including		Fund – now Rotary Nature Preserve at Tice Woods.	1993	Paul Barber gifts a second parcel of property to the City;
	a pond, and small zoo with bears, deer and other animals.	1979	Initial Barber Park Property in southwest McMinnville off Old		Barber Park Property now totals 17 timbered acres.
1917	City Park zoo animals were sold. A \$3,500 bond issue was passed to fund a park driveway, concrete to line the pond, and comfort stations in lower City Park.	1983	Sheridan Road gifted to City. McMinnville Water and Light purchases McDaniel property which is the future Joe Dancer Park property - 80 floodplain	1996	Recreation Station constructed in City Park. Over 3,000 community volunteers participate in the week-long construction project.
1927	Construction of the Soper Fountain in City Park was approved and \$8,500 of bonds issued for the purchase of the Star Mill property including the mill race, mill pond (where today's tennis courts are located) and water rights.		acres. Water & Light "trades" the McDaniel property for Cityowned Riverside Drive property where Water and Light is located today and which was the original site of Little League baseball fields.		

1996	Major flood damage to Dancer Park facilities; 300 community volunteers remove gravel and debris from fields and help repair damage; local contractors make facility and roadway repairs and reconstruct	2001	SW Community Park planning and design process begins - park bond project. Thompson Park construction project begins in south McMinnville.	2004	Kraemer property land acquisition SW Community Park paid in full \$1,250,000 from a combination of Capital Improvement Fund property tax dollars and SDCs.
1998	new skatepark foundation. Original skatepark opens. City Council approves a revised park system development charge, implementing an increase in park SDC rates from \$300 to \$2,000 per	2002	Marsh Lane Extension and Dancer Park expansion begins providing new roadway access, parking, soccer/baseball fields- park bond projects.	2004	In November 2004, world-class skatepark builders, Dreamland Skateparks, Inc., began skatepark renovation/ expansion at Dancer Park and completed project in March 2005.
	residential unit, phased in over 18 months. Significant increase to help fund approximately 40% of projected growth related park	2002	Bend-O-River mini-park in east McMinnville constructed.	2005	SW Community Park was officially named Discovery Meadows Community Park and grand opening ceremonies were
	needs as specified in the <i>Parks</i> Master Plan Update under	2003	Thompson Park construction complete; park opens in June.		held Saturday, June 4, 2005.
1999	development. Dancer Park Phase III expanded irrigation and field areas for	2003	Marsh Lane Extension and Dancer Park Expansion Project substantially complete.	2005	Phase I of BPA Westside Pedestrian/ Bicycle Pathway between West Second Street and Wallace Way is completed
	softball/ baseball to 60 acres including gravel overflow parking completed.	2003	Taylor Park in Brockwood and Fellows vicinity renovated with	_	in October 2005.
1999	Parks, Recreation, and Open Space Master Plan adopted by City Council	2004	property tax dollars. From 2004 – 2005, City Park and Wortman Park Renovation Projects begin;	2006	McMinnville's new skatepark will be named for popular high school student and local skater Drew Ottley, who died
1999	SW Community Park property purchased.		and in the spring of 2005 are substantially complete. New		unexpectedly of meningococcal disease in January 2006.
2000	In November, McMinnville voters pass \$9.5 million 20-year general obligation park system improvement bond issue.		trail systems, restrooms, picnic area improvements, playgrounds.	2007	McMinnville is awarded a \$120,000 Local Govt. Grant to support the Kiwanis Marine Park renovation and dog-park project. The design phase is initiated.

- 2007 The City acquires a 7.7 acre property west of Hill Road that will become the new West Hills Neighborhood Park. The park design phase of the project is initiated.
- The City accepts the donation from Mark and Elise Smith of a dedicated park easement upon a four-acre property for the purpose of providing a neighborhood park within a future residential development in northwest McMinnville.
- 2008 The Senior Center parking expansion project is completed in December. This is one of the few remaining park improvement bond projects approved in 2000.
- The Kiwanis Marine Park renovation project was completed in the fall. Improvements included new parking, new pedestrian bridge spanning the park ravine, new accessible pathways and clearing the boat ramp and access path of tons of storm and flood debris.
- A new 40+ vehicle parking area to serve the north Dancer Park soccer fields was completed in the fall.
- 2010 McMinnville's first Dog Park was opened in February. This four-acre park has both year-round and

seasonal areas with asphalt pathways throughout.

2010

- Phase I of the new, 7.7 acre
 West Hills Neighborhood Park
 completed and open for public
 use in June. Initial amenities
 include a major playground,
 swing sets, extensive park
 pathways and open areas,
 picnic tables and park
 benches. Future
 improvements will add a park
 shelter, restroom, and a
 basketball court.
- 2010 Phases II and III of the offstreet Westside Pedestrian/bicycle Pathway from Wallace Road to Baker Creek Road through the BPA corridor in NW McMinnville was completed in the fall.
- McMinnville's boat-ramp at Kiwanis Marine Park is permanently closed due to severe hillside collapse resulting from excessive rain and high river water.
- "Chegwyn Farms
 Neighborhood Park"
 McMinnville's new 4-acre,
 "farm-themed" park on
 Hembree Street in NE
 McMinnville is completed in
 April.

- The acquisition of a new park property was finalized; the new four-acre neighborhood park will serve area residents in NW McMinnville.
- 2015 Neighborhood park planning workshops for the NW Neighborhood park (later named the Jay Pearson Neighborhood Park) were initiated in January. The resulting park master plan will be finalized in April or May.
- The Jay Pearson Neighborhood Park is constructed. This is McMinnville's first barrier free park and is the future of all parks.



50 - PARK DEVELOPMENT FUND

			30 I ARREDEVELOT MERT I OND			
2019 ACTUAL	2020 ACTUAL	2021 AMENDED BUDGET	Department : N/A Section : N/A	2022 PROPOSED BUDGET	2022 APPROVED BUDGET	2022 ADOPTE BUDGE
		BODGET	Program : N/A	BODGET	BODGLI	BODGE
			RESOURCES			
			BEGINNING FUND BALANCE			
993,921	1,159,097	0	4050-05 Designated Begin FB-Park Dev Fd - Park Development Bond Proceeds	0	0	0
16,000	16,000	16,000	4050-25 Designated Begin FB-Park Dev Fd - Heather Hollow July 1 carryover donation from the Heather Glen Homeowners Association for future improvements to Heather Hollow Neighborhood Park.	16,000	16,000	16,000
25,623	40,722	1,233,209	4090 Beginning Fund Balance Estimated July 1 undesignated carryover from prior year	1,588,028	1,588,028	1,588,028
			Budget Note: SDC accounting discloses a negative system development charge (SDC) fund balance. This negative balance indicates that qualifying park improvement projects could have been all or partially funded by SDCs, but were instead funded by park improvement bond proceeds since adequate SDCs were not available. This will continue to be the case for the forseeable future.			
1,035,544	1,215,820	1,249,209	TOTAL BEGINNING FUND BALANCE	1,604,028	1,604,028	1,604,028
			INTERGOVERNMENTAL			
107,670	132,980	0	4770-27 OR State Park & Recreation Grant - NW Neighborhood Park	0	0	0
107,670	132,980	0	TOTAL INTERGOVERNMENTAL	0	0	0
			CHARGES FOR SERVICES			
690,880	620,594	400,000	5500 System Development Charges Park system development charges (SDC) for park development from apartment and new home construction projects. Oregon Revised Statutes require SDCs be used to fund projects related to population growth.	320,000	320,000	320,000
			This reflects a 20% decline in permits per anticipated trends.			
690,880	620,594	400,000	TOTAL CHARGES FOR SERVICES	320,000	320,000	320,000
			MISCELLANEOUS			
16,053	16,051	17,200	6310 Interest Interest earned on SDC, grant, intergovernmental, etc balances	10,000	10,000	10,000
16,435	10,262	5,000	6310-30 Interest - Bond	0	0	C
0	60,000	0	6360-16 Grants - The Collins Foundation	0	0	C
0	25,000	0	6360-18 Grants - Ford Family Foundation	0	0	(
0	308	308	6450 Donations - Park Development Misc. Donations carried over from 18/19 (\$308 is for Dog Park.) Other donations for general or specified park improvements are sometimes received within this account.)	308	308	308
0	133,880	0	6450-21 Donations - Park Development - NW Neighborhood Park	0	0	0

City of McMinnville Budget Document Report

50 - PARK DEVELOPMENT FUND

2019 ACTUAL	2020 ACTUAL	2021 AMENDED BUDGET		Department : N/A Section : N/A Program : N/A	2022 PROPOSED BUDGET	2022 APPROVED BUDGET	2022 ADOPTED BUDGET
0	0	0	6600	Other Income	0	0	0
32,488	245,501	22,508		TOTAL MISCELLANEOUS	10,308	10,308	10,308
1,866,582	2,214,894	1,671,717		TOTAL RESOURCES	1,934,336	1,934,336	1,934,336

50 - PARK DEVELOPMENT FUND

•	•			JU - FAIRN DLVLL		OIND				
2019 ACTUAL	2020 ACTUAL	2021 AMENDED BUDGET		Department : N/A Section : N/A Program : N/A				2022 PROPOSED BUDGET	2022 APPROVED BUDGET	2022 ADOPTE BUDGE
					UIREMENTS					
				MATERIALS AND SERVIO	CES					
0	0	0	7680	Materials & Supplies - Dona				0	0	C
2,847	2,396	2,000	7750 Audit fee all	Professional Services ocation				1,700	1,700	1,700
				<u>otion</u> ee Allocation de Professional Services	<u>Units</u> 1 1	<u>Amt/Unit</u> 1,600 100	<u>Total</u> 1,600 100			
500	500	500	7750-57	Professional Services - Fina	ancing Administr	ration		0	0	C
80,427	16,634	0	7770-27	Professional Services - Proj	jects - NW Neigh	borhood Pa	rk	0	0	0
83,775	19,530	2,500		TOTAL MATE	RIALS AND SE	RVICES		1,700	1,700	1,700
				CAPITAL OUTLAY						
0	189,793	0	8725-05 Additional d	Equipment - Donations - NV onations for Jay Pearson Park.	V Park Playgrour	nd		0	0	C
0	0	500,000	Unanticipate	Park Construction ed park development either as grant n in the Parks Master Plan that qualify f		oartnership opp	oortunities	0	0	0
512,264	471,349	0	9250-25 Donor signa	Park Construction - NW Neignege added, etc.	ghborhood Park			20,000	20,000	20,000
0	0	0	will be ident	Park Improvements - Heather nprovements within Heather Hollow N ified through discussions with residen who provided the money for the yet to	leighborhood Park. ts of the Heather Gl	Specific impro len subdivision	in SW	0	0	0
			Budget Note	e: Project funded 100% by donation.						
512,264	661,143	500,000		TOTAL C	APITAL OUTL	AY		20,000	20,000	20,000
				TRANSFERS OUT						
54,723	59,009	58,119	9700-01	Transfers Out - General Fun	ıd			47,035	47,035	47,035
				otion & Rec Admin, Admin, & Finance perso s support.	Units onnel 1	Amt/Unit 47,035	<u>Total</u> 47,035			
54,723	59,009	58,119		TOTAL T	RANSFERS O	<u>UT</u>		47,035	47,035	47,035
				CONTINGENCIES						
0	0	500,000	9800	Contingencies				500,000	500,000	500,000
				-						

50 - PARK DEVELOPMENT FUND

2019 ACTUAL	2020 ACTUAL	2021 AMENDED BUDGET		Department : N/A Section : N/A Program : N/A	2022 PROPOSED BUDGET	2022 APPROVED BUDGET	2022 ADOPTED BUDGET
0	0	500,000		TOTAL CONTINGENCIES		500,000	500,000
				ENDING FUND BALANCE			
1,159,097	1,374,327	0	9950-05	Designated End FB - Park Dev Fd - Park Development Bond Proceeds	0	0	0
16,000	16,000	16,000	9950-25	Designated End FB - Park Dev Fd - Heather Hollow	16,000	16,000	16,000
40,723	84,886	595,098	All funds rer	999 Unappropriated Ending Fd Balance Il funds remaining at June 30 are budgeted as contingency instead of ending fund balance, hich allows those funds to be spent		1,349,601	1,349,601
1,215,820	1,475,213	611,098		TOTAL ENDING FUND BALANCE	1,365,601	1,365,601	1,365,601
1,866,582	2,214,895	1,671,717		TOTAL REQUIREMENTS	1,934,336	1,934,336	1,934,336

50 - PARK DEVELOPMENT FUND

2019 ACTUAL	2020 ACTUAL	2021 AMENDED BUDGET	Department : N/A Section : N/A Program : N/A	2022 PROPOSED BUDGET	2022 APPROVED BUDGET	2022 ADOPTED BUDGET
1,866,582	2,214,894	1,671,717	TOTAL RESOURCES	1,934,336	1,934,336	1,934,336
1,866,582	2,214,894	1,671,717	TOTAL REQUIREMENTS	1,934,336	1,934,336	1,934,336

DEBT SERVICE FUND

Budget Highlights

Debt Service - Current Property Taxes

- In FY2021-22, the City will levy \$2,904,650 in property taxes for principal and interest debt service payments on general obligation bonds. This levy will result in an estimated tax rate for debt service of \$0.9301 per \$1,000 of assessed property value. This tax rate is down over one quarter from last year's rate of \$1.2685 per \$1,000 because the Park Bond will be paid off in August 2021 prior to the November FY2021-22 tax collection cycle.
- When calculating the tax levy for debt service, the City takes into account that approximately 7.5% of taxes levied will not be collected in the year of the levy, due to credits, refunds, and discounts, as well as unpaid taxes due.
- 2011 Park Improvement Refunding Bonds In 2011, GO bonds were issued to refund (i.e., pay off) Park Improvement Bonds issued in 2001. The 2011 Refunding Bonds will be fully paid in FY2021-22.
- 2015 Transportation Bonds In April 2015 the City issued \$16,085,000 in GO bonds for transportation projects. Issuance of the bonds was approved by the voters in November 2014. The bonds are 15-year bonds and will be fully paid in 2030.
- 2015 Refunding Bonds In April 2015, the City issued \$7,235,000 in GO refunding bonds, with proceeds of the bonds used to pay off the 2006 Public Safety and Courtroom/Civic Buildings Bonds. Total present value savings from the refunding was approximately \$538,000. The 2016 Refunding bonds are 10-year bonds and will be fully paid in 2025.
- 2018 Transportation Bonds In February 2018, the City issued \$7,915,000 in GO bonds for completion of transportation projects. This issuance was the second series of the \$24 million in GO bonds approved by the voters in 2014. The first series of

transportation bonds was issued in 2015. The bonds are 15-year bonds and will be fully paid in 2033.

Ending Fund Balance (EFB)

Ending Fund Balance is used to pay debt service payments due prior to the collection of property taxes in November; therefore, the prior fiscal year's debt service levy must be sufficient to cover debt service payments due from July 1 through November 1.

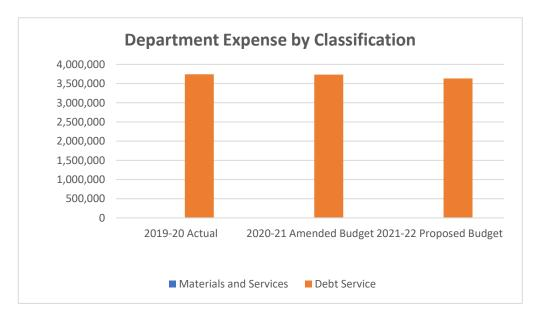
Future Challenges and Opportunities

- Major capital projects, building repairs, and equipment related to general services provided by the City can be funded with either general operating revenues or by the issuance of debt.
- The City issued general obligation bonds to fund the Police Station, Civic Hall, Park System improvements, and Transportation improvement projects.
- Because property taxes are used to pay debt service on general obligation bonds, these bonds must be approved by the voters and are exempt from property tax limitations.

Mac-Town 2032 Strategic Plan

- Modern, functional facilities and equipment are particularly relevant to two of the Strategic Plan goals:
 - City Government Capacity Strengthen the City's ability to prioritize and deliver municipal services with discipline and focus Community Safety & Resilience Proactively plan for and responsively maintain a safe and resilient community
- Facilities and equipment are critical components in delivering services to citizens and maintaining a safe community. In the future, issuing general obligation bonded debt will continue to be a useful tool for funding major capital projects and providing resources for updating and/or replacement of major City assets.

	2020-21 Amended	2021-22 Proposed	
2019-20 Actual	Budget	Budget	Budget Variance
1,474,640	1,290,297	1,302,284	11,987
0	0	0	0
23,776	44,700	14,000	-30,700
3,598,268	3,582,100	2,767,000	-815,100
0	0	0	0
5,096,684	4,917,097	4,083,284	-833,813
0	0	0	0
3,740,450	3,734,950	3,634,900	-100,050
3,740,450	3,734,950	3,634,900	-100,050
1,356,234	1,182,147	448,384	-733,763
	1,474,640 0 23,776 3,598,268 0 5,096,684 0 3,740,450 3,740,450	2019-20 Actual Budget 1,474,640 1,290,297 0 0 23,776 44,700 3,598,268 3,582,100 0 0 5,096,684 4,917,097 0 0 3,740,450 3,734,950 3,740,450 3,734,950	2019-20 Actual Budget Budget 1,474,640 1,290,297 1,302,284 0 0 0 23,776 44,700 14,000 3,598,268 3,582,100 2,767,000 0 0 0 5,096,684 4,917,097 4,083,284 0 0 0 3,740,450 3,734,950 3,634,900 3,740,450 3,734,950 3,634,900



1969 1975	Voters approve \$710,000 six-year sewage disposal general obligation bond issue. City and Oregon National Guard	1986	September 1986, voters approve 20-year \$1,995,000 fire station construction general obligation bond issue.	2006	Voters approve 20-year \$13,120,000 general obligation bonds for public safety and courtroom/civic buildings. Bonds sold November 2006.	
	sign agreements to exchange airport property for armory property with additional future payment by City to Oregon National Guard.	1989	Advance refunding bonds issued to refund library renovation and swimming	2011	2001 Park System Improvement Bonds refunded with issuance of 2011 GO Refunding Bonds.	
1978	March 1978, voters approve five- year \$190,000 armory purchase	1005	pool renovation bond issues.	2012	Projects in Public Safety Facilities Construction Fund completed.	
1978	general obligation bond issue. November 1978, voters approve 20-year \$2,622,000 community center renovation general	1995	Voters fail to pass 10-year transportation general obligation bond issue by 5 votes - \$5,995,000.	2014	November 2014, voters approve 15-year \$16,085,000 general obligation bonds for transportation system improvements	
1980	obligation bond issue. February 1980, voters approve 20-	1996	Bonds issued for advance refunding of 1989 bonds.	2015	Advance refunding bonds issued to refund 2006 Public Safety and	
1900	year \$1,715,000 library renovation general obligation bond issue.	1996	Voters approve 10-year \$7,415,000 general		Civic Hall/Courtroom Buildings bonds	
1982	May 1982, voters approve a seven- year property tax serial levy to construct airport office building.		obligation bond issue for transportation system improvements.	2015	First series of GO bonds approved in 2014 are issued	
1982	August 1982, voters approve a	1997	1979 community center		Second series of GO bonds approved in 2014 are issued	
to rep	seven-year general obligation bond to replace the seven-year serial levy to construct airport office		bonds and 1987 fire station bonds.	2021	Park System Improvement bonds retired, reducing the 2022 property	
0 .	building.	2002	November 2002, voters approve 20-year		tax millage rate for city bond measures by over one quarter	
1984	Voters approve 20-year \$1,885,000 swimming pool renovation bond issue.		\$9,500,000 general obligation park system improvement bond issue.			

60 - DEBT SERVICE FUND

•	•		00 - DEBT SERVICE I GIAD			
2019 ACTUAL	2020 ACTUAL	2021 AMENDED BUDGET	Department : N/A Section : N/A Program : N /A	2022 PROPOSED BUDGET	2022 APPROVED BUDGET	2022 ADOPTED BUDGET
			RESOURCES			
			BEGINNING FUND BALANCE			
148,900	135,500	121,500	Designated Begin FB-Debt Svc Fd - '15 PS Bldg Refunding Int Aug 1 July 1 designated carryover from prior year to pay Public Safety Building Refunding Bond	0	0	0
570,000	580,000	600,000	nterest due August 1, which is prior to receipt of proposed budget year property taxes Designated Begin FB-Debt Svc Fd - 2011 Pk Bond Refund Prin Pmt Aug		0	0
35,700	30,000	21,300	July 1 designated carryover from prior year to pay 2011 Park Refunding Bond principal due August 1, which is prior to receipt of proposed budget year property taxes Designated Begin FB-Debt Svc Fd - 2011 Pk Bond Refund Int	0	0	0
33,733	00,000	_1,000	Pmt Aug July 1 designated carryover from prior year to pay 2011 Park Refunding Bond interest due August 1, which is prior to receipt of proposed budget year property taxes	Č	·	Ū
290,925	273,425	255,125	Designated Begin FB-Debt Svc Fd - '15 Transport Bnd Int Pmt Aug 1 July 1 designated carryover from prior year to pay Transportation Bond Interest due Augus		0	0
0	118,150	111,550	1, which is prior to the receipt of proposed budget year property taxes 4060-36 Designated Begin FB-Debt Svc Fd - '18 Transport Bnd Int Pmt Aug 1	0	0	0
222,260	337,565	180,822		1,302,284	1,302,284	1,302,284
1,267,785	1,474,640	1,290,297	TOTAL BEGINNING FUND BALANCE	1,302,284	1,302,284	1,302,284
			PROPERTY TAXES			
3,782,431	3,508,374	3,507,100	Property Taxes - Current \$2,904,650 2021-2022 debt service property tax levy (\$202,650) Less uncollected taxes - 7.5% \$2,702,000 2021-2022 Current property taxes	2,702,000	2,702,000	2,702,000
			Debt Service property tax rate estimated at \$0.9301 per \$1,000 of assessed value compare to \$1.2646 in 2020-21	ed		
125,702	89,895	75,000	4100-10 Property Taxes - Prior Collections of delinquent property taxes from prior year Debt Service Fund property tax levi	65,000 es.	65,000	65,000
3,908,133	3,598,268	3,582,100	TOTAL PROPERTY TAXES	2,767,000	2,767,000	2,767,000
			INTERGOVERNMENTAL			
0	0	0	5010-01 Yamhill County - Other County Distributions	0	0	0
0	0	0	TOTAL INTERGOVERNMENTAL	0	0	0

60 - DEBT SERVICE FUND

2019 ACTUAL	2020 ACTUAL	2021 AMENDED BUDGET		Department : N/A Section : N/A Program : N/A	2022 PROPOSED BUDGET	2022 APPROVED BUDGET	2022 ADOPTED BUDGET
				MISCELLANEOUS			
29,860	23,776	44,700	6310	Interest	10,000	10,000	10,000
0	0	0	6310-01	Interest - Property taxes	4,000	4,000	4,000
29,860	23,776	44,700		TOTAL MISCELLANEOUS	14,000	14,000	14,000
5,205,778	5,096,684	4,917,097		TOTAL RESOURCES	4,083,284	4,083,284	4,083,284

60 - DEBT SERVICE FUND

•	•		00 - DEBT SERVICE I GND			
2019 ACTUAL	2020 ACTUAL	2021 AMENDED BUDGET		2022 PROPOSED BUDGET	2022 APPROVED BUDGET	2022 ADOPTE BUDGE
			REQUIREMENTS			
			MATERIALS AND SERVICES			
0	0	0	7750-25 Professional Services - County charges	0	0	0
0	0	0	TOTAL MATERIALS AND SERVICES	0	0	0
			DEBT SERVICE			
670,000	700,000	725,000	9462-05 2015 Public Safety Bldg Refunding Bond - Principal - Feb 1 2015 Public Safety Building Bond Refunding principal payment due February 1, 2018.	650,000	650,000	650,000
148,900	135,500	121,500	9462-10 2015 Public Safety Bldg Refunding Bond - Interest - Feb 1 2015 Public Safety Building Bond Refunding interest payment due February 1, 2018.	110,625	110,625	110,625
148,900	135,500	121,500	9462-15 2015 Public Safety Bldg Refunding Bond - Interest - Aug 1 2015 Public Safety Building Bond Refunding principal payment due August 1, 2017.	110,625	110,625	110,625
875,000	915,000	950,000	9475-05 2015 Transportation Bond - Principal - Feb 1 2015 Transportation Bond principal payment due February 1, 2018	980,000	980,000	980,000
290,925	273,425	255,125	9475-10 2015 Transportation Bond - Interest - Feb 1 2015 Transportation Bond interest payment due February 1, 2018	240,875	240,875	240,875
290,925	273,425	255,125	9475-15 2015 Transportation Bond - Interest - Aug 1 2015 Transportation Bond interest payment due August 1, 2017	240,875	240,875	240,875
440,000	440,000	450,000	9476-05 2018 Transportation Bond - Principal - Feb 1	465,000	465,000	465,000
230,788	118,150	111,550	9476-10 2018 Transportation Bond - Interest - Feb 1	104,800	104,800	104,800
0	118,150	111,550	9476-15 2018 Transportation Bond - Interest - Aug 1	104,800	104,800	104,800
570,000	580,000	600,000	9485-05 2011 Park Bond Refunding - Principal - Aug 1 2011 Park Refunding Bond principal payment due August 1, 2017	615,000	615,000	615,000
30,000	21,300	12,300	9485-10 2011 Park Bond Refunding - Interest - Feb 1 2011 Park Refunding Bond interest payment due February 1, 2018	0	0	0
35,700	30,000	21,300	9485-15 2011 Park Bond Refunding - Interest - Aug 1 2011 Park Refunding Bond interest payment due August 1, 2017	12,300	12,300	12,300
3,731,138	3,740,450	3,734,950	TOTAL DEBT SERVICE	3,634,900	3,634,900	3,634,900
			ENDING FUND BALANCE			
135,500	121,500	110,625	9960-27 Designated End FB - Debt Svc Fd - '15 PS Bldg Refunding Int Aug 1	0	0	0
			Jully 1 designated carryover from proposed budget year to subsequent year for payment of 2015 Public Safety Building Refunding Bond interest due August 1, which is prior to receipt of proposed budget year property taxes			
580,000	600,000	615,000	9960-32 Designated End FB - Debt Svc Fd - 2011 Pk Bond Refund Prin Pmt Aug July 1 designated carryover from proposed budget year to subsequent year for payment of	0	0	0
			the 2011 Park Refunding Bond principal due August 1, which is prior to receipt of proposed budget year property taxes			

City of McMinnville Budget Document Report

60 - DEBT SERVICE FUND

2019 ACTUAL	2020 ACTUAL	2021 AMENDED BUDGET		Department : N/A Section : N/A Program : N/A	2022 PROPOSED BUDGET	2022 APPROVED BUDGET	2022 ADOPTED BUDGET
30,000	21,300	12,300	Refunding B	Designated End FB - Debt Svc Fd - 2011 Pk Bond Refund Int Pmt Aug nated carryover from prior year to subsequent year for payment of the 2011 Park and interest due August 1, which is prior to receipt of proposed budget year	0	0	0
273,425	255,125	240,875		Designated End FB - Debt Svc Fd - '15 Transport Bnd Int Pmt Aug 1 nated carryover from proposed budget year to subsequent year for payment of ortation Bond interest due August 1, which is prior to receipt of proposed budget	0	0	0
118,150	111,550	104,800	9960-36 July 1 design	Designated End FB - Debt Svc Fd - '18 Transport Bnd Int Pmt Aug 1 nated carryover from proposed budget year to subsequent year for payment of ortation Bond interest due August 1, which is prior to receipt of proposed budget	0	0	0
337,565	246,759	98,547	9999 Undesignate	Unappropriated Ending Fd Balance d carryover to July 1 from proposed budget year to subsequent year, includes deficit) of revenues over (under) expenditures from proposed budget year	448,384	448,384	448,384
1,474,640	1,356,234	1,182,147		TOTAL ENDING FUND BALANCE	448,384	448,384	448,384
5,205,778	5,096,684	4,917,097		TOTAL REQUIREMENTS	4,083,284	4,083,284	4,083,284

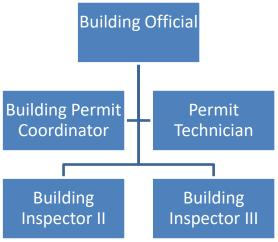
60 - DEBT SERVICE FUND

2019 ACTUAL	2020 ACTUAL	2021 AMENDED BUDGET	Department : N/A Section : N/A Program : N/A	2022 PROPOSED BUDGET	2022 APPROVED BUDGET	2022 ADOPTED BUDGET
5,205,778	5,096,684	4,917,097	TOTAL RESOURCES	4,083,284	4,083,284	4,083,284
5,205,778	5,096,684	4,917,097	TOTAL REQUIREMENTS	4,083,284	4,083,284	4,083,284

BUILDING FUND

Budget Highlights

- In 2017-18, management of the Building Division moved from the Community Development Department to the Planning Department as part of the city's efforts to implement process improvements and efficiencies. Planning and Building staff work collaboratively and extensively together on building and site development permit review and associated code enforcement.
- In 2018-2019, the Building Division successfully transitioned to a new Accela software platform allowing for online permitting, credit card payments, and system integration with McMinnville Water & Light, Inc. This new software improved customer service efficiencies at the permit counter with the ability to request permits, plan review and inspections electronically,
- The 2018-19 budget also reflected a staff restructuring in the Planning and Building divisions to provide greater efficiencies and customer service by restructuring the two full-time permit technicians to one full-time permit technician that serves the permit counter and one full-time building permit coordinator that focuses on plan review and permit efficiencies to ensure timely customer service. The 2018-19 proposed budget also added 1.5 Building Inspector FTE. This addition freed up the Building Official's time to focus on plan review and administration and allowed the City to reduce the Building Official position to a part-time position.
- In 2020 the Building division transitioned to an electronic plan review software program allowing developers to submit their plans electronically and provide efficiencies internally in terms of review and routing of the permits.
- The 2021-22 budget is a status quo budget, anticipating a reduction in building permit activity due to developable land constraints within the City of McMinnville. Staff will continue to cross-train in different inspection disciplines to create redundancy and depth within the inspector team.



Organizational structure of the Building Division

Summary of Core Services

(Detailed matrix is provided at the end of this budget summary)

Building Division

- Hold pre-application meetings to identify and clarify issues particular to a commercial project prior to submittal of construction documents. These meetings are also attended by various other City departments as well as those interested parties on the applicant side of the project.
- Provide plan review services for residential, commercial and industrial projects prior to permit issuance.
- Conduct inspections in the field at various job sites during the construction process of the projects.
- Respond to code interpretation inquiries.
- Respond to contractors, design professionals, and citizens regarding questions and inquiries as needed.

2020 Accomplishments

PERMITS ISSUED									
RESIDENTIAL -	\$34,831,346	COMMERCIAL - \$2	COMMERCIAL - \$25,699,191						
139 Single Family Dwelling Units	12 Multi-Family Units	15 New Commercial Buildings	28 New Commercial Additions						

Residential Construction: The 2020 construction season in McMinnville saw a dip in housing construction due to limited land supply, with a focus on subdivision build-out on the western edge of the city limits and a small lot, small home subdivision on the northern edge of the city limits.



West Hills Subdivision

Commercial Construction: However, some significant commercial projects were constructed such as the rehabilitation of the historic Taylor Dale building on Third Street and its new construction sibling, Taylor Dale II, and the construction of new headquarters for First Federal Bank, also on Third Street.



First Federal Headquarters

Adjusting to the COVID Pandemic: On March 13, 2020, the Building Division closed its in-person permit counter to the public and immediately launched a virtual permitting, plan review and socially distanced inspection environment. 50% of the building staff went into a remote work environment, working from home, and continued to provide 100% of the permit plan review and construction inspections with the aid of e-permitting software, electronic plan review software and videography for inspections. Staff continued to process permits, review plans, provide inspections, and met with developers to discuss their projects. For those that were not comfortable with electronic submittals and when hard copies needed to be transferred between the building team and customers, a system of in and out boxes were developed outside the front entry of the Community Development Center building. These boxes were sanitized regularly throughout the day and deep cleaned at night in order to ensure staff safety and customer safety.



Boxes for plan set exchanges during COVID shutdowns.

Future Challenges and Opportunities

- Retaining depth and redundancy within the building inspection team if development activity decreases.
- Accessing specialized inspection services.

Mac-Town 2032 Strategic Plan Building Division Focus

In early 2019, the City Council adopted Mac-Town 2032, a strategic plan which will guide the City for the next decade or so. The Building Division supports this strategic plan by ensuring decision which we make are made with the strategic plan principles, values and strategies in mind. For fiscal year 2021-22 the Building Division will support the Plan in the following manner:

Values - Stewardship, Equity, Courage and Accountability:

The Building Division incorporates the strategic plan's value in everything that it does and will continue to focus on stewardship of services and resources, serving the community, leading the Development Services program into electronic plan review for future sustainability and holding ourselves accountable by establishing a Development Services Advisory Council in 2021-22. **City Government Capacity** – develop and foster local and regional partnerships:

• Strategically participate in local and regional partnerships.

The Building Division partners with Yamhill County Building Division to provide electrical plan review, permitting and inspection services thereby consolidating the need for specialized inspection services.

City Government Capacity – gain efficiencies from technology and equipment investments:

• Identify and improve service delivery through process improvement training and technology upgrades.

In 2019, the Building Division updated its Accela permitting software to allow for e-permitting and better coordination of permit plan reviews, inspections and completions. In 2020, the Building Division incorporated Bluebeam electronic plan review software into its customer service program to move towards an electronic plan review platform just in time for the onset of COVID shutdowns. This transition allowed the Building team to maintain 100% program delivery during COVID shutdowns. Both softwares are free from the State of Oregon Building Codes Division.

City Government Capacity – identify and focus on the city's core services:

Identify the true costs of services.

In 2019, the Building Division conducted a comprehensive fee study to update its fee schedule in order to operate with full cost recovery and manage a reserve to sustain the program. The Building Division continually evaluates its fee schedule to ensure that it is achieving the right balance of fees and program delivery for the division's customers.

Community Safety and Resiliency – build a community culture of safety:

• Revise local dangerous building ordinance..

In 2020, the Building Division partnered with the Fire Department and the Code Compliance team to update Chapter 15 of the McMinnville Municipal Code – the dangerous building ordinance.



Socially distanced on-site inspections



Small Lot, Small Home Subdivision Foundations




Small Lot, Small Home Subdivision Construction

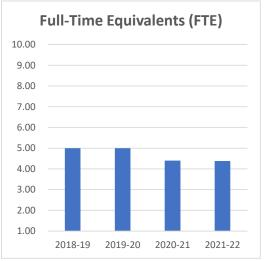
Building Fund 2021 - 2022 Proposed Budget

Fund Cost Summary

	2019-20 Actual	2020-21 Amended Budget	2021-22 Proposed Budget	Budget Variance
Revenue				
Beginning Fund Balance	1,272,547	1,245,112	1,417,473	172,361
Intergovernmental	1,765	0	0	0
Licenses and Permits	866,805	582,000	582,000	0
Miscellaneous	31,473	37,500	15,000	-22,500
Transfers In	10,928	14,969	2,888	-12,081
Revenue Total	2,183,517	1,879,581	2,017,361	137,780
Expenses				
Personnel Services	562,624	605,876	601,203	-4,673
Materials and Services	74,390	122,006	134,039	12,033
Capital Outlay	832	1,000	906	-94
Transfers Out	40,902	27,952	29,482	1,530
Contingencies	0	75,000	75,000	0
Expenses Total	678,748	831,834	840,630	0
Ending Fund Balance	1,504,769	1,047,747	1,176,731	137,780

	Adopted	Adopted	Adopted	Proposed
	2018-19	2019-20	2020-21	2021-22
Full-Time Equivalents (FTE)	5.00	5.00	4.40	4.38





Core Services

High Priority Services (Service Priority 1)

- Field Inspection Services
 - o Inspect work to verify a safe and proper installation in the field
 - o Identify corrections needed and recheck work after corrections are complete
- Perform review of plans prior to issuing a permit to commence work
 - Saves the time and expense of identifying issues for the first time after work is complete
 - Ensures a document exists of the intended scope and work

Medium High Priority Services (Service Priority 2)

- Consultation Services
 - Supports users to navigate the regulatory process
 - o Identifies issues that may not have been known to owner and design team
 - o Provides answers to questions raised by the design team
- Addressing
 - Ensures a logical and systematic addressing system across the community
 - Acts as the "official" keeper of addressing if confusion or disputes exist around addressing
- ADA Coordination
 - Assesses City facilities for compliance with ADA accessibility
 - Provides in-house consulting with City staff teams and designers addressing accessibility
 - Satisfies Federal mandate for the role
- Record Retention
 - Keeper of permitting records for all work within the City
 - o Plans are often not always retained by private sector leaving City as only source
 - o Retention timelines set by Oregon Administrative Rule without clear consequence if not retained
 - Forever for publicly owned buildings
 - 10 years for commercial buildings
 - 2 years for one and two family residence.

1969	State of Oregon adopts 1968 edition of National Electrical Code.	1997	Building Division management moved into newly created Community Development Department	2009	Downturn in construction industry, eliminated one inspector position upon staff retirement.
1970s	Early 1970s City of McMinnville establishes a Building Division and begins		with ultimate goal of a "one- stop" development center.	2010	Building Division instituted two furlough day per month
	conducting plan reviews and field inspections.	2000	Senate Bill 587 requires Building Division tracking and designation of building fee		policy as a cost saving measure for all personnel, later eliminated in early 2011.
1988	City of McMinnville approved by the State of Oregon to conduct Fire/Life Safety plan		revenues over direct and indirect expenses.	2012	General Fund transfer of \$50,000 to support Building
	reviews.	2002	City Council increases		Division activities.
1991	Building Division Advisory Board created from various stakeholders in the building community.		building permit fees increasing revenues to self-supporting level in Building Division.	2012	Continued downturn in construction industry required one inspector position to be eliminated and
1994	Staffing level increases to 5 inspector/plans examiners, as well as the Building Official and administrative staff.	2005	balance indicated that revenue reserve would exceed reserve limits. Building permit fee schedule		a second reduced to part- time. Division support of one Permit Technician was also eliminated making General Fund support unnecessary.
1995	Accela building permit computer system		was adjusted to reduce revenue generation by approximately 10%.	2012	Entered into a reciprocal Intergovernmental Agreement with Yamhill
	implemented for issuing, tracking, and record keeping of permits.	2006	An additional inspector position filled.		County for building inspection services.
1997	Measure 47/50 related staff reductions cause Building Division to use additional	2007	Division moved to new Community Development Center.		

outside consultants.

- Restructured staffing added 1.5 full-time inspectors, moved part-time permit technician to full-time building permit coordinator improving customer service delivery and efficiencies by providing all services inhouse.
- Transitioned to a new epermitting software program.
- 2020 Transitioned to a new electronic plan review software program.

70 - BUILDING FUND

			70 - BUILDING FUND			
2019 ACTUAL	2020 ACTUAL	2021 AMENDED BUDGET	Department : N/A Section : N/A Program : N/ A	2022 PROPOSED BUDGET	2022 APPROVED BUDGET	2022 ADOPTE BUDGE
			RESOURCES			
			BEGINNING FUND BALANCE			
1,280,798	1,272,547	1,245,112	4090 Beginning Fund Balance Estimated July 1 carryover from prior year	1,417,473	1,417,473	1,417,473
1,280,798	1,272,547	1,245,112	TOTAL BEGINNING FUND BALANCE	1,417,473	1,417,473	1,417,473
			LICENSES AND PERMITS			
534,232	578,603	410,000	4400-05 Building Fees - Building Permit Fees Building plan review and permit fees; fire and life safety plan review fees.	410,000	410,000	410,000
89,825	163,653	90,000	4400-10 Building Fees - Mechanical Permit Fees Mechanical plan review and permit fees.	90,000	90,000	90,000
93,634	122,773	80,000	4400-15 Building Fees - Plumbing Permit Fees Plumbing plan review and permit fees.	80,000	80,000	80,000
860	1,505	1,500	4400-20 Building Fees - Mobile Home Permit Fees Manufactured home setup permit fees including mobile home park plan review and permit fees.	1,500	1,500	1,50
17	271	500	4400-25 Building Fees - Miscellaneous Permit Fees Miscellaneous Building Division charges including re-inspection fees.	500	500	500
0	0	0	4400-30 Building Fees - Local Option Permit Fees	0	0	(
718,569	866,805	582,000	TOTAL LICENSES AND PERMITS	582,000	582,000	582,00
			INTERGOVERNMENTAL			
0	0	0	4545 Federal FEMA Grant	0	0	(
0	1,765	0	4548 Coronavirus Relief Fund (CRF)	0	0	(
0	1,765	0	TOTAL INTERGOVERNMENTAL	0	0	
			MISCELLANEOUS			
24,364	24,986	32,500	6310 Interest	15,000	15,000	15,000
6,870	6,487	5,000	6600-97 Other Income - Building Includes the 1% Administration Fee paid by the School District for the Building Division's collection of their Construction Excise Tax on new construction.	0	0	(
31,234	31,473	37,500	TOTAL MISCELLANEOUS	15,000	15,000	15,000
			TRANSFERS IN			
2,668	10,928	14,969	6900-85 Transfers In - Insurance Services	2,888	2,888	2,888

70 - BUILDING FUND

2019 ACTUAL	2020 ACTUAL	2021 AMENDED BUDGET	Department : N/A Section : N/A Program : N/ A				2022 PROPOSED BUDGET	2022 APPROVED BUDGET	2022 ADOPTED BUDGET
			<u>Description</u>	<u>Units</u>	Amt/Unit	<u>Total</u>			
			HR-Insurance Service Fund distribution	1	2,888	2,888			
2,668	10,928	14,969	TOTAL TR	TOTAL TRANSFERS IN			2,888	2,888	2,888
2,033,269	2,183,517	1,879,581	TOTAL RESOURCES			2,017,361	2,017,361	2,017,361	

70 - BUILDING FUND

•	-			70 - BOILDING I OND			
2019 ACTUAL	2020 ACTUAL	2021 AMENDED BUDGET		Department : N/A Section : N/A Program : N/A	2022 PROPOSED BUDGET	2022 APPROVED BUDGET	202 ADOPTE BUDGI
				REQUIREMENTS			
				PERSONNEL SERVICES			
1,317	782	0	7000	Salaries & Wages	0	0	(
180,433	247,153	268,619	Building Insp Building Insp	Salaries & Wages - Regular Full Time ector - 0.25 FTE pector III - 1.00 FTE pector III - 1.00 FTE mit Coordinator - 1.00 FTE	249,095	249,095	249,09
44,881	3,830	0	7000-10 Permit Techi	Salaries & Wages - Regular Part Time nician - Combined Depts - 0.38 FTE	16,586	16,586	16,58
118,951	94,721	101,400	7000-15 Extra Help -	Salaries & Wages - Temporary Building Official - 0.75 FTE	101,535	101,535	101,53
6,154	882	7,500	7000-20	Salaries & Wages - Overtime	7,500	7,500	7,50
720	60	0	7000-37	Salaries & Wages - Medical Opt Out Incentive	0	0	(
-77	4,487	0	7300	Fringe Benefits	0	0	
21,342	20,976	23,407	7300-05	Fringe Benefits - FICA - Social Security	22,669	22,669	22,669
4,991	4,906	5,474	7300-06	Fringe Benefits - FICA - Medicare	5,434	5,434	5,43
85,249	103,837	118,667	7300-15	Fringe Benefits - PERS - OPSRP - IAP	120,785	120,785	120,78
0	0	0	7300-16	Fringe Benefits - PERS Employer Incentive Program	0	0	
42,200	62,509	63,254	7300-20	Fringe Benefits - Medical Insurance	60,792	60,792	60,79
6,250	10,750	8,950	7300-22	Fringe Benefits - VEBA Plan	8,250	8,250	8,25
410	423	396	7300-25	Fringe Benefits - Life Insurance	404	404	40
1,258	1,436	1,468	7300-30	Fringe Benefits - Long Term Disability	1,452	1,452	1,452
3,868	4,912	5,616	7300-35	Fringe Benefits - Workers' Compensation Insurance	5,599	5,599	5,599
121	96	124	7300-37	Fringe Benefits - Workers' Benefit Fund	101	101	10
0	863	1,001	7300-40	Fringe Benefits - Unemployment	1,001	1,001	1,00
518,068	562,624	605,876		TOTAL PERSONNEL SERVICES	601,203	601,203	601,20
				MATERIALS AND SERVICES			
3,065	8,484	9,000	7500	Credit Card Fees	12,000	12,000	12,00
246	0	500		Public Notices & Printing pection/correction notices and various building inspection job cards, as well as inform contractors of code changes, departmental policies, and other relevant	500	500	500

City of McMinnville Budget Document Report

70 - BUILDING FUND

2019 ACTUAL	2020 ACTUAL	2021 AMENDED BUDGET		Department : N/A Section : N/A					2022 PROPOSED BUDGET	2022 APPROVED BUDGET	2022 ADOPTED BUDGET
722	474		7540	Program : N/A						800	800
122	474	600	7540 Costs share	7540 Employee Events Costs shared city-wide for employee training, materials, and events.			800	800	800		
7,994	1,474	9,500		Travel & Education minars and classes to maintain staff of program) annual conference.	certifications; attenda	anc	e at the Acce	la	9,500	9,500	9,500
1,679	1,015	1,500	7590	Fuel - Vehicle & Equipment	i				1,500	1,500	1,500
2,556	2,383	2,700	7600 Division's s	Electric & Natural Gas hare of Community Development Cer	nter's electricity expe	ns	e, ~25%.		2,700	2,700	2,700
4,100	5,400	6,000	7610-05	Insurance - Liability					5,400	5,400	5,400
1,200	1,700	2,000	7610-10	Insurance - Property					2,000	2,000	2,000
7,857	9,542	9,000	7620	Telecommunications					9,000	9,000	9,000
2,701	2,743	2,900	7650 Division's s ~25%.	Janitorial hare of Community Development Cer	nter janitorial service	an	d supplies co	ost,	3,500	3,500	3,500
20,507	5,344	9,000		Materials & Supplies s and related material regarding structies; postage; uniforms and safety equ		um	bing, and fire	codes;	9,000	9,000	9,000
74	22	1,000	7720	Repairs & Maintenance				1,000	1,000	1,000	
4,607	1,788	2,500	7720-08 Division's s	•	Repairs & Maintenance - Building Repairs e of Community Development Center's repairs and improvements, ~25%.			3,750	3,750	3,750	
1,140	1,166	2,800	service, ala	Repairs & Maintenance - Buthare of routine building maintenance rm and lighting repair and maintenance, and carpet cleaning, ~25%.	costs including pest	CO	ntrol, garbage		2,800	2,800	2,800
7,851	593	1,300	7750	Professional Services					1,350	1,350	1,350
			Descri	<u>otion</u>	<u>Units</u>		Amt/Unit	<u>Total</u>			
			Audit F	ee Allocation	1		1,100	1,100			
				n 125 Admin Fee de Professional Services	1 1		50 200	50 200			
24,395	19,122	35,000	7750-33 Contract insinspectors,	Professional Services - Conspection services for large commercial when needed.			ent staff build	ing	35,000	35,000	35,000
22,971	0	8,000	7750-36	Professional Services - Cor an reviews and engineering services					8,000	8,000	8,000
1,550	1,480	2,900	Division's s	Maintenance & Rental Cont Center hare of Community Development Cer maintenance; and copier leases, ~25'	nter HVAC services;	•	•		3,000	3,000	3,000
0	0	0	7800	M & S Equipment ofits or maintenance					1,000	1,000	1,000

70 - BUILDING FUND

						70 BOILDING FOND			
202 ADOPT	2022 APPROVED	2022 PROPOSED				Department : N/A Section : N/A	2021 AMENDED	2020 ACTUAL	2019 ACTUAL
BUDG	BUDGET	BUDGET				Program : N/A	BUDGET		
8,20	8,209	8,209					10,976	7,344	6,214
14,03	14,030	14,030				• • • • • • • • • • • • • • • • • • • •	4,830	4,317	20,482
			<u>Total</u>	Amt/Unit	<u>Units</u>	Description			
			2,200	2,200	1	ESRI Arcview 17%-shared with Park			
				•		Maint,Plan,Eng,Street,WWS			
			1,680 7,500	240 2,500	7 3	Office 365 licensing Replacement mobile computers			
			1,650	2,500 550	3	Large monitors w/stands			
			1,000	1,000	1	Accela peripherals			
134,03	134,039	134,039	•		ND SEF	TOTAL MATERIALS A	122,006	74,390	141,909
						CAPITAL OUTLAY			
90	906	906				750 Capital Outlay Computer Charges S. Fund capital outlay costs shared city-wide		832	0
	0	0			uilding	750-80 Capital Outlay Computer Charges - B	0	0	1,825
	0	0				350 Vehicles chicle for new inspector position	1,000	0	19,770
90	906	906		<u>\Y</u>	OUTLA	TOTAL CAPITAL	1,000	832	21,594
						TRANSFERS OUT			
18,84	18,841	18,841				700-01 Transfers Out - General Fund	17,331	31,404	69,875
			<u>Total</u>	Amt/Unit	<u>Units</u>	Description			
			18,841	18,841	1	Engineer, Plan, Admin, & Finance personnel services support.			
10,64	10,641	10,641				700-80 Transfers Out - Information Systems	10,621	9,498	9,276
			Total	Amt/Unit	Units	Description			
			10,641	10,641	1	Information Systems personnel services support.			
29,48	29,482	29,482		<u>IT</u>	ERS OU	TOTAL TRANSFI	27,952	40,902	79,151
						<u>CONTINGENCIES</u>			
75,00	75,000	75,000				300 Contingencies	75,000	0	0
75,00	75,000	75,000		<u>S</u>	ENCIE	TOTAL CONTING	75,000	0	0
						ENDING FUND BALANCE			
1,176,73	1,176,731	1,176,731						1,504,769	1,272,547

City of McMinnville Budget Document Report

70 - BUILDING FUND

2019 ACTUAL	2020 ACTUAL	2021 AMENDED BUDGET	Department : N/A Section : N/A Program : N/A	2022 PROPOSED BUDGET	2022 APPROVED BUDGET	2022 ADOPTED BUDGET
1,272,547	1,504,769	1,047,747	TOTAL ENDING FUND BALANCE	1,176,731	1,176,731	1,176,731
2,033,269	2,183,517	1,879,581	TOTAL REQUIREMENTS	2,017,361	2,017,361	2,017,361

70 - BUILDING FUND

2019 ACTUAL	2020 ACTUAL	2021 AMENDED BUDGET	Department : N/A Section : N/A Program : N/A	2022 PROPOSED BUDGET	2022 APPROVED BUDGET	2022 ADOPTED BUDGET
2,033,269	2,183,517	1,879,581	TOTAL RESOURCES	2,017,361	2,017,361	2,017,361
2,033,269	2,183,517	1,879,581	TOTAL REQUIREMENTS	2,017,361	2,017,361	2,017,361

WASTEWATER SERVICES

Organization Set - Departments	Organization Set #
 Administration 	75-01
 Plant 	75-72
 Environmental Services 	75-74
 Conveyance Systems 	75-78
 Non-Departmental 	75-99

Budget Highlights

- The 2021-22 proposed budget continues the City's commitment to meet and exceed environmental requirements; to protect water resources; and to guard public health while providing vital utilities at reasonable rates.
- The Water Reclamation Facility (WRF) is now in its 26th year of operation and the water quality regulatory environment is changing. Some of the highlights of these changes are as follows:
 - New Toxics Regulations implemented by the Oregon Department of Environmental Quality (DEQ) are the most stringent in the country. These new standards will require increased sampling and evaluation to stay in compliance. They could also lead to additional permit limitations.
 - DEQ continues to work on a modified Total Maximum Daily Load (TMDL) strategy for the Yamhill River which could lead to additional regulations related to effluent discharge temperature and nutrient removal.
- Per the approved 2017 Wastewater Services Financial Plan, the 2021-22 proposed budget includes a \$6,013,408 Transfer Out to Wastewater Capital Fund to cover planned capital improvements, including significant repair, rehabilitation and replacement of aging sewer lines.

Core Services

Administration

- Provide organization, planning and support to meet the needs of all of Wastewater Services sections.
- Ensure the reporting requirements to Environmental Protection Agency (EPA), DEQ and other regulatory agencies are achieved.

Plant / Pump Stations

- Provide stable and cost effective operation of the WRF necessary to achieve National Pollutant Discharge Elimination System (NPDES) permit requirements and protect the environment.
- Perform predictive, preventive, and corrective maintenance required to keep equipment operational and extend the useful life of the WRF and pump station equipment.



As part of the preventive maintenance program, mechanic David Chitwood, who prefers Joey, is greasing shaft bearings on one of the oxidation ditches.

- Provide 24-hour per day alarm monitoring and response for the WRF and pump stations.
- Land application of exceptional quality biosolids.

Environmental Services

- Provide the public and local industries information and education on pretreatment programs and goals.
- Issue permits to industrial dischargers, and perform required sampling and monitoring.
- Provide protection for the sewer system and WRF to prevent illicit discharges and harmful wastes that impact the treatment processes, environment or may be harmful to employees working in the collection system.

- Perform required laboratory analysis per the NPDES permit.
- Maintain precision and accuracy through extensive quality assurance and quality control measures.
- Provide technical assistance in evaluating plant processes and preparing for coming regulations.

Conveyance Systems

- Maintain the sanitary sewer system to protect health and prevent property and environmental damage due to system failure.
- Select sewer project repairs to be performed by staff, including replacing sanitary sewer laterals from the sewer mainline to property line, mainline repairs, and install Cured-in-Place-Pipe (CIPP) patches as needed.
- Continue to maintain and repair the stormwater system as a cooperative effort with the Public Works Division to remove pollutants before they are discharged to the streams and rivers.
- Coordinate sewer rehabilitation and replacement projects.
- Reduce inflow and infiltration (I&I) through rehabiliation of manholes.
- Clean sanitary sewer mainlines and TV inspect the majority of lines every two to three years to identify defects that could cause blockages or allow I&I into the system.
- Utilize an asset management system to record sewer maintenance and condition to prioritize repairs and rehabilitation projects.

Future Challenges and Opportunities

Administration

- NPDES Permit Renewal is ongoing. The current permit has been administratively extended. Issues over mixing zones, mercury and silver limits, and new toxics regulations are likely to need attention.
- o Participation in South Yamhill River TMDL process with DEQ.

- Develop priority planning to address recommendations from the revised Sanitary Sewer Master Plan.
- Replace existing Programmable Logic Controllers (PLC-5) with Control Logix processers.

Plant / Pump Stations

- Planning for new discharge permit with its contingent monitoring and compliance challenges.
- Continued focus on sustainability goals and opportunities for improvements through energy conservation projects.
- Monitoring for progress with I&I issues and other improvements to the collections system.
- Increased reliability of systems to minimize the potential for sanitary sewer overflows.
- Increased focus on preventive maintenance and corrosion abatement on the aging WRF equipment and processes.



A crew from Stettler Construction uses a crane to install a drive assembly into secondary clarifier #3.

Environmental Services

- Continue to develop and update Standard Operating Procedures and testing methods in expectation of National Environmental Laboratory Accreditation.
- Continue to work cooperatively with the Greater Yamhill Watershed Council on projects that affect the Yamhill River watershed.

Maintain compliance record with the EPA quality assurance program by continuing to score 100% on all test parameters.



To ensure that the City remains in compliance with EPA and DEQ regulations, the laboratory staff performs more than 6.000 analyses annually, testing for ammonia, phosphorous, E. Coli, and many other parameters.


pictured Rachel Cole, Lab Tech

- Continue employee development of Environmental Services staff.
- Educate staff and prepare for the new procedures related to new Oregon toxics regulations.
- Continue follow up on survey results of all nonresidential users to characterize their wastewater discharge.
- Public outreach and education related to wastewater issues, which include distribution of information regarding keeping wipes and other items out of the sewer system to reduce clogs and providing tours and career fair participation at local high schools.
- Reduce the amount of fats, oils and grease (FOG) in conveyance system with public outreach and inspection of commercial kitchen grease intercepters.
- Continue to place markers identifying stormwater catch basins that drain to river.

Conveyance Systems

- Prioritization of conveyance video and cleaning work.
- Utilization of newest equipment for more efficient conveyance system maintenance and inspection.
- Determine the effectiveness of ongoing I&I projects and the priority for further rehabilitation and improvement.

- Maintain the sanitary sewer collection system in compliance with the NPDES permit.
- Plan for stormwater system management in cooperation with Engineering, Public Works Wastewater and Services Pretreatment.
- Continue to improve sewer maintenance procedures to comply with expected Capacity, Management, Operations and Maintenance (CMOM) requirements.
- Continue to develop in-house sewer rehabilitation capabilities through lining projects.



A new van was purchased for the Conveyance System, which is equipped with tools and updated technology used to inspect the sanitary sewer lines, including

> CCTV cameras which is also pictured.



A small portion of the Wastewater Conveyance System staff's time is allocated to the Street Fund for routine cleaning and maintenance of the storm system in known problem areas. The US EPA has finalized the Total Maximum Daily Load (TMDL) for mercury in the Willamette Basin. The City will begin developing a plan to address the TMDL. The proposed 2021-22 includes professional services resources to hire a consultant to assist with the development of an implementation plan, which will include stormwater control measures to address reduction of mercury in municipal stormwater discharges.

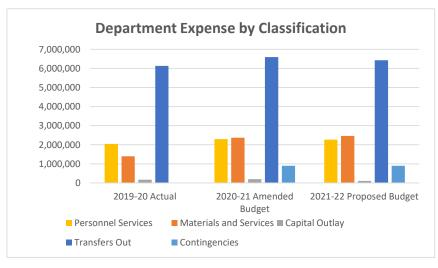


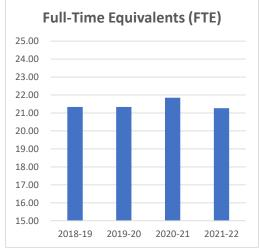
Wastewater Services Fund 2021 - 2022 Proposed Budget

Fund Cost Summary

	2019-20 Actual	2020-21 Amended Budget	2021-22 Proposed Budget	Budget Variance
Revenue				
Beginning Fund Balance	2,922,803	3,301,490	3,600,859	299,369
Charges for Services	10,389,872	10,314,367	10,866,328	551,961
Intergovernmental	35,419	0	0	0
Licenses and Permits	0	0	0	0
Miscellaneous	34,734	55,800	21,000	-34,800
Transfers In	55,041	57,237	14,442	-42,795
Revenue Total	13,437,869	13,728,894	14,502,629	773,735
Expenses				
Personnel Services	2,044,366	2,294,266	2,264,941	-29,325
Materials and Services	1,394,563	2,371,410	2,460,194	88,784
Capital Outlay	168,100	197,500	107,826	-89,674
Transfers Out	6,131,582	6,590,241	6,428,981	-161,260
Contingencies	0	900,000	900,000	0
Expenses Total	9,738,611	12,353,417	12,161,942	-191,475
Ending Fund Balance	3,699,258	1,375,477	2,340,687	965,210

	Adopted	Adopted	Adopted	Proposed
	2018-19	2019-20	2020-21	2021-22
Full-Time Equivalents (FTE)	21.34	21.34	21.85	21.27





Core Services

High Priority Services

- Maintain the City's wastewater conveyance and treatment asset base, including:
 - o Wastewater treatment operations and maintenance
 - o Pretreatment program management, and industrial monitoring as required by DEQ
 - o Laboratory analysis and operations for DEQ permit compliance
 - o Conveyance system maintenance
 - o Emergency operations

- First organized effort for a municipal sewage collection system was made early in the 1900's.
- The original 11th Street Trunk
 Sewer is constructed, and the
 48" line was designed as a
 combined sewer with an outfall
 to the South Yamhill River.
- In the early 1950's, construction of interceptor sewers were built to collect sewage from the Cozine Trunk and 11th Street Trunk to divert all sewage into the City's first wastewater treatment plant.
- McMinnville's first "trickling filter" wastewater treatment facility begins operation on May 4, 1953. The construction cost totaled \$396,456.40 and was designed to serve a population of 8,000. The residential user fee was \$0.75 per month.



- The Northeast Trunk Sewer is constructed to provide sewer service to the north and northeast sections of the City. The Northeast Trunk provided the first major sanitary sewer conveyance system that did not also collect stormwater drainage.
- 1964 First sewage treatment plant upgrade was completed in March 1964, adding a new 35' digester with mechanical mixing and upgraded digester heating system.
- 1971 Major expansion and upgrade of the wastewater plant to an activated sludge treatment system to meet a growing population and changing water quality standards.
- 1989 Department of Environmental Quality (DEQ) conducts first Total Maximum Daily Load (TMDL) study on the South Yamhill River. The study determines phosphorus and ammonia limits (nutrients) are necessary.

- Alternatives are studied to achieve new requirements with consultant CH2M-Hill to develop the 1991 Facilities Plan. This included an infiltration & inflow (I&I) reduction analysis of the conveyance system.
- A fast-track design for new wastewater facilities is conducted. The City's Pretreatment Program is approved by DEQ on October 25, 1992.
- 1993 City breaks ground on constructing the new Water Reclamation Facility (WRF).



Department of Environmental
Quality (DEQ) issues a
Stipulation and Final Order
(SFO) to eliminate all sewage
overflows into the Yamhill River
from the City's conveyance
system during storm events
when rainfall is less than a one
in 5-year storm event.

<i>n</i> to for
reach n the
tation ion
ed Pump
om
uilt, e #1
were #2 ed.
I in the nt.
ding is
ntic well of up v # se I n

effluent.

WRF added a third channel of

ultraviolet (UV) lights, which is

used to disinfect the WRF's

1999

Conveyance System

assumes supervisory

Maintenance crew moves to the

division. The WRF Manager

management of the program.

1996

replacement project begins.

program implemented.

Cozine Pump Station and trunk

Official Inflow and Infiltration (I&I)

- 2006 Water Reclamation Facility and Conveyance System
 Maintenance are re-named
 Wastewater Services Division.
- Pacific Northwest Clean Water
 Association (PNCWA)
 presents WRF with
 2005 Compliance
 Award for no permit
 violations in calendar
 year 2005.
- PCWA presents WRF with 2006
 Project of the Year Award for the energy saving HVAC upgrade to the Administration Building.



- 2008 PNCWA presents WRF with 2007 Compliance Award for no permit violations in calendar year 2007.
- 2008 DEQ working on the second TMDL analysis on Yamhill River addressing bacteria, temperature, and iron.

- 2008 Sanitary sewer master plan updates completed for the Water Reclamation Facilities and the Conveyance System.
- 2010 City successfully completes decade long consent decree. No permit violations or sanitary sewer overflows. High School Basin I&I project completed. Secondary Treatment improvements in design.
- 2011 Modifications to the WRF processes allow for increased hydraulic capacity. Dave Gehring is selected as the PNCWA Oregon Operator of the Year.
- 2012 Downtown area I&I project completed, which included separation of combined sanitary and storm lines. Pump project was completed at Cozine pump station, which will increase efficiency and reduce energy usage during the summer. Received Requests for Proposals for WRF expansion and CH2M Hill was selected to design the project.

Miller Addition sanitary sewer rehabilitation project completed to reduce I & I. Updated control system and data collection software to improve reliability and efficiency. WRF expansion process began with CH2M Hill preliminary design.

2013

Ground breaking commenced in July of 2014 for the expansion of the secondary treatment process at the Water Reclamation Facility (WRF). When completed, the WRF will be able to better manage flow during wet weather conditions and to increase capacity to accommodate future population growth, while continuing to produce high quality effluent and Class A biosolids that benefit the environment.



2014 Completion of the City's updated Sewer Use Ordinance and Significant Industrial User Implementation Manual for the Wastewater Services Pretreatment Program. This process involved major changes to incorporate federally mandated language into the City's Municipal Code. After several years, multiple revisions, and a public hearing period, the new ordinance was approval by the Oregon DEQ and the EPA. The City Council adopted Sewer Use Ordinance 4987 in early January 2015.

Completion of the Secondary
Clarifiers and Autothermal
Thermophilic Aerobic Digester
(ATAD) coating, and
construction of the grit drying
area at the WRF.



Replacement of two main pumps and variable frequency drives (VFD) at the Cozine Pump Station.

Engineering and design for the replacement of the 3 Mile Lane #3 Pump Station.

2016 Completion of the Water Reclamation Facility secondary treatment expansion.



The expansion project received Project of the Year 2016 award from American Public Works Association (APWA) Oregon Chapter. Project of the Year awards are given to recognize "excellence, innovation and cooperation with regard to the management and administration of public works projects."

2017 Completion of the 3 Mile Lane #3 Pump Station.

Cook School sewer rehabilitation project completion.

Oregon DEQ performed an audit on the Pretreatment Program.

Design and engineering for UV and tertiary projects.

Converted monthly discharge monitoring report to electronic submission as required by new US EPA standard.

2018 Completed design and started construction of the Tertiary / UV upgrade project.

Started work on NW 12th Street sewer rehabilitation project.

2019 Completed construction of the Tertiary / UV upgrade project.

Started Design for the Biosolids solids handling expansion.

2019	2020	2021	Department : N/A	2022		
ACTUAL	ACTUAL	AMENDED	Section: N/A	PROPOSED	APPROVED	ADOPTED BUDGET
		BUDGET	Program : N/A	BUDGET	BUDGET	
			RESOURCES			
			BEGINNING FUND BALANCE			
1,000,000	1,000,000	1,000,000	4075-05 Designated Begin FB-WW Svc Fd - Sewer A/R Non-cash Designated Beginning Fund Balance for estimated Sewer Accounts Receivalence at July 1	0 vable	0	0
1,725,631	1,922,803	2,301,490	4090 Beginning Fund Balance Estimated July 1 undesignated carryover from prior year	3,600,859	3,600,859	3,600,859
2,725,631	2,922,803	3,301,490	TOTAL BEGINNING FUND BALANCE	3,600,859	3,600,859	3,600,859
2,725,631	2,922,803	3,301,490	TOTAL RESOURCES	3,600,859	3,600,859	3,600,859

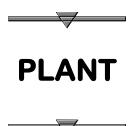
ADMINISTRATION

2019 ACTUAL	2020 ACTUAL	2021 AMENDED BUDGET		Department : 01 - ADMINISTRATION Section : N/A Program : N/A	2022 PROPOSED BUDGET	2022 APPROVED BUDGET	2022 ADOPTED BUDGET
				REQUIREMENTS			
				PERSONNEL SERVICES			
-301	154	0	7000	Salaries & Wages	0	0	0
161,462	144,939	152,131	Office Speci	Salaries & Wages - Regular Full Time Services Manager - 1.00 FTE alist II - 1.00 FTE Public Works - 0.10 FTE	157,514	157,514	157,514
135	77	499	7000-20	Salaries & Wages - Overtime	200	200	200
59	82	0	7300	Fringe Benefits	0	0	0
9,679	8,725	9,464	7300-05	Fringe Benefits - FICA - Social Security	9,541	9,541	9,541
2,264	2,040	2,213	7300-06	Fringe Benefits - FICA - Medicare	2,287	2,287	2,287
49,966	52,619	55,412	7300-15	Fringe Benefits - PERS - OPSRP - IAP	56,528	56,528	56,528
0	0	0	7300-16	Fringe Benefits - PERS Employer Incentive Program	0	0	0
30,373	30,854	31,416	7300-20	Fringe Benefits - Medical Insurance	32,610	32,610	32,610
5,200	4,200	4,200	7300-22	Fringe Benefits - VEBA Plan	4,200	4,200	4,200
218	227	228	7300-25	Fringe Benefits - Life Insurance	226	226	226
772	778	814	7300-30	Fringe Benefits - Long Term Disability	842	842	842
3,408	4,164	4,478	7300-35	Fringe Benefits - Workers' Compensation Insurance	4,663	4,663	4,663
48	44	48	7300-37	Fringe Benefits - Workers' Benefit Fund	48	48	48
318	12,132	1,001	7300-40	Fringe Benefits - Unemployment	1,001	1,001	1,001
263,602	261,033	261,904		TOTAL PERSONNEL SERVICES	269,660	269,660	269,660
				MATERIALS AND SERVICES			
1,300	1,045	1,237	7530 Safety meet	Training ings, training films, posters, and handouts, etc.	1,200	1,200	1,200
3,226	2,145	2,400		Employee Events d city-wide for employee training, materials, and events.	2,800	2,800	2,800

2019 ACTUAL	2020 ACTUAL	2021 AMENDED BUDGET		Department : 01 - ADMINIST Section : N/A Program : N/A	TRATION			2022 PROPOSED BUDGET	2022 APPROVED BUDGET	2022 ADOPTED BUDGET
15,077	8,922	17,500	7550	Travel & Education				15,000	15,000	15,000
			Environmen approved ed	es and registrations to professional organiza t Federation National Conference; and reim ducation programs and travel expenses inco employee state certification.	nbursements to	employees f	or			
			Descrip	<u>vtion</u>	<u>Units</u>	Amt/Unit	<u>Total</u>			
			Profess	sional memberships	1	1,000	1,000			
			Training	g/conferences	1	11,800	11,800			
			Certifica	ations/LME licenses renewal and exam	1	2,200	2,200			
64,800	67,200	69,700	7610-05	Insurance - Liability				72,500	72,500	72,500
68,900	73,300	82,700	7610-10	Insurance - Property				86,600	86,600	86,600
20,591	22,154	31,000	Telephone a	Telecommunications and fax usage, pagers, and Verizon commu e costs for fiber connection to Water Reclar			mputer	28,000	28,000	28,000
11,899	12,700	13,000		Janitorial istration and Headworks building janitorial of	charges.			13,500	13,500	13,500
			Descrip	<u>vtion</u>	<u>Units</u>	Amt/Unit	<u>Total</u>			
			Janitori	al service contract	1	12,500	12,500			
			Janitori	al supplies	1	1,000	1,000			
26,232	22,103	30,000	Department	Materials & Supplies costs for employee protective clothing, safe es, garbage service, advertisement, printing				29,000	29,000	29,000
7,922	8,179	8,000	7740-05	Rental Property Repair & Maint -	Building			8,000	8,000	8,000
			Descrip	<u>vtion</u>	<u>Units</u>	Amt/Unit	<u>Total</u>			
			Liability	Insurance Premiums	1	200	200			
			Propert	y Insurance Premiums	1	700	700			
			Misc m	aintenance, repair, etc	1	7,100	7,100			
41,973	19,167	240,300	Engineering	Professional Services , professional services and membership du IDL), permitting, plans development, etc.	ies: Total Max	imum Daily Lo	oad	240,300	240,300	240,300

2019	2020	2021		Department : 01 - ADMINISTRAT			-	2022	2022	2022
ACTUAL	ACTUAL	AMENDED		Section : N/A				PROPOSED	APPROVED	ADOPTE
		BUDGET		Program : N/A				BUDGET	BUDGET	BUDGE
			<u>Descri</u>	<u>otion</u>	<u>Units</u>	Amt/Unit	<u>Total</u>			
			Audit F	ee Allocation	1	6,900	6,900			
			Section	n 125 Admin Fee	1	50	50			
			City-wi	de Professional Services	1	800	800			
				& Light annual sewer billing fee	1	600	600			
			Enviro	nmental legal assistance	1	5,000	5,000			
			Miscell	aneous wastewater facilities consulting fee	1	20,000	20,000			
			Northw	rest Biosolids Association dues	1	650	650			
			ACWA	membership/program fees	1	4,800	4,800			
			Rental	agreement	1	1,500	1,500			
			Mercui	y TMDL implementation plan development	1	200,000	200,000			
21,323	27,431	30,000		Maintenance & Rental Contracts	: f			50,000	50,000	50,000
			and ground	r Services contracts for maintenance and inspect s.	ions or va	arious facility	systems			
			Descri	<u>otion</u>	<u>Units</u>	Amt/Unit	<u>Total</u>			
			Landso	cape contract	1	43,000	43,000			
			Elevato	or maintenance contract	1	2,300	2,300			
			Fire ala	arm system inspection contract and monitoring	1	1,000	1,000			
			Fire ex	tinguisher and backflow preventer certification	1	3,700	3,700			
17,943	17,248	26,533		M & S Computer Charges aterials & supplies costs shared city-wide				25,614	25,614	25,614
23,953	27,262	39,650	7840-85	M & S Computer Charges - WWS				36,350	36,350	36,350
			Descri	<u>otion</u>	<u>Units</u>	Amt/Unit	<u>Total</u>			
			Replac	ement workstations	4	1,600	6,400			
			Printer	maintenance	1	600	600			
			Printer	replacement	1	1,200	1,200			
				Arcview 17%-shared with lan,Eng,Street,Park Maint	1	2,200	2,200			
			Hanse Maint,	n sewer database 25%-shared with Street,Park Eng	1	3,500	3,500			
			WWS-	MP2 Maint Management Software	1	2,800	2,800			
			Rockw	ell Control Software	1	5,500	5,500			
			Wonde	erware software	1	5,500	5,500			
			Hach V	VIMS software	1	2,700	2,700			
			Win 91	1 software	1	500	500			
			Office	365 licensing	10	240	2,400			
			Swift C	comply software	1	3,050	3,050			
0	6,923	0	8229	Customers Helping Customers matc	hing fun	ıds		0	0	0
43,848	44,631	47,000		Permit & Basin Council Fees ederal agency fees and permits.				55,000	55,000	55,000

2019 ACTUAL	2020 ACTUAL	2021 AMENDED BUDGET		Department : 01 - ADMINISTR Section : N/A	ATION			2022 PROPOSED BUDGET	2022 APPROVED	2022 ADOPTEI
		BUDGET		Program : N/A				BUDGET	BUDGET	BUDGE
			Descrip	<u>tion</u>	<u>Units</u>	Amt/Unit	<u>Total</u>			
			DEQ N	ational Pollutant Discharge Elim (NPDES)	1	34,300	34,300			
			Federal	USGS monitoring site fee - Yamhill	1	16,500	16,500			
			DEQ ce	rtification program fee	1	1,900	1,900			
				ormwater program fee	1	1,350	1,350			
			J	Hazardous substance fee	1	325	325			
			Electric	al inspection	1	625	625			
368,987	360,410	639,020		TOTAL MATERIALS	AND SEI	RVICES		663,864	663,864	663,864
				CAPITAL OUTLAY						
0	2,020	0	8750 I.S. Fund ca	Capital Outlay Computer Charges pital outlay costs shared city-wide				2,826	2,826	2,826
0	0	5,000	8750-85	Capital Outlay Computer Charges	Wastewa	ter Service	S	5,000	5,000	5,000
0	0	0	8800	Building Improvements				0	0	0
0	11,999	0	8850	Vehicles				0	0	0
0	14,019	5,000		TOTAL CAPITA	L OUTLA	<u>AY</u>		7,826	7,826	7,826
632,589	635,462	905,924		TOTAL REQU	REMENT	S		941,350	941,350	941,350



J				13 - WASTEWATER SERVICES FUND			
2019 ACTUAL	2020 ACTUAL	2021 AMENDED		Department : 72 - PLANT Section : N/A	2022 PROPOSED	2022 APPROVED	2022 ADOPTE
		BUDGET		Program : N/A	BUDGET	BUDGET	BUDGE
				REQUIREMENTS			
				PERSONNEL SERVICES			
-1,201	1,084	0	7000	Salaries & Wages	0	0	C
529,459	474,224	556,671	Senior Opera Operator II - Operator I - 2	2.00 FTE nanic/SCADA Technician - 1.00 FTE	555,137	555,137	555,137
0	15,272	33,868	7000-10	Salaries & Wages - Regular Part Time	0	0	(
8,974	17,405	13,777	7000-15 Extra Help -	Salaries & Wages - Temporary Wastewater Services - 0.39 FTE	11,816	11,816	11,816
10,645	14,482	14,999	7000-20	Salaries & Wages - Overtime	14,000	14,000	14,000
151	1,759	0	7300	Fringe Benefits	0	0	(
32,487	31,048	38,398	7300-05	Fringe Benefits - FICA - Social Security	35,148	35,148	35,148
7,598	7,261	8,979	7300-06	Fringe Benefits - FICA - Medicare	8,424	8,424	8,424
136,635	131,638	180,378	7300-15	Fringe Benefits - PERS - OPSRP - IAP	172,031	172,031	172,03
0	0	0	7300-16	Fringe Benefits - PERS Employer Incentive Program	0	0	(
123,148	124,495	171,148	7300-20	Fringe Benefits - Medical Insurance	144,274	144,274	144,274
20,000	19,333	25,000	7300-22	Fringe Benefits - VEBA Plan	19,000	19,000	19,000
936	864	1,080	7300-25	Fringe Benefits - Life Insurance	934	934	934
2,913	2,582	3,236	7300-30	Fringe Benefits - Long Term Disability	3,034	3,034	3,034
15,503	19,763	25,021	7300-35	Fringe Benefits - Workers' Compensation Insurance	23,472	23,472	23,472
210	176	230	7300-37	Fringe Benefits - Workers' Benefit Fund	239	239	239
887,457	861,386	1,072,785		TOTAL PERSONNEL SERVICES	987,509	987,509	987,509
				MATERIALS AND SERVICES			
0	0	0	7550	Travel & Education	0	0	(
3,780	3,188	5,500	7590 Gas and dies	Fuel - Vehicle & Equipment sel - vehicles, rolling stock and generators.	4,500	4,500	4,500

2019 ACTUAL	2020 ACTUAL	2021 AMENDED BUDGET		Department : 72 - PLANT Section : N/A Program : N/A				2022 PROPOSED BUDGET	2022 APPROVED BUDGET	2022 ADOPTEI BUDGE
396,309	360,391	420,000		Electric & Natural Gas nd natural gas for the Water Reclamation F tions	Facility at 3500 Cl	earwater Driv	e and	410,000	410,000	410,000
			Desc	ription	<u>Units</u>	Amt/Unit	<u>Total</u>			
			Electi	ricity	1	390,000	390,000			
			Natur	al gas	1	20,000	20,000			
0	0	0	7660	Materials & Supplies				0	0	0
109,763	131,842	120,000		Chemicals nemicals used at the Water Reclamation F	acility.			120,000	120,000	120,000
			Desc	<u>ription</u>	<u>Units</u>	Amt/Unit	<u>Total</u>			
			Alum	num compounds	1	70,000	70,000			
			Polyn	ners	1	20,000	20,000			
				m Hypochlorite	1	5,000	5,000			
				nity products	1	20,000	20,000			
			Misce	ellaneous plant chemicals	1	5,000	5,000			
30,365	24,327	34,000	7720-04 Supplies r	Repairs & Maintenance - Supp elated to the Water Reclamation Facility a				34,000	34,000	34,000
			Desc	<u>ription</u>	<u>Units</u>	Amt/Unit	<u>Total</u>			
			Tools		1	2,000	2,000			
				scape-barkdust, irrigation, etc	1	4,000	4,000			
			•	ations lab supplies	1	3,000	3,000			
				ners, belts, seals, filters, etc	1	11,000	11,000			
			Lubri		1	5,000	5,000			
				ials for equipment rehabilitation	1	5,000	5,000			
				parts and accessories	1	1,000	1,000			
				rical components	1	1,500	1,500			
			_	arbage service	1	1,500	1,500			
141,563	157,976	205,000		Repairs & Maintenance - Equip nd replacement of existing Water Reclama sses.		oump station	equipment	200,000	200,000	200,000

2022 ADOPTE	2022 APPROVED	2022 PROPOSED				Department : 72 - PLANT	2021 AMENDED	2020 ACTUAL	2019 ACTUAL
BUDGE	BUDGET	BUDGET				Section: N/A	BUDGET	ACTUAL	ACTUAL
			T-1-1	A (/L L - ')	11.26	Program : N/A			
			<u>Total</u>	Amt/Unit	<u>Units</u>	Description			
			9,000	9,000	1 1	Instrumentation and controls			
			3,000 15,000	3,000 15,000	1	Rental equipment			
			10,000	10,000	1	Building and structure repairs Electrical systems			
			8,000	8,000	1	HVAC systems			
			95,000	95,000	1	Mechanical equipment repairs			
			4,000	4,000	1	Landscape and irrigation			
			4,000	4,000	1	Chemical delivery systems			
			9,000	9,000	1	Pump station SCADA systems			
			18,000	18,000	1	UV lamps			
			25,000	25,000	1	Biofilter media			
5,000	5,000	5,000	20,000	20,000	•		9 000	2.740	2 700
5,000	5,000	5,000	е.	e maintenance	eventative	7720-14 Repairs & Maintenance - Vehic Water Reclamation Facility vehicle and forklift repair	8,000	2,748	2,780
			<u>Total</u>	Amt/Unit	<u>Units</u>	<u>Description</u>			
			1,500	1,500	1	Wear items batteries, tires, etc			
			2,500	2,500	1	Mechanical repairs			
			1,000	1,000	1	Preventative maintenance			
280	280	280				7750 Professional Services	330	293	338
			<u>Total</u>	Amt/Unit	<u>Units</u>	<u>Description</u>			
			280	280	1	Section 125 Admin Fee			
180,000	180,000	180,000	dust	es minor road	ty, include	7780-25 Contract Services - Biosolids Biosolids contract hauling from the Water Reclamatic control and associated costs.	180,000	178,125	135,378
			<u>Total</u>	Amt/Unit	<u>Units</u>	<u>Description</u>			
			177,800	177,800	1	Hauling and application			
			2,200	2,200	1	Site management			
5,000	5,000	5,000		tenance.	and main	7800 M & S Equipment Equipment necessary for plant and pump station op	5,000	1,199	1,937
958,780	958,780	958,780				TOTAL MATERI	977,830	860,088	822,212
						CAPITAL OUTLAY			
(0	0				·	15,000	0	0
(0	0				Plant equipment replacement 8800 Building Improvements	0	0	0
(0	0				• .	_	_	_
								0	0
	0	0		<u>\Y</u>	OUTLA	TOTAL CA	15,000	0	0
1,946,289	1,946,289	1,946,289		•	=N/ENT	TOTAL RE	2,065,615	1,721,474	1,709,669

ENVIRONMENTAL SERVICES

75 - WASTEWATER SERVICES FUND

	•			73 - WASTEWATER SERVICES FUND			
2019 ACTUAL	2020 ACTUAL	2021 AMENDED BUDGET		Department : 74 - ENVIRONMENTAL SERVICES Section : N/A	2022 PROPOSED BUDGET	2022 APPROVED BUDGET	202 ADOPTE BUDGE
				Program : N/A			
				REQUIREMENTS			
				PERSONNEL SERVICES			
1,198	-20	0	7000	Salaries & Wages	0	0	0
215,032	258,728	253,061	Senior Envir Environmen	Salaries & Wages - Regular Full Time Environmental Services - 1.00 FTE ronmental Technician - 1.00 FTE tal Technician II - 1.00 FTE Technician - 1.00 FTE	265,421	265,421	265,421
5,949	6,213	11,479	7000-15 Extra Help -	Salaries & Wages - Temporary Wastewater Services - 0.38 FTE	11,816	11,816	11,816
0	0	1,000	7000-20	Salaries & Wages - Overtime	699	699	699
500	1,200	1,200	7000-37	Salaries & Wages - Medical Opt Out Incentive	0	0	C
595	232	0	7300	Fringe Benefits	0	0	0
13,764	16,183	16,539	7300-05	Fringe Benefits - FICA - Social Security	16,815	16,815	16,815
3,219	3,785	3,869	7300-06	Fringe Benefits - FICA - Medicare	4,030	4,030	4,030
50,347	66,396	77,450	7300-15	Fringe Benefits - PERS - OPSRP - IAP	84,291	84,291	84,291
0	0	0	7300-16	Fringe Benefits - PERS Employer Incentive Program	0	0	C
39,112	38,375	42,770	7300-20	Fringe Benefits - Medical Insurance	57,898	57,898	57,898
5,000	6,000	6,000	7300-22	Fringe Benefits - VEBA Plan	8,000	8,000	8,000
369	405	432	7300-25	Fringe Benefits - Life Insurance	432	432	432
1,204	1,242	1,380	7300-30	Fringe Benefits - Long Term Disability	1,446	1,446	1,446
6,656	9,349	10,727	7300-35	Fringe Benefits - Workers' Compensation Insurance	11,229	11,229	11,229
86	83	101	7300-37	Fringe Benefits - Workers' Benefit Fund	101	101	101
343,029	408,171	426,008		TOTAL PERSONNEL SERVICES	462,178	462,178	462,178
				MATERIALS AND SERVICES			
14,778	22,539	23,000		Materials & Supplies and supplies to support permit, pretreatment, and laboratory work and activities. Stion Units Amt/Unit Total	26,000	26,000	26,000
			Permit I	lab materials and supplies to support permit 1 24,000 24,000 tment training and outreach supplies 1 2,000 2,000			

City of McMinnville Budget Document Report

2019 ACTUAL	2020 ACTUAL	2021 AMENDED BUDGET		Department : 74 - ENVIRONMEN Section : N/A Program : N/ A	TAL SE	RVICES		2022 PROPOSED BUDGET	2022 APPROVED BUDGET	2022 ADOPTEI BUDGE
5,203	8,323	10,000	7750	Professional Services				13,350	13,350	13,350
			Descr	<u>ption</u>	<u>Units</u>	Amt/Unit	<u>Total</u>			
			Section	n 125 Admin Fee	1	50	50			
			Lab in	strumentation calibration/fume hood certification	1	2,700	2,700			
			DI Wa	ter system rental/sanitization	1	3,600	3,600			
			Pretre	atment assistance	1	7,000	7,000			
31,316	39,746	48,000		Contract Services - Lab poratory services necessary for permit and industrater quality sampling of South Yamhill River.	ial compl	iance which in	cludes	50,000	50,000	50,000
4,400	6,287	5,000	7800 Laboratory	M & S Equipment instrumentation or sampling monitoring equipment	nt			5,000	5,000	5,000
55,696	76,894	86,000		TOTAL MATERIALS A	ND SEI	RVICES		94,350	94,350	94,350
				CAPITAL OUTLAY						
0	0	27,500		Equipment equipment replacement				0	0	(
0	0	27,500		TOTAL CAPITAL	OUTLA	AY		0	0	
398,725	485,065	539,508		TOTAL REQUIR	EMENT	S		556,528	556,528	556,528

CONVEYANCE SYSTEMS

<u>Organization Set – Sections</u>

Sanitary

Organization Set #

75-78-320

900 2000				73 - WASTEWATER SERVICES FUND			
2019 ACTUAL	2020 ACTUAL	2021 AMENDED BUDGET		Department : 78 - CONVEYANCE SYSTEMS Section : 320 - SANITARY	2022 PROPOSED BUDGET	2022 APPROVED BUDGET	202 ADOPTE BUDGI
				Program : N/A REQUIREMENTS			
				PERSONNEL SERVICES			
310	186	0	7000	Salaries & Wages	0	0	(
299,831	322,420	333,873	Senior Utility	Salaries & Wages - Regular Full Time - SS & SD Maintenance - 0.90 FTE y Worker - 0.90 FTE er II - 3.60 FTE	339,595	339,595	339,59
2,196	1,500	3,001	7000-20	Salaries & Wages - Overtime	2,500	2,500	2,50
1,080	1,080	1,080	7000-37	Salaries & Wages - Medical Opt Out Incentive	1,080	1,080	1,080
376	200	0	7300	Fringe Benefits	0	0	
18,540	19,896	20,954	7300-05	Fringe Benefits - FICA - Social Security	20,763	20,763	20,76
4,336	4,653	4,902	7300-06	Fringe Benefits - FICA - Medicare	4,976	4,976	4,97
78,663	99,531	103,613	7300-15	Fringe Benefits - PERS - OPSRP - IAP	108,744	108,744	108,74
0	0	0	7300-16	Fringe Benefits - PERS Employer Incentive Program	0	0	
28,980	36,919	37,572	7300-20	Fringe Benefits - Medical Insurance	38,994	38,994	38,99
4,575	5,775	5,400	7300-22	Fringe Benefits - VEBA Plan	5,400	5,400	5,40
559	583	588	7300-25	Fringe Benefits - Life Insurance	588	588	58
1,643	1,760	1,806	7300-30	Fringe Benefits - Long Term Disability	1,842	1,842	1,84
12,798	19,164	20,654	7300-35	Fringe Benefits - Workers' Compensation Insurance	20,986	20,986	20,98
117	110	126	7300-37	Fringe Benefits - Workers' Benefit Fund	126	126	12
454,005	513,776	533,569		TOTAL PERSONNEL SERVICES	545,594	545,594	545,59
				MATERIALS AND SERVICES			
15,909	15,836	23,000	7590	Fuel - Vehicle & Equipment	23,000	23,000	23,00
1,000	1,002	1,500	7600 Electric cost	Electric & Natural Gas ts associated with Conveyance building.	1,200	1,200	1,20
12,536	22,125	22,000		Repairs & Maintenance - Supplies maintenance supplies: fasteners, hydraulic connectors, switches, fittings, cables, camera seals, and root cutter blades, etc.	18,000	18,000	18,00
18,080	7,998	22,000		Repairs & Maintenance - Equipment utine repairs of the cameras, monitors, computers, generator, transporters, and anical devices not associated with vehicle repairs.	18,000	18,000	18,00
22,219	24,581	23,000	7720-14 Includes rou	Repairs & Maintenance - Vehicles utine repairs for VacCon, TV van, conveyance service truck, and rental ts when equipment is out of service.	26,000	26,000	26,00

				75 WASTEWATER SERVICES FORD			
2019 ACTUAL	2020 ACTUAL	2021 AMENDED BUDGET		Department : 78 - CONVEYANCE SYSTEMS Section : 320 - SANITARY Program : N/A	2022 PROPOSED BUDGET	2022 APPROVED BUDGET	2022 ADOPTEI BUDGE
33,777	21,420	50,000	Routine repa	Repairs & Maintenance - Sanitary Sewer Mainline/Lateral airs and maintenance of sewer mainlines, laterals, and manholes; including: pipe ing, grouting, and other repairs to meet infiltration and inflow (I&I) reduction goals.	30,000	30,000	30,000
8,209	0	10,000	Consulting a	Professional Services and engineering services related to sanitary sewer systems including infiltration & sement, design, planning and other related services.	10,000	10,000	10,000
3,613	4,209	5,000		M & S Equipment System maintenance equipment.	5,000	5,000	5,000
115,343	97,171	156,500		TOTAL MATERIALS AND SERVICES	131,200	131,200	131,200
				CAPITAL OUTLAY			
0	0	0	8710	Equipment	0	0	0
0	34,386	0	8850	Vehicles	0	0	0
77,166	119,695	150,000		Sanitary Sewer Replacements - Mainline/Lateral n repair and replacement of sewer system mainlines and manholes.	100,000	100,000	100,000
77,166	154,081	150,000		TOTAL CAPITAL OUTLAY	100,000	100,000	100,000
646,514	765,028	840,069		TOTAL REQUIREMENTS	776,794	776,794	776,794

NON-DEPARTMENTAL

			75 - WASTEWATER SERVICES FUND			
2019 ACTUAL	2020 ACTUAL	2021 AMENDED BUDGET	Department : 99 - NON-DEPARTMENTAL Section : N/A Program : N/A	2022 PROPOSED BUDGET	2022 APPROVED BUDGET	2022 ADOPTED BUDGET
			RESOURCES			
			INTERGOVERNMENTAL			
0	0	0	545 Federal FEMA Grant	0	0	0
0	35,419	0	Coronavirus Relief Fund (CRF)	0	0	0
0	35,419	0	TOTAL INTERGOVERNMENTAL	0	0	0
			CHARGES FOR SERVICES			
15,175	10,052	13,200	6400-40 Property Rentals - House Riverside Drive house rental income.	13,200	13,200	13,200
6,426	13,110	13,125	6400-45 Property Rentals - Farm Farm land lease on Water Reclamation Facility property.	13,128	13,128	13,128
10,207,145	10,291,658	10,241,136	Sewer User Charges Monthly sewer charges based on water consumption and discharge loading.	10,750,000	10,750,000	10,750,000
			Budget Note: In fiscal year 2019-20 the franchise fee was directly allocated to the General fund at the time the revenue was received. This process is being updated for fiscal	I		
61,812	75,052	46,906	Septage Fees Dumping fees collected from haulers for septic tank and portable toilet waste.	90,000	90,000	90,000
10,290,558	10,389,872	10,314,367	TOTAL CHARGES FOR SERVICES	10,866,328	10,866,328	10,866,328
			MISCELLANEOUS			
26,997	31,046	54,800	310 Interest	20,000	20,000	20,000
33,888	3,688	1,000	Other Income	1,000	1,000	1,000
0	0	0	6600-05 Other Income - Workers' Comp Reimbursement	0	0	0
60,885	34,734	55,800	TOTAL MISCELLANEOUS	21,000	21,000	21,000
			TRANSFERS IN			
13,342	55,041	57,237	900-85 Transfers In - Insurance Services	14,442	14,442	14,442
			DescriptionUnitsAmt/UnitToHR-Insurance Service Fund distribution114,44214,4	<u>otal</u> 142		
13,342	55,041	57,237	TOTAL TRANSFERS IN	14,442	14,442	14,442
10,364,786	10,515,066	10,427,404	TOTAL RESOURCES	10,901,770	10,901,770	10,901,770

			עו	-3 FUN	VAICI	13 - WASTEWATER SER			J
2022 ADOPTE	2022 APPROVED	2022 PROPOSED		Department : 99 - NON-DEPARTMENTAL Section : N/A			2021 AMENDED	2020 ACTUAL	2019 ACTUAL
BUDGE	BUDGET	BUDGET				Program : N/A	BUDGET		
					NTS	REQUIREME			
						MATERIALS AND SERVICES			
50,000	50,000	50,000				7500 Credit Card Fees	0 7500	0	0
542,000	542,000	542,000	al year	dated for fisc	oeing up	8227 Franchise Fee expense Budget Note: In fiscal year 2019-20 the franchise fee was di Fund at the time the revenue was received. This process is 2020-21. The full revenue will be recorded in the Wastewate payment to the General Fund will be recorded.	Fund a 2020-2	0	0
20,000	20,000	20,000		ıds	ing fur	8229 Customers Helping Customers match	0 8229	0	0
612,000	612,000	612,000		RVICES	ND SE	TOTAL MATERIALS A	512,060	0	0
						TRANSFERS OUT			
361,69	361,697	361,697				9700-01 Transfers Out - General Fund	359,141 9700 -	331,187	304,257
			<u>Total</u>	Amt/Unit	<u>Units</u>	<u>Description</u>			
			27,236	27,236	1	Wastewater Services Fund support of Engineering operations.			
			334,461	334,461	1	Engineering, Admin, & Finance personnel services support.			
6,013,408	6,013,408	6,013,408	per the	nprovements	capital ir	9700-77 Transfers Out - Wastewater Capital Transfer to Wastewater Capital Fund for wastewater system Wastewater System (WWS) Financial Plan.	6,177,497 9700 - Transi Waste	5,752,934	6,429,189
			<u>Total</u>	Amt/Unit	<u>Units</u>	Description	<u>D</u>		
			6,013,408	6,013,408	1	Ratepayer contribution for FY22	R		
53,87	53,876	53,876				9700-80 Transfers Out - Information Systems	53,603 9700 -	47,461	46,669
			<u>Total</u> 53,876	Amt/Unit 53,876	<u>Units</u> 1	<u>Description</u> Information Systems personnel services support.	_		
6,428,98	6,428,981	6,428,981		<u>JT</u>	RS OL	TOTAL TRANSFE	6,590,241	6,131,582	6,780,115
						CONTINGENCIES			
900,00	900,000	900,000				9800 Contingencies	900,000 9800	0	0
900,00	900,000	900,000		<u>:S</u>	ENCIE	TOTAL CONTING	900,000	0	0
						ENDING FUND BALANCE			
(0	0	/able			9975-05 Designated End FB - WW Svc Fd - Se Non-cash Designated Ending Fund Balance for estimated Se balance at June 30		1,000,000	1,000,000

2019 ACTUAL	2020 ACTUAL	2021 AMENDED BUDGET	Section . IVA	2022 PROPOSED BUDGET	2022 APPROVED BUDGET	2022 ADOPTED BUDGET
1,922,803	2,699,258	375,477	9999 Unappropriated Ending Fd Balance Undesignated carryover for July 1 from proposed budget year to subsequent year, includes the excess (deficit) of revenues over (under) expenditures from proposed budge year operations	2,340,687	2,340,687	2,340,687
2,922,803	3,699,258	1,375,477	TOTAL ENDING FUND BALANCE	2,340,687	2,340,687	2,340,687
9,702,918	9,830,840	9,377,778	TOTAL REQUIREMENTS	10,281,668	10,281,668	10,281,668

2019 ACTUAL	2020 ACTUAL	2021 AMENDED BUDGET	Department : N/A Section : N/A Program : N/A	2022 PROPOSED BUDGET	2022 APPROVED BUDGET	2022 ADOPTED BUDGET
13,090,416	13,437,869	13,728,894	TOTAL RESOURCES	14,502,629	14,502,629	14,502,629
13,090,416	13,437,869	13,728,894	TOTAL REQUIREMENTS	14,502,629	14,502,629	14,502,629

Budget Highlights

- \$ 8,540,000 Design and construction of the Solids Treatment Capacity Improvements project.
- \$ 1,075,000 Design and construction of a new force main as part of ODOT's Three Mile Lane Bridge replacement project;
- \$ 1,760,000 Design and construction of the upgrade to the Water Reclamation Facility Administration Building.
- \$ 2,440,000 Continued sewer rehabilitation and reconstruction projects at various locations around the City to address inflow and infiltration (I&I).
- \$ 800,000 Planned major equipment replacement projects, including the addition of an emergency generator at the Cozine Pump Station, Influent Screen Replacements, Programmable Logic Controller Upgrades; Roof replacement on the Water Reclamation Facility Administration Building.
- \$ 350,000 Water Reclamation Facility Master Plan updates
- \$ 6,013,408 Transfer in from Wastewater Services Fund to cover the ratepayer contribution for capital needs per the approved 2017 Wastewater Services Financial Plan.

Core Services

- Capital improvement planning and construction for the City's wastewater collection system and Water Reclamation Facility (WRF) to meet needs of increased growth of community and ever-changing regulatory climate.
- Continue projects to reduce the infiltration and inflow of ground water and rain into the City's sanitary collection system.

Future Challenges and Opportunities

- Continued prudent and timely review of the Wastewater Financial Plan, and corresponding implementation of rate adjustments necessary to meet the operations, maintenance, and capital construction needs identified in the updated Conveyance System and Water Reclamation Facilities Master Plans.
- Future Wastewater Financial Plan efforts should include a review of policy options related to rates for low income/senior users.

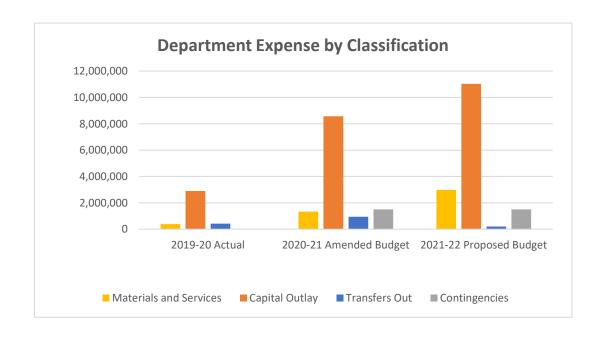


The City continued to invest in upgrades to the public sanitary sewer system in 2019. Work included recoating of tertiary clarifiers #1 & #2 and ATAD #3 at the Water Reclamation Facility.

Wastewater Capital Fund 2021 - 2022 Proposed Budget

Fund Cost	Summary
-----------	---------

	2019-20 Actual	2020-21 Amended Budget	2021-22 Proposed Budget	Budget Variance
Revenue				
Beginning Fund Balance	28,522,742	31,800,628	35,130,802	3,330,174
Charges for Services	1,104,163	325,000	325,000	0
Miscellaneous	544,868	692,900	312,500	-380,400
Transfers In	5,752,934	6,228,059	6,175,029	-53,030
Revenue Total	35,924,707	39,046,587	41,943,331	2,896,744
Expenses				
Materials and Services	390,965	1,335,500	2,979,800	1,644,300
Capital Outlay	2,902,492	8,575,000	11,035,000	2,460,000
Transfers Out	423,794	943,276	204,847	-738,429
Contingencies	0	1,500,000	1,500,000	0
Expenses Total	3,717,250	12,353,776	15,719,647	3,365,871
Ending Fund Balance	32,207,457	26,692,811	26,223,684	-469,127



1969 Voters approve \$710,000 six-1993 1995 December 1993. New Water Reclamation \$10,121,020 State of Oregon Facility and Raw Sewage year sewage disposal general obligation bond issue. Bond Bank, Special Public Pump Station complete. Works Fund (SPWF) 20-year 1987 Sewer Capital Fund 1996 Major repair and replacement Loan to partially fund a new established for future sewer of Cozine Trunk Line and water reclamation facility. Pump Station complete. treatment plant expansion and January 1994, City Council 1994 sewer system capital July 2000, \$3,590,000 State 2000 improvements. passes Resolution 1994 - 01 of Oregon Bond Bank Water/ for the purpose of providing a 1992 April 1992, City Council Wastewater 10-Year Loan to comprehensive framework continue funding significant passes Resolution 1992 – 14 for the issuance of revenue authorizing the use of bond sewer system improvements. bonds. This resolution revenues to pay for preestablishes the debt service Spending reaches an 2000 incurred expenses for the bond covenants that require estimated \$54 million on the wastewater treatment facility. City Council to maintain WRF construction, pump This resolution allows the City sewer rates at adequate station improvements, and to re-pay expenses incurred levels to operate and collection system repairs. prior to sewer revenue bond maintain the sewer system, issuance. pay debt service, and 2001 **Evans Street Sewer** maintain a specified level of Reconstruction Project 1992 August 1992, City Council cash operating and debt complete. passes Resolution 1992 – 28 service reserves. authorizing the issuance of High School Basin Sewer 2002 revenue bonds for the purpose 1994 February 1994, \$28,560,000 Reconstruction Project of financing the acquisition, Sewerage System Revenue complete. construction, installation, and 20-Year Bonds issuance to equipping of facilities for the complete funding the new 2003 Three Mile Lane Pump City's wastewater Water Reclamation Facility,

improvements.

Raw Sewage Pump Station,

and significant sewer system

management program.

Station #1 Replacement

Project complete.

- February 2004, \$23,6980,000 10-year refinancing of remaining 1993 SPWF Loan and 1994 Sewer Revenue Bonds saving sewer ratepayers ~\$2,200,000.
- 2004 May 2004, City completes 2004 Sewer Rate Equity Review and City Council passes Resolution 2004 13 revising sewer user fees and sewer SDCs rates set to achieve \$7.5 million capital reserve in 10 years for future Water Reclamation Facility expansion.
- 2005 Three Mile Lane Trunk Sewer Replacement Project is completed, removing the Three Mile Lane #2 Pump-Station from service.
- The City Council adopted a new sanitary sewer system development charge rate of \$2,808 per equivalent dwelling unit.
- 2007 The City Council adopted a new sanitary sewer system development charge rate of \$2,870 per equivalent dwelling unit.

- **2009** DEQ approves the WRF Facilities Plan.
- 2009 The Elm Street Sewer Rehabilitation Project was completed.
- 2010 The Saylor's Addition and High School Basin Sewer Rehabilitation projects were completed.
- **2012** The Downtown Basin Sewer Rehabilitation project was completed.
- **2013** Design work begins for the expansion of the WRF
- 2016 Construction of the WRF
 Expansion is completed. The final project cost of ~\$13-million was ~ \$2.5-million less than the project estimate included in the adopted 2010 Wastewater Treatment Facilities master plan. The City was awarded a "2016 Project of the Year" award by the Oregon Chapter of the American Public Works Association (OR APWA) for the project work.



- 2020 The 12th Street Sanitary Sewer Rehabilitation Project was completed.
- **2020** Design Work begins for the Biosolids Storage and Grit System Expansion Project.
- 2021 Emergency Stand-by
 Generators are installed at
 the Water Reclamation
 Facility and Raw Sewage
 Pump Station.

	-		77 - WASILWAILK CAITIALTOND			
2019 ACTUAL	2020 ACTUAL	2021 AMENDED BUDGET	Department : N/A Section : N/A Program : N/A	2022 PROPOSED BUDGET	2022 APPROVED BUDGET	2022 ADOPTE BUDGE
			RESOURCES			
			BEGINNING FUND BALANCE			
3,401,200	3,138,300	2,855,600	4077-99 Designated Begin FB-WW Cap Fd - PERS Refinancing Reserve	2,552,100	2,552,100	2,552,100
20,879,605	25,384,442	28,945,028	4090 Beginning Fund Balance Estimated July 1 undesignated carryover from prior year	32,578,702	32,578,702	32,957,702
			Budget Note: SDC accounting discloses an extremely large negative system development charge fund balance. This negative balance indicates that the building of the WRF and sewer system improvements could have been significantly funded by SDCs, but was instead funded by the sale of revenue bonds since adequate SDCs were not available.			
24,280,805	28,522,742	31,800,628	TOTAL BEGINNING FUND BALANCE	35,130,802	35,130,802	35,509,802
			CHARGES FOR SERVICES			
1,031,922	1,104,163	325,000	5500 System Development Charges Sewer system development charges (SDC) collected from new construction and additions to commercial or industrial projects that increase the loading on the sanitary sewer system.	325,000	325,000	325,000
1,031,922	1,104,163	325,000	TOTAL CHARGES FOR SERVICES	325,000	325,000	325,000
			MISCELLANEOUS			
535,455	539,468	680,400	6310 Interest	300,000	300,000	300,000
0	0	2,500	6500-05 Private Sewer Lateral - Loan Repayment Payments on "loans" City has made to property owners to enable the property owner to repair a defective private sewer lateral.	2,500	2,500	2,500
4,250	5,400	10,000	6500-10 Private Sewer Lateral - Penalty Property owner penalty of \$50 per month when owner fails to repair private sewer lateral.	10,000	10,000	10,000
			Budget Note: Penalty begins accruing 90 days after Notice of Defect issued. If private lateral is repaired within 10 months, penalty accruals absolved.			
0	0	0	6600 Other Income	0	0	C
539,705	544,868	692,900	TOTAL MISCELLANEOUS	312,500	312,500	312,500
			TRANSFERS IN			
6,429,189	5,752,934	6,177,497	6900-75 Transfers In - Wastewater Services Transfer from the Wastwater Services Fund for capital improvements per the Wastewater System (WWS) Financial Plan. Description Units Amt/Unit Total	6,013,408	6,013,408	6,013,408
			Ratepayer contribution for FY22 1 6,013,408 6,013,408			

2019 ACTUAL	2020 ACTUAL	2021 AMENDED BUDGET		Department : N/A Section : N/A Program : N/A				2022 PROPOSED BUDGET	2022 APPROVED BUDGET	2022 ADOPTEI BUDGE
0	0	50,562	6901-01	Transfers In - Interfund Debt - Genera	al Fund			161,621	161,621	161,621
			Descrip	<u>tion</u>	<u>Units</u>	Amt/Unit	<u>Total</u>			
			Paymer	t on 2021 Police vehicles -3	1	38,980	38,980			
			Paymer	t on 2021 Police audio visual equipment	1	5,716	5,716			
			Paymer	nt on 2021 Fire Dept vehicle & air compressor	1	26,366	26,366			
			Paymer	t on 2021 Fire Dept defibrilators	1	53,247	53,247			
			Paymer	t on 2020 Police vehicles - 3	1	37,312	37,312			
0	0	0	6901-25	Transfers In - Interfund Debt - Airpor	t Mainte	nance		0	0	C
6,429,189	5,752,934	6,228,059		TOTAL TRANSI	FERS IN	<u>l</u>		6,175,029	6,175,029	6,175,029
32,281,621	35,924,707	39,046,587		TOTAL RESOL	JRCES			41,943,331	41,943,331	42,322,331

			11	- WASIEWAIER	9/ 11 11/11					
2019 ACTUAL	2020 ACTUAL	2021 AMENDED BUDGET		Department : N/A Section : N/A Program : N/A				2022 PROPOSED BUDGET	2022 APPROVED BUDGET	2022 ADOPTED BUDGET
				REQUIR	EMENTS					
			MA	TERIALS AND SERVICES						
26,376	12,167	22,500	7750 Pro	essional Services				28,800	28,800	28,800
			Miscellaneous F	ation ssional Services Professional Services - Wastewatel	<u>Units</u> 1 1	Amt/Unit 13,100 700 15,000	Total 13,100 700 15,000			
0	0	0		iessional Services - Projects clamation Facilities Plan & Convey		n Update	•	350,000	350,000	350,000
0	70,350	250,000	7770-40 Pro	fessional Services - Projects s for the grit system expansion proj		n Expans	ion	440,000	440,000	440,000
0	145	400,000		ressional Services - Projects of or the construction of an addition			ker	1,500,000	1,500,000	1,500,000
306,385	120,741	2,000		fessional Services - Projects s for the tertiary filtration system ex			pansion	0	0	0
32,481	43,631	50,000		ressional Services - Projects of or the installation of a 16" diamed Lane Bridge.				75,000	75,000	75,000
111,353	143,109	165,000	7770-57 Pro	fessional Services - Projects for the design and contract docur				140,000	140,000	140,000
0	0	440,000	Add	ressional Services - Projects lition/Upgrade Admin building project	- Admin Bui	lding		440,000	440,000	440,000
0	821	3,500	8230 Priv Private Sewer Laters	ate Sewer Lateral Repair Inc al Repair Incentive Program - maxi days of Notice of Defect.		er private la	ateral repair	3,500	3,500	3,500
0	0	2,500	8240-10 Priv	ate Sewer Lateral Loans - Lo made to property owners to enabl			pair a	2,500	2,500	2,500
476,595	390,965	1,335,500		TOTAL MATERIAL	S AND SEI	RVICES		2,979,800	2,979,800	2,979,800

77 - WASTEWATER CAPITAL FUND

J	•		77 - WASTEWATER CAPITAL I OND			
2019 ACTUAL	2020 ACTUAL		Department : N/A Section : N/A Program : N/A	2022 PROPOSED BUDGET	2022 APPROVED BUDGET	2022 ADOPTE BUDGE
			CAPITAL OUTLAY			
1,376,367	793,024	024 1,275,000		800,000	800,000	800,000
			<u>Description</u> <u>Units</u> <u>Amt/Unit</u> <u>Total</u>			
			Cozine Pump Station Emergency Generator 1 325,000 325,000 Administration Building Reroof 1 100,000 100,000			
			Administration Building Reroof 1 100,000 100,000 Influent Screen Replacements 1 225,000 225,000			
			Programmable Logic Controller (PLC) Upgrades 1 150,000 150,000			
1,140,971	2,079,914	914 1,750,000	9120-25 Sewer Construction - I&I Reduction Projects Sewer rehabilitation and reconstruction at various locations around the City to address inflow and infiltration (I&I).	2,300,000	2,300,000	2,487,00
0	0	0 1,045,000	9120-40 Sewer Construction - Grit System Expansion	2,100,000	2,100,000	2,100,00
0	0	0 2,170,000	9120-41 Sewer Construction - New 1MG Tank & Mixer	4,500,000	4,500,000	4,500,00
536,743	29,554	554 0	9120-44 Sewer Construction - Filtration System Expansion Expansion of the tertiary treatment filtration system.	0	0	
0	0	0 1,000,000	9120-49 Sewer Construction - 3 Mile Ln Bridge Force Main FY21 amount reflects deposit made to ODOT for the project costs per Agreement No. 34513	0	0	192,00
0	0	0 1,320,000	9120-59 Sewer Construction - Admin Building Addition/Upgrade	1,320,000	1,320,000	1,320,00
0	0	0 15,000	9150-10 Developer Reimbursement - Sanitary Sewer Reimbursement to commercial and subdivision developers for sewer pipe constructed with extra capacity over what the developer requires which benefits the future growth requirements of the city.	15,000	15,000	15,00
3,054,081	2,902,492	492 8,575,000	TOTAL CAPITAL OUTLAY	11,035,000	11,035,000	11,414,00
			TRANSFERS OUT			
228,203	249,194	194 168,476	9700-01 Transfers Out - General Fund	204,847	204,847	204,84
			Description Units Amt/Unit Total			
			Wastewater Capital Fund support of Engineering 1 15,935 15,935			
			operations. Engineering, Admin, & Finance personnel services support. 1 188,912 188,912			
0	174.600	600 619,800	• •	0	0	
0	0			0	0	
228,203	423,794	794 943,276		204,847	204,847	204,84
•	•	-		•	·	•
0	0	0 1,500,000		1,500,000	1,500,000	1,500,00
0	0	0 1.500.000	TOTAL CONTINGENCIES	1.500.000	1.500.000	1,500,000
228,203	423,794	0 155,000 794 943,276 0 1,500,000	9701-01 Transfers Out - Interfund Debt - General Fund 9701-25 Transfers Out - Interfund Debt - Airport Maintenance TOTAL TRANSFERS OUT CONTINGENCIES	204,847	0 204,847	1,50

City of McMinnville Budget Document Report

2019 ACTUAL	2020 ACTUAL	2021 AMENDED BUDGET	Department : N/A Section : N/A Program : N/A	2022 PROPOSED BUDGET	2022 APPROVED BUDGET	2022 ADOPTED BUDGET
			ENDING FUND BALANCE			
3,138,300	2,855,600	2,552,100	9977-99 Designated End FB - WW Cap Fd - PERS Refinancing Reserve	2,226,800	2,226,800	2,226,800
25,384,442	29,351,857	24,140,711	9999 Unappropriated Ending Fd Balance Undesignated carryover for July 1 from proposed budget year to subsequent year, includes the excess (deficit) of revenues over (under) expenditures from proposed budget year operations.	23,996,884	23,996,884	23,996,884
28,522,742	32,207,457	26,692,811	TOTAL ENDING FUND BALANCE	26,223,684	26,223,684	26,223,684
32,281,621	35,924,707	39,046,587	TOTAL REQUIREMENTS	41,943,331	41,943,331	42,322,331

2019 ACTUAL	2020 ACTUAL	2021 AMENDED BUDGET	Department : N/A Section : N/A Program : N/A	2022 PROPOSED BUDGET	2022 APPROVED BUDGET	2022 ADOPTED BUDGET
32,281,621	35,924,707	39,046,587	TOTAL RESOURCES	41,943,331	41,943,331	42,322,331
32,281,621	35,924,707	39,046,587	TOTAL REQUIREMENTS	41,943,331	41,943,331	42,322,331



Ambulance has been moved into the General Fund - Fire Department. 2019-20 Actuals, 2020-21 Amended Budget and 2021-22 Proposed Budget are in the General Fund – Fire Department (01-15-079).

Actual amounts for Fiscal Year 2019 continue to be in the Ambulance Fund.

79 - AMBULANCE FUND

J	•			19 - AMBOLANCE I OND			
2019 ACTUAL	2020 ACTUAL	2021 AMENDED BUDGET		Department : N/A Section : N/A Program : N/A	2022 PROPOSED BUDGET	2022 APPROVED BUDGET	2022 ADOPTED BUDGET
				RESOURCES			
				BEGINNING FUND BALANCE			
1,465,788	1,572,898	0		Designated Begin FB-Ambulance Fd - EMS A/R esignated Beginning Fund Balance for Ambulance Accounts Receivable balance	0	0	0
-302,263	-1,398,415	0	4090 Estimated Ju	Beginning Fund Balance uly 1 undesignated carryover from prior year	0	0	0
1,163,525	174,483	0		TOTAL BEGINNING FUND BALANCE	0	0	0
				INTERGOVERNMENTAL			
76,936	0	0	4840-05	OR Conflagration Reimbursement - Personnel	0	0	0
10,000	0	0	5035-05	Amity Fire District - Paramedic Ambulance	0	0	0
86,936	0	0		TOTAL INTERGOVERNMENTAL	0	0	0
				CHARGES FOR SERVICES		_	
3,293,431	0	0	5700	Transport Fees	0	0	0
136,080	0	0	5710	FireMed Fees	0	0	0
3,429,511	0	0		TOTAL CHARGES FOR SERVICES	0	0	0
				MISCELLANEOUS			
279	0	0	6310	Interest	0	0	0
2,672	0	0	6600	Other Income	0	0	0
4,891	0	0	6600-05	Other Income - Workers' Comp Reimbursement	0	0	0
26,581	0	0	6610	Collections - EMS	0	0	0
34,422	0	0		TOTAL MISCELLANEOUS	0	0	0
				TRANSFERS IN			
800,000	0	0	6900-01	Transfers In - General Fund	0	0	0
58,285	0	0	6900-85	Transfers In - Insurance Services	0	0	0
858,285	0	0		TOTAL TRANSFERS IN	0	0	0
5,572,680	174,483	0		TOTAL RESOURCES	0	0	0

79 - AMBULANCE FUND

•	-		79 - AMBOLANCE I OND			
2019 ACTUAL	2020 ACTUAL	2021 AMENDED BUDGET	Department : N/A Section : N/A Program : N/A	2022 PROPOSED BUDGET	2022 APPROVED BUDGET	2022 ADOPTEI BUDGE
			REQUIREMENTS			
			PERSONNEL SERVICES			
5,101	0	0 7000	Salaries & Wages	0	0	0
1,917,627	0	0 7000-05	Salaries & Wages - Regular Full Time	0	0	0
61,767	0	0 7000-10	Salaries & Wages - Regular Part Time	0	0	0
3,196	0	0 7000-15	Salaries & Wages - Temporary	0	0	0
334,606	0	0 7000-20	Salaries & Wages - Overtime	0	0	0
375	0	0 7000-37	Salaries & Wages - Medical Opt Out Incentive	0	0	0
5,318	0	0 7300	Fringe Benefits	0	0	0
139,203	0	0 7300-05	Fringe Benefits - FICA - Social Security	0	0	0
32,768	0	0 7300-06	Fringe Benefits - FICA - Medicare	0	0	0
615,263	0	0 7300-15	Fringe Benefits - PERS - OPSRP - IAP	0	0	C
359,375	0	0 7300-20	Fringe Benefits - Medical Insurance	0	0	(
86,531	0	0 7300-22	Fringe Benefits - VEBA Plan	0	0	C
2,625	0	0 7300-25	Fringe Benefits - Life Insurance	0	0	C
9,518	0	0 7300-30	Fringe Benefits - Long Term Disability	0	0	C
55,312	0	0 7300-35	Fringe Benefits - Workers' Compensation Insurance	0	0	(
862	0	0 7300-37	Fringe Benefits - Workers' Benefit Fund	0	0	C
0	0	0 7300-40	Fringe Benefits - Unemployment	0	0	0
3,629,446	0	0	TOTAL PERSONNEL SERVICES	0	0	0
			MATERIALS AND SERVICES			
6,368	0	0 7500	Credit Card Fees	0	0	0
3,069	0	0 7540	Employee Events	0	0	C
27,106	0	0 7550	Travel & Education	0	0	C
30,886	0	0 7590	Fuel - Vehicle & Equipment	0	0	(
5,269	0	0 7600	Electric & Natural Gas	0	0	(
25,000	0	0 7610-05	Insurance - Liability	0	0	(
•			•			

City of McMinnville Budget Document Report

79 - AMBULANCE FUND

2019 ACTUAL	2020 ACTUAL	2021 AMENDED BUDGET	Department : N/A Section : N/A Program : N/A	2022 PROPOSED BUDGET	2022 APPROVED BUDGET	2022 ADOPTEI BUDGE
23,503	0	0 7620	Telecommunications	0	0	0
17,408	0	0 7630-05	Uniforms - Employee	0	0	0
2,851	0	0 7650	Janitorial	0	0	0
27,804	0	0 7660	Materials & Supplies	0	0	0
5,666	0	0 7660-15	Materials & Supplies - Postage	0	0	0
107,312	0	0 7660-45	Materials & Supplies - Medical Equipment & Supplies	0	0	0
1,174	0	0 7660-55	Materials & Supplies - Oxygen	0	0	0
3,995	0	0 7720-06	Repairs & Maintenance - Equipment	0	0	0
18,662	0	0 7720-08	Repairs & Maintenance - Building Repairs	0	0	0
55,325	0	0 7720-14	Repairs & Maintenance - Vehicles	0	0	0
669	0	0 7720-16	Repairs & Maintenance - Radio & Pagers	0	0	0
19,301	0	0 7735	Rental Property	0	0	0
112,130	0	0 7750	Professional Services	0	0	0
22,481	0	0 7790	Maintenance & Rental Contracts	0	0	0
16,000	0	0 7800	M & S Equipment	0	0	0
10,355	0	0 7800-09	M & S Equipment - Radios	0	0	0
22,665	0	0 7840	M & S Computer Charges	0	0	0
40,275	0	0 7840-95	M & S Computer Charges - Ambulance	0	0	0
5,577	0	0 8070	FireMed Promotion	0	0	0
6,758	0	0 8270-05	Revenue Adjustments - Bad-Debt Writeoffs	0	0	0
109,183	0	0 8270-20	Revenue Adjustments - Firemed Writeoffs	0	0	0
382,989	0	0 8270-25	Revenue Adjustments - Turned To Collections	0	0	0
39,499	0	0 8270-30	Revenue Adjustments - Public Agency Writeoffs	0	0	0
1,163,580	0	0	TOTAL MATERIALS AND SERVICES	0	0	0
			CAPITAL OUTLAY			
38,273	0	0 8710	Equipment	0	0	0
4,204	0	0 8800	Building Improvements	0	0	0
196,679	0	0 8850	Vehicles	0	0	(
239,156	0	0	TOTAL CAPITAL OUTLAY	0	0	0

79 - AMBULANCE FUND

2019 ACTUAL	2020 ACTUAL	2021 AMENDED BUDGET	Department : N/A Section : N/A	2022 PROPOSED BUDGET	2022 APPROVED BUDGET	2022 ADOPTEI BUDGE
			Program : N/A TRANSFERS OUT			
228,605	174,483	0 970 Clos		0	0	O
89,000	0	0 970	00-15 Transfers Out - Emergency Communications	0	0	C
48,410	0	0 970	00-80 Transfers Out - Information Systems	0	0	C
366,015	174,483	0	TOTAL TRANSFERS OUT	0	0	(
			ENDING FUND BALANCE			
1,572,898	0	0 997	79-05 Designated End FB - Ambulance - EMS A/R	0	0	C
1,398,415	0	0 999	99 Unappropriated Ending Fd Balance	0	0	C
174,483	0	0	TOTAL ENDING FUND BALANCE	0	0	C
5,572,680	174,483	0	TOTAL REQUIREMENTS	0	0	C

79 - AMBULANCE FUND

2019 ACTUAL	2020 ACTUAL	2021 AMENDED BUDGET	Department : N/A Section : N/A Program : N/A	2022 PROPOSED BUDGET	2022 APPROVED BUDGET	2022 ADOPTED BUDGET
5,572,680	174,483	0	TOTAL RESOURCES	0	0	0
5,572,680	174,483	0	TOTAL REQUIREMENTS	0	0	0

INFORMATION SYSTEMS & SERVICES FUND

• Budgeted Computer Equipment – By Department

Budget Highlights

- The 2021-22 proposed budget does not include any changes in personnel. With ongoing events and continuing budget uncertainties, efforts will continue to focus on enabling a mobile workforce, efficiently matching resources with services and servicing infrastructure equipment maintenance needs.
- Information Systems will continue to pursue the philosophy of engaging professional services for high-skill, low frequency projects to keep up with rapid technological changes.
- Information Systems will also continue to strengthen our data and network security position, using computer security awareness training, phishing tests and training tools that equip employees with knowledge of common threats and best computer security practices.

New Programs, Projects, or Equipment:

- Assist several departments with software migrations, installations and upgrades including Public Works/Engineering, Human Resources/Finance integration and increased online payment and other electronic convenience opportunities for citizens.
- Replacing storage/network core fabric switches as scheduled to ensure on-site system stability and provide room for expansion in the future. Continue to evaluate network bandwidth and capacity and keep moving from a 1 GB network to a 10 GB network backbone to support data needs and network growth.
- Continued extension into cloud based and hosted processing in both departmental applications and services as well as infrastructure and authentication. Following industry trends as web based software continues to grow along with service security and reliability.
- Continue initiative for redundancy and continuity of operations for our computer systems. Ensure proper backup standards are followed and implement strategies to combat phishing ransomware type attacks, while working with departments on

- contingency planning and practicing restoration and recovery efforts in different scenarios.
- Move towards policy based guidance in all areas of service develop effective, workable policies around IT processes to promote standards of work and procedures to run City business more smoothly.
- Continue long-range strategic planning. Ensure that Information Systems (IS) Department is positioned to support the missions of operating departments.
- The IS Department is an internal service fund which is reimbursed by the operating departments for all services, equipment, software, and hardware costs that are either specific to the department or shared citywide. The IS Department is reimbursed by operating departments for actual IS costs.

Core Services

- Provide business partnerships with City departments as they define processes to fulfill their individual missions.
- Provide network support, security, maintenance and capacity necessary for the City to conduct its business tasks.
- Provide software acquisition, support, and maintenance necessary for the City to conduct its business.
- Provide hardware resources and support both servers and desktop – for the City to conduct its business tasks.
- Regularly conduct research and consult with departments in those areas where technology can provide better service to citizens.

Future Challenges and Opportunities

- Partner with City Departments to provide internal and external services support – look toward improved budget forecasting and reporting tools, dashboards for City metrics and information sharing, training opportunities, and others as needs are assessed and explored.
- Continue to mobilize our workforce and support City employees in every scenario – working from home, on-site, or a variety of hybrid situations.
- Continue deployment of Office 365 technology to deploy intranet sites, extend team communication and collaboration tools, and support remote and mobile office technologies.
- Embrace and extend remote work tools wherever possible throughout the City – training, collaboration, mobile work and service delivery.
- Continue to train and equip the IS staff in the use of technology, tools and equipment to enable the maximum use of IS human resources and continue to challenge the IS staff.
- Enhance and expand the City website to incorporate recent branding changes and work to provide a coordinated message throughout all City communication channels.
- Continue to support Public Safety partners as our Fire department integrates and extends mobile and data service partnerships to other local agencies.

Mac-Town 2032 Strategic Plan Information Systems Department Focus

In early 2019 the City Council adopted Mac-Town 2032, a strategic plan which will guide the city for the next decade or so. The Information Systems Department will support this strategic plan by ensuring decisions we make are made with the strategic plan in mind. For fiscal year 2021-22 the Information Systems Department will support plan in the following manner:

City Government Capacity

• Gain efficiencies from technology and equipment investments

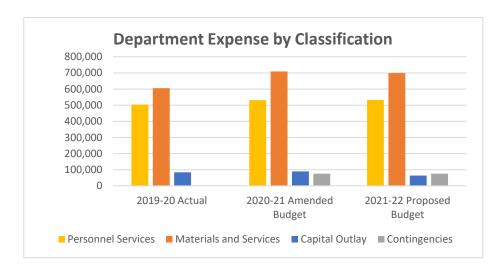
After successfully combining the City's existing phone systems into one Voice-over-IP (VoIP) system in partnership with Yamhill County, IS will continue to improve phone services to deliver productivity options and increased mobile functionality.

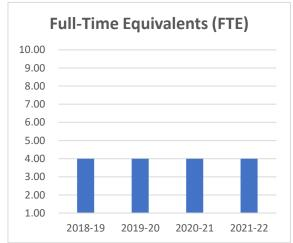
Information Services has also partnered with several departments to procure, install and upgrade software in the Municipal Court, Human Resources, Finance, and Police and will continue these initiatives to evaluate new technologies and how they can improve existing services and provide new services to our citizens.

Fund Cost Summary

	2019-20 Actual	2020-21 Amended Budget	2021-22 Proposed Budget	Budget Variance
Revenue				
Beginning Fund Balance	204,460	176,038	402,010	225,972
Charges for Services	664,424	798,570	762,310	-36,260
Intergovernmental	56,183	0	0	0
Miscellaneous	3,969	5,100	2,000	-3,100
Transfers In	474,912	531,032	532,039	1,007
Revenue Total	1,403,948	1,510,740	1,698,359	187,619
Expenses				
Personnel Services	503,047	531,032	532,039	1,007
Materials and Services	605,475	709,470	698,910	-10,560
Capital Outlay	83,654	89,100	63,400	-25,700
Contingencies	0	75,000	75,000	0
Expenses Total	1,192,176	1,404,602	1,369,349	-35,253
Ending Fund Balance	211,772	106,138	329,010	222,872

	Adopted	Adopted	Adopted	Proposed
	2018-19	2019-20	2020-21	2021-22
Full-Time Equivalents (FTE)	4.00	4.00	4.00	4.00





Core Services – Information Systems

Communications

- Provide email services desktop, mobile, web to all employees, council/committee members
- Provide desktop phones, wiring, voicemail/integration service to all employees
- Provide desktop phones, wiring, voicemail/integration service to all employees
- Maintain City Website for external communications, assist departments with editing webpages, provide citizen feedback and other form based input options

Infrastructure / Security

- Provide network backbone services for all employees and city services switching, wiring, fiber, wireless, internet connection
- Maintain operational data backups and disaster recovery readiness for city data and services.
- Maintain city infrastructure and data security for all city services including spam blocking, malware filtering antivirus, firewall, intrusion detection, surveillance camera systems and building security systems
- Maintain and develop policies, procedures and standards to ensure a secure and efficient operational technological environment throughout the City.

Equipment / Tools

- Coordinate and manage all City computer deployments, including desktops, laptops, mobile integration, software integration
- Maintain Printing / Scanning / copier services for all city services and departments
- Provide mobile 'in-vehicle' computers 'MDT's for Public Safety 24/7 services for PD and FD

Support

- Maintain current computer desktop / laptop operating systems and applications, ensure updates are current, ensure compliance with external agencies as required.
- Assist the City in planning for future technologies, planning technology upgrades pursuing efficiencies and most cost effective work solutions.
- Provide excellent customer service, daily support and training for all employee technology needs, build solutions to help employees do their jobs better.
- Maintain and support major systems for each City department New World, ESO, RMS, Accela, Caselle, Hansen, etc.
- Manage vendor relationships, partner agency relationships, work with internal departments to drive effective technology solutions across the City

1993	City's first Information Systems Manager hired.		services; City director position eliminated.	2007	Partnered with Yamhill County assuming project
1995	Fiber Optic Cable Project implemented resulting in fiber loop connecting City facilities.	2004	Physical location of IS Department moved from Fire Station to Community		management and problem resolution of the City public safety radio system.
1995	First system administrative specialist hired to help with expanding City IS needs.	2005	Center. Completed move of all City telephones back onto City-County telephone system.	2008	Supported the project of moving all communications for the City to the new Public Safety Building.
1996	City transitions to Microsoft Office Suite – Outlook, WORD, EXCEL, & PowerPoint. Email begins!	2006	Implemented mobile data terminals in fire and police vehicles. First agencies to use new 700 mhz public	2009	Began implementation of redundant server strategy for "hot" site backup of City applications.
1998	City hires wide-area network administrator and shares cost 50-50 with McMinnville School District #40.	2006	safety frequencies in the state. Completion of new	2010	Began utilizing virtual server technology and moved to Storage Area Network devices.
2001	McMinnville School District #40 eliminates cost sharing of wide-		computer equipment room with backup generator in Community Center.	2011	Development of an IS strategic plan.
	area network administrator position. Position assimilated into City budget.	2006	Partnered with Finance Department in selection of new Logos.net ERP	2011	Fully implemented electronic ticketing software for Police Department.
2002	IS Department completed migration of City network from a combined Novell and Windows		financial system from New World Systems, Inc.	2012	Completed continuity of operations project utilizing
1	NT system to Windows 2000, standardizing operating systems City-wide.	2006	Assisted in transition of YCOM from City-supported entity to Yamhill County-supported entity.		main computer room and auxiliary site in Public Safety building.
0000	Doute analysis forms and with Vanabill		oupportou office.		

Partnership formed with Yamhill County for management of IS

- 2013 Implemented a fully electronic agenda system for the conducting of City Council meetings.
- Added another IS staff member to perform desktop support functions. Redeployed remaining staff so that additional application support is realized, primarily in the public safety areas.
- **2015** Hired a full-time IS Director.
- 2016 Implemented 'next-gen' network firewall technology for increased security and network performance.
- **2016** Completed overhaul of City's website.
- 2016 Replaced City's network storage array to handle increased data storage demand, especially video.
- **2018** 90% of all City computers upgraded to Windows 10.
- 2019 Partnered with Yamhill County to consolidate legacy phone systems into one combined modernized VoIP (Voice-over-IP) system.

- Woved the City to a mobile workforce where over 80% of city employees were able to work remotely using rapidly deployed mobile meeting tools, work-fromhome hardware setups and VPN connectivity from anywhere.
- **2020** Upgraded the City to Microsoft Office 365



The Storage Area Network devices on the City network have total storage capacity of over 80 terabytes.

Fund - Department		Computer Equipment	<u>\$s</u>	<u>Department</u> <u>Total</u>
Administration, City Man	ager 01-01-002	Office 365 licensing (4) _	840	840
Administration, City Cou	ncil 01-01-005	Office 365 licensing(7)	1,680	1,680
Administration, Legal	01-01-008	Office 365 licensing (3) _	720	720
Administration, Human F	Resources 01-01-012	Office 365 licensing(1)	240	240
Finance	01-03-013	Printer maintenance - Lexmark Office 365 licensing (5) Debt Tracker app New Scanner Surface Replacements(3)	300 1,200 6,500 1,000 7,200	
Engineering	01-05	Hansen RFP Plotter maintenance Office 365 licensing (7) Desktop replacements (2)	5,000 1,200 1,680 3,800	16,200
		Printer_	1,800	13,480

Planning Admininistration Office 365 licensing 01-07-001 240 240 **Planning Current** ESRI Software - 12.5 % 01-07-025 1,100 AutoCAD Maintenance 650 Office 365 licensing 480 2,230 **Planning Long Range** 01-07-028 ESRI Software - 12.5 % 1,100 AutoCAD Maintenance 650 Office 365 licensing 480 2,230 **Planning Code Enforcement** 01-07-031 Office 365 licensing 480 480 **Police** 01-11-040 Desktop Replacement - 3 4,500 Office 365 licensing(47) 11,280 Surface Replacement (3) 6,000 Spare Zebra mobile printer 1,000 MDT Repair 2,000 Printer replacement 1,200 25,980 **Municipal Court** 01-13-060 Office 365 licensing(5) 1,200 1,200 Fire 01-15-070 Lexipol policy software 5,000 Mobile replacements 12,500 Cradlepoints 2,600 Surface/laptop Replacement (5) 12,500

Office 365 licensing

3,600

16,100

Fire - Ambulance				
	01-15-079	Office 365 licensing	3000	
		Surface	2,000	
		R12 peripherals	3,000	
		_		8,000
Park & Rec Administr				
	01-017-001	Activanet mobile	12 000	
		Activenet mobile Office 365 licensing	240	
		Office 303 licerising	240	12,240
Park & Rec Aquatic C	enter			12,240
	01-17-087			
		Office 365 licensing	720	
		Surface		
		Activenet Peripherals	1,000	
				4,220
Park & Rec Communi				
	01-17-090	Office 265 licensing	720	
		Office 365 licensing Workstation - 2	720 3,600	
		Printer replacement		
		Time replacement	400	4,720
Park & Rec KOB				1,1 _0
	01-17-093			
		Office 365 licensing	240	
		_		240
Park & Rec Recreation				
	01-17-096	000	0.40	
		Office 365 licensing	240	240
Park & Rec, Senior C	ontor			240
raik & Nec, Selliol C	01-17-099			
	01 11 000	Office 365 licensing	720	
				720
Park Maintenance				
	01-19			
		Hansen RFP		
		Office 365 licensing	960	
				5,960

Library				
•	01-21			
		Office 365 licensing	4,800	
		Replacement computers	12,000	16,800
				10,800
Street				
	20	Hansen RFP	5,000	
		Office 365 licensing	720	F 720
				5,720
Building				
	70	Office 365 licensing	1,680	
		Replacement mobile computers	7,500	
		Large monitors with stands	1,650	
		Accela Peripherals	1,000	11,830
				11,000
Wastewater Services				
	75-01			
		Hansen RFP	5,000	
		Printer maintenance	600	
		Printer replacement Office 365 licensing	1,200 2,400	
		Workstations - 4	6,400	
			٥, ١٠٠	15,600
			Total	167,910

80 - INFORMATION SYSTEMS & SERVICES FUND

		JI OND	00 - INI OKWATION STSTEMS & SEKVICES		-	_
202 ADOPT	2022 APPROVED	2022 PROPOSED	Department : N/A Section : N/A	2021 AMENDED	2020 ACTUAL	2019 ACTUAL
BUDG	BUDGET	BUDGET	Program : N/A	BUDGET		
			RESOURCES			
			BEGINNING FUND BALANCE			
15,07	15,075	15,075	Designated Begin FB-Info Sys Fd - Financial System Reserve arryover from prior year reserved for future City financial system software ments		15,075	15,075
386,93	386,935	386,935	Beginning Fund Balance ed July 1 undesignated carryover from prior year	160,963	189,385	180,843
402,01	402,010	402,010	TOTAL BEGINNING FUND BALANCE	176,038	204,460	195,918
			INTERGOVERNMENTAL			
	0	0	Coronavirus Relief Fund (CRF)	50,000	56,183	0
	0	0	TOTAL INTERGOVERNMENTAL	50,000	56,183	0
			CHARGES FOR SERVICES			
646,6	646,634	646,634	Charges for Equipment & Services - General Fund g departments are charged for equipment & services provided by the IS Fund. ents are also charged a pro-rated portion of City-shared network costs.		522,686	458,368
22,7	22,741	22,741		24,102	16,533	14,284
23,1	23,145	23,145	Charges for Equipment & Services - Building Fund	15,806	12,493	28,520
69,7	69,790	69,790	Charges for Equipment & Services - Wastewater Services Fund	71,183	46,530	41,896
	0	0	Charges for Equipment & Services - Ambulance Fund	0	66,182	62,940
762,31	762,310	762,310	TOTAL CHARGES FOR SERVICES	798,570	664,424	606,008
			MISCELLANEOUS			
2,00	2,000	2,000	Interest	5,100	3,924	4,205
	0	0	Other Income	0	45	222
2,00	2,000	2,000	TOTAL MISCELLANEOUS	5,100	3,969	4,427
			TRANSFERS IN			
456,8	456,881	456,881	1 Transfers In - General Fund	456,187	408,455	350,177
			<u>cription</u> <u>Units Amt/Unit Total</u> rmation Systems personnel services support. 1 456.881 456.881			

Information Systems personnel services support. 1 456,881 456,881

2019 ACTUAL	2020 ACTUAL	2021 AMENDED BUDGET		Department : N/A Section : N/A Program : N/ A				2022 PROPOSED BUDGET	2022 APPROVED BUDGET	2022 ADOPTEI BUDGE
9,276	9,498	10,621	6900-20	Transfers In - Street				10,641	10,641	10,641
			<u>Descrip</u>	<u>tion</u>	<u>Units</u>	Amt/Unit	<u>Total</u>			
			Informa	tion Systems personnel services support.	1	10,641	10,641			
9,276	9,498	10,621	6900-70	Transfers In - Building				10,641	10,641	10,641
			<u>Descrip</u>	<u>tion</u>	<u>Units</u>	Amt/Unit	<u>Total</u>			
			Informa	tion Systems personnel services support.	1	10,641	10,641			
46,669	47,461	53,603	6900-75	Transfers In - Wastewater Services				53,876	53,876	53,876
			Descrip	<u>tion</u>	<u>Units</u>	Amt/Unit	<u>Total</u>			
			Informa	tion Systems personnel services support.	1	53,876	53,876			
48,410	0	0	6900-79	Transfers In - Ambulance				0	0	0
463,808	474,912	531,032		TOTAL TRANSFERS IN				532,039	532,039	532,039
,270,161	1,403,948	1,560,740		TOTAL RESOURCES				1,698,359	1,698,359	1,698,359

•	•			00 - INI ONMATION STSTEMS & SERVICE	JI UND		
2019 ACTUAL	2020 ACTUAL	2021 AMENDED BUDGET		Department : N/A Section : N/A Program : N/A	2022 PROPOSED BUDGET	2022 APPROVED BUDGET	2022 ADOPTEI BUDGE
				REQUIREMENTS			
				PERSONNEL SERVICES			
484	269	0	7000		0	0	0
_				Salaries & Wages	_	_	_
302,105	321,223	339,809	Information	Salaries & Wages - Regular Full Time Systems Director - 1.00 FTE Systems Analyst III - 1.00 FTE Systems Analyst II - 2.00 FTE	333,155	333,155	333,155
2,716	3,343	4,000		Salaries & Wages - Overtime d maintenance scheduled after working hours and occasional extra work required activity periods.	5,000	5,000	5,000
2,400	2,400	2,400	7000-37	Salaries & Wages - Medical Opt Out Incentive	2,400	2,400	2,400
614	115	0	7300	Fringe Benefits	0	0	0
18,492	19,714	21,465	7300-05	Fringe Benefits - FICA - Social Security	20,605	20,605	20,605
4,325	4,611	5,021	7300-06	Fringe Benefits - FICA - Medicare	4,939	4,939	4,939
68,432	87,366	93,281	7300-15	Fringe Benefits - PERS - OPSRP - IAP	98,933	98,933	98,933
0	0	0	7300-16	Fringe Benefits - PERS Employer Incentive Program	0	0	0
49,724	53,453	54,364	7300-20	Fringe Benefits - Medical Insurance	56,356	56,356	56,356
8,000	8,000	8,000	7300-22	Fringe Benefits - VEBA Plan	8,000	8,000	8,000
432	432	432	7300-25	Fringe Benefits - Life Insurance	432	432	432
1,664	1,768	1,858	7300-30	Fringe Benefits - Long Term Disability	1,822	1,822	1,822
209	267	310	7300-35	Fringe Benefits - Workers' Compensation Insurance	305	305	305
97	87	92	7300-37	Fringe Benefits - Workers' Benefit Fund	92	92	92
459,694	503,047	531,032		TOTAL PERSONNEL SERVICES	532,039	532,039	532,039
				MATERIALS AND SERVICES			
907	419	800	7540 Costs share	Employee Events and city-wide for employee training, materials, and events.	600	600	600
3,162	3,439	12,000	Technical tra	Travel & Education aining, network training, desktop training, and application development training, avel and meal expenses to seminars and conferences.	3,000	3,000	3,000
304	0	500	7590 Fuel and rep	Fuel - Vehicle & Equipment pair expense for IS Department vehicle	200	200	200
3,400	3,400	3,600	7610-05	Insurance - Liability	4,000	4,000	4,000
500	500	600	7610-10	Insurance - Property	600	600	600

2019 ACTUAL	2020 ACTUAL	2021 AMENDED BUDGET		Department : N/A Section : N/A				2022 PROPOSED BUDGET	2022 APPROVED BUDGET	2022 ADOPTED BUDGET
0.250	10.720	10,000	7620	Program : N/A				10,000	10,000	10,000
9,259	10,738	10,000		Telecommunications Services Department telephones, cell phon	es and mode	m lines		10,000	10,000	10,000
4,643	9,251	4,500		Materials & Supplies				5,500	5,500	5,500
.,0.10	3,23 .	,,	General office	ce supplies, postage, shipping, professional pplies, and training materials; including purus training materials.	I subscriptions rchased trainin	and dues, ex ng videos and	pendable	5,555	-,	2,222
			<u>Descrip</u>	<u>tion</u>	<u>Units</u>	Amt/Unit	<u>Total</u>			
			Toner, _I	orinter paper, supplies	1	500	500			
			Shippin	g costs, returns	1	500	500			
			Keyboa	rds, mice, cables, misc supplies	1	3,500	3,500			
			Headse	ts, webcams	1	1,000	1,000			
0	5	1,000	7720	Repairs & Maintenance				500	500	500
			Descrip	<u>tion</u>	<u>Units</u>	Amt/Unit	<u>Total</u>			
			Building	related maintenance activities	1	500	500			
1,987	0	2,500	7720-06 Equipment r	Repairs & Maintenance - Equipm epairs and software upgrades not covered		ce contracts.		2,000	2,000	2,000
			Descrip	<u>tion</u>	<u>Units</u>	Amt/Unit	<u>Total</u>			
			Printer	maintenance kits for in-house repairs	1	500	500			
			Printer	and non-warranty equipment repairs	1	1,500	1,500			
0	45	0	7720-14	Repairs & Maintenance - Vehicles	s			0	0	0
25,482	16,944	63,100	7750	Professional Services				38,200	38,200	38,200
			Descrip	<u>tion</u>	<u>Units</u>	Amt/Unit	<u>Total</u>			
			Audit Fo	ee Allocation	1	1,900	1,900			
			Section	125 Admin Fee	1	100	100			
			City-wic	le Professional Services	1	200	200			
			Website	eservices	1	5,000	5,000			
			Civic B	uilding A/V maintenance	1	1,000	1,000			
			Applica	tion, network, design & support services	1	30,000	30,000			
638	0	0	7770-03	Professional Services - Projects	- ERP			0	0	0
38,807	38,904	43,000	7792	Hardware Maintenance & Rental	Contracts			45,000	45,000	45,000
9,045	6,739	10,000	7792-20	Hardware Maintenance & Rental	Contracts -	Police		10,000	10,000	10,000
			Descrip	<u>tion</u>	<u>Units</u>	Amt/Unit	<u>Total</u>			
			Data 91	1 hardware maintenance	1	10,000	10,000			
0	0	0	7792-30	Hardware Maintenance & Rental	Contracts -	Fire		0	0	0
0	0	0	7792-95	Hardware Maintenance & Rental	Contracts -	Ambulance	•	0	0	0
138,002	152,313	202,830	7794	Software Maintenance & Rental (Contracts			225,000	225,000	225,000

2019 ACTUAL	2020 ACTUAL	2021 AMENDED BUDGET		Department : N/A Section : N/A Program : N/ A				2022 PROPOSED BUDGET	2022 APPROVED BUDGET	2022 ADOPTED BUDGET
0	0	480	7794-02	Software Maintenance & Rental Con Office	tracts - (City Manage	r's	840	840	840
			Descript		<u>Units</u>	Amt/Unit	<u>Total</u>			
				55 licensing	4	240	840			
0	0	1,680	7794-03	Software Maintenance & Rental Con	tracts - (City Council		1,680	1,680	1,680
			Descript	ion	<u>Units</u>	Amt/Unit	<u>Total</u>			
			-	65 licensing	7	240	1,680			
0	0	1,200	7794-05	Software Maintenance & Rental Con	tracts - A	Accounting		7,700	7,700	7,700
			Descript	<u>ion</u>	<u>Units</u>	Amt/Unit	<u>Total</u>			
			Office 3	65 Licensing	5	240	1,200			
			Debt tra	cker software app	1	6,500	6,500			
0	4,290	240	7794-08	Software Maintenance & Rental Con	tracts - L	_egal		720	720	720
			<u>Descript</u>	<u>ion</u>	<u>Units</u>	Amt/Unit	<u>Total</u>			
			Office 3	65 licensing	3	240	720			
9,135	8,663	10,930	7794-10	Software Maintenance & Rental Con	tracts - E	Engineering		11,280	11,280	11,280
			<u>Descript</u>	<u>ion</u>	<u>Units</u>	Amt/Unit	<u>Total</u>			
			Hansen Maint, V	sewer database 25%-shared with Street,Park /WS	1	3,500	3,500			
			Bldg,Pla	cview 17%-shared with n,Eng,Street,WWS	1	2,200	2,200			
				D maintenance-66% shared with Planning	1	2,600	2,600			
				Creative Cloud maintenance 65 licensing	1 7	1,300 240	1,300 1,680			
0	0	240		G	•	-	•	720	720	720
0	0	240	7794-12	Software Maintenance & Rental Con				720	720	720
			Descript		<u>Units</u> 3	Amt/Unit 240	<u>Total</u> 720			
4.026	2.460	0	7794-15	65 licensing	-	-	720	0	0	0
4,936	3,460	_		Software Maintenance & Rental Con		•		0		0
0	0	240	7794-16	Software Maintenance & Rental Con Administration	itracts - F	Planning		240	240	240
			Descript	<u>ion</u>	<u>Units</u>	Amt/Unit	<u>Total</u>			
			Office 3	65 licensing	1	240	240			
0	0	2,130	7794-17	Software Maintenance & Rental Con	tracts - F	Planning Cui	rrent	2,230	2,230	2,230
			Descript	<u>ion</u>	<u>Units</u>	Amt/Unit	<u>Total</u>			
				ftware share - 12.5%	1	1,100	1,100			
				D maintenance share	1	650	650			
			Office 3	65 licensing	2	240	480			

2019 ACTUAL	2020 ACTUAL	2021 AMENDED BUDGET		Department : N/A Section : N/A Program : N/A				2022 PROPOSED BUDGET	2022 APPROVED BUDGET	2022 ADOPTEI BUDGE
0	0	2,130	7794-18	Software Maintenance & Rental Cont Range	racts - F	Planning Lo	ng	2,230	2,230	2,230
			Descript	<u>tion</u>	<u>Units</u>	Amt/Unit	Total			
			ESRI so	oftware share - 12.5%	1	1,100	1,100			
			AutoCA	D maintenance	1	650	650			
			Office 3	65 licensing	2	240	480			
0	0	480	7794-19	Software Maintenance & Rental Cont Compliance	racts - F	Planning Co	de	480	480	480
			Descript	<u>tion</u>	<u>Units</u>	Amt/Unit	<u>Total</u>			
			Office 3	65 licensing	2	240	480			
40,703	42,357	55,300	7794-20	Software Maintenance & Rental Cont	racts - F	Police		64,580	64,580	64,580
		Descript	<u>tion</u>	<u>Units</u>	Amt/Unit	<u>Total</u>				
			Central	Square message switch support	1	3,300	3,300			
			Central	Square e-ticketing import	1	1,400	1,400			
			Central	Square remote support	1	400	400			
			Central	Square mobile support	1	8,100	8,100			
			Central	Square RMS maintenance	1	9,800	9,800			
			WebLEI	OS maintenance	1	1,200	1,200			
			E-ticketi	ng maintenance-67% shared with Muni Court	1	8,600	8,600			
				ng annual hosting fee	1	800	800			
				on maintenance - 50% shared with Fire, Amb	1	2,700	2,700			
				65 licensing	47	240	11,280			
			Evidend	eOnQ maintenance (with DigitalEvidence)	1	17,000	17,000			
6,817	8,233	10,500	7794-25	Software Maintenance & Rental Cont	racts - N	Municipal C	ourt	11,500	11,500	11,500
			<u>Descrip</u>	<u>tion</u>	<u>Units</u>	Amt/Unit	<u>Total</u>			
			E-ticketi	ng maintenance-33% shared with Police	1	4,300	4,300			
			Caselle	maintenance	1	5,500	5,500			
			E-ticketi	ng import	1	500	500			
			Office 3	65 licensing	5	240	1,200			

80 - INFORMATION SYSTEMS & SERVICES FUND

_	-			OU - INTO CIVINATION STO		O G OLI	VIOL	שווט ו כ		
2019 ACTUAL	2020 ACTUAL	2021 AMENDED BUDGET		Department : N/A Section : N/A Program : N/A				2022 PROPOSED BUDGET	2022 APPROVED BUDGET	2022 ADOPTED BUDGET
15,355	14,108	23,300	7794-30	Software Maintenance & Rental Con	tracts -	Fire		25,500	25,500	25,500
,	,	•	Descript		<u>Units</u>	Amt/Unit	<u>Total</u>	·	·	·
				00% RMS maint, 50% split with Amb for	1	·				
			personn	el module	ı	8,500	8,500			
			Netmoti Police	on MDT maintenance-25% shared with Amb,	1	1,300	1,300			
				Square mobile/switch maintenance-65% with Amb	1	5,600	5,600			
			Target t	raining - 50% shared with Amb	1	4,000	4,000			
			Fire insp	pection software maintenance	1	2,500	2,500			
				65 licensing	15	240	3,600			
1,200	1,200	2,040	7794-35	Software Maintenance & Rental Con Administration	tracts - I	Parks & Rec		2,040	2,040	2,040
			<u>Descript</u>	<u>ion</u>	<u>Units</u>	Amt/Unit	<u>Total</u>			
			Activene	et annual maintenance	1	1,200	1,200			
				65 licensing	1	240	240			
			WhenTo	Work software	1	600	600			
1,200	1,200	1,920	7794-40	Software Maintenance & Rental Con	tracts -	Aquatic Cen	ter	1,920	1,920	1,920
			Descript	<u>ion</u>	<u>Units</u>	Amt/Unit	<u>Total</u>			
			Activene	et annual maintenance	1	1,200	1,200			
			Office 3	65 licensing	3	240	720			
1,200	1,200	1,920	7794-45	Software Maintenance & Rental Con	tracts -	Community	Center	1,920	1,920	1,920
			Descript	<u>ion</u>	<u>Units</u>	Amt/Unit	<u>Total</u>			
			Activene	et annual maintenance	1	1,200	1,200			
			Office 3	65 licensing	3	240	720			
1,200	1,200	1,440	7794-50	Software Maintenance & Rental Con	tracts -	Kids on the l	Block	1,440	1,440	1,440
			<u>Descript</u>	<u>ion</u>	<u>Units</u>	Amt/Unit	<u>Total</u>			
			Activene	et annual maintenance	1	1,200	1,200			
			Office 3	65 annual licensing	1	240	240			
1,200	1,200	1,440	7794-55	Software Maintenance & Rental Con	tracts - I	Recreational	Sports	1,440	1,440	1,440
			<u>Descript</u>	<u>ion</u>	<u>Units</u>	Amt/Unit	<u>Total</u>			
			Activene	et annual maintenance	1	1,200	1,200			
			Office 3	65 licensing	1	240	240			
1,200	1,200	1,920	7794-60	Software Maintenance & Rental Con	tracts -	Senior Cente	er	1,920	1,920	1,920
			<u>Descript</u>	<u>ion</u>	<u>Units</u>	Amt/Unit	<u>Total</u>			
			Activene	et annual maintenance	1	1,200	1,200			
			Office 3	65 licensing	3	240	720			
5,012	5,331	6,610	7794-65	Software Maintenance & Rental Con	tracts -	Park Mainter	nance	6,660	6,660	6,660
	•									

City of McMinnville Budget Document Report

				OU - INFURIMATION STS		3 & SEI	VICES	PLOIND		
2019 ACTUAL	2020 ACTUAL	2021 AMENDED		Department : N/A Section : N/A				2022 PROPOSED	2022 APPROVED	2022 ADOPTE
		BUDGET		Program : N/A				BUDGET	BUDGET	BUDGE
			Descript	<u>ion</u>	<u>Units</u>	Amt/Unit	Total			
			Hansen WWS	sewer database 25%-shared with Street, Eng,	1	3,500	3,500			
				cview 17%-shared with n,Eng,Street,WWS	1	2,200	2,200			
			Office 3	65 licensing	4	240	960			
0	0	4,000	7794-70	Software Maintenance & Rental Con-	racts - I	₋ibrary		4,800	4,800	4,800
			Descript	<u>ion</u>	<u>Units</u>	Amt/Unit	<u>Total</u>			
			Office 3	65 licensing	20	240	4,800			
8,511	8,831	9,870	7794-75	Software Maintenance & Rental Conf	racts - S	Streets		9,920	9,920	9,92
			Descript	<u>ion</u>	<u>Units</u>	Amt/Unit	<u>Total</u>			
			Hansen Maint, V	sewer database 25%-shared with Eng,Park	1	3,500	3,500			
				cview 17%-shared with n,Eng,ParkMaint,WWS	1	2,200	2,200			
			Street S	aver maintenance subscription	1	3,500	3,500			
			Office 3	65 licensing	3	240	720			
11,686	2,044	3,830	7794-80	Software Maintenance & Rental Conf	racts - E	Building		3,880	3,880	3,880
			Descript	<u>ion</u>	<u>Units</u>	Amt/Unit	Total			
				cview 17%-shared with Park an,Eng,Street,WWS	1	2,200	2,200			
			Office 3	55 licensing	7	240	1,680			
20,434	20,419	24,850	7794-85	Software Maintenance & Rental Cont	racts - \	Nastewater	Services	28,150	28,150	28,15
			Descript	<u>ion</u>	<u>Units</u>	Amt/Unit	<u>Total</u>			
			_	cview 17%-shared with n,Eng,Street,Park Maint	1	2,200	2,200			
			Hansen Maint, E	sewer database 25%-shared with Street,Park ng	1	3,500	3,500			
				P2 Maint Management Software	1	2,800	2,800			
				Il Control Software	1	5,500	5,500			
				ware software	1	5,500	5,500			
			Hach W	IMS software	1	2,700	2,700			
			Win 911	software	1	500	500			
			Office 3	65 licensing	10	240	2,400			
			0 ''' 0	mply software	1	3,050	3,050			

80 - INFORMATION SYSTEMS & SERVICES FUND

				00 - INI CINIMATION 31	O 1 L 111	0 				
2019 ACTUAL	2020 ACTUAL	2021 AMENDED		Department : N/A Section : N/A				2022 PROPOSED	2022 APPROVED	2022 ADOPTE
		BUDGET		Program : N/A				BUDGET	BUDGET	BUDGE
23,434	16,736	24,050	7794-95	Software Maintenance & Rental Cor	ntracts - A	Ambulance		26,570	26,570	26,570
			Descrip	<u>tion</u>	<u>Units</u>	Amt/Unit	<u>Total</u>			
				nart maintenance	1	12,500	12,500			
			Netmoti	on maintenance-shared with PD, FD	1	1,300	1,300			
			Central	Square maintenance-35%, shared with FD	1	3,000	3,000			
				rsonnel maintenance-50%, shared with FD	1	1,350	1,350			
				software maintenance-50%, shared with FD	1	4,100	4,100			
				65 licensing	18	240	4,320			
0	7,704	59,000	7800-15	M & S Equipment - Information Sys	tems			3,000	3,000	3,000
			<u>Descrip</u>		<u>Units</u>	Amt/Unit	<u>Total</u>			
			IS Work	station / tablet upgrades	1	3,000	3,000			
19,806	27,641	24,000	7800-18	M & S Equipment - Hardware				17,000	17,000	17,000
			Descrip	<u>tion</u>	<u>Units</u>	Amt/Unit	Total			
			UPS Re	eplacements	2	2,500	5,000			
			NAS Re	eplacement storage	1	3,000	3,000			
			Network	switch replacements	1	9,000	9,000			
0	0	0	7800-21	M & S Equipment - Software				0	0	0
0	0	0	7800-24	M & S Equipment - Inventory				0	0	0
				tory computer equipment for emergency replact rds, mice, surge strips, tools, etc.	cements.	Miscellaneous	supplies;			
0	0	0	7840	M & S Computer Charges				0	0	0
0	2,139	0	7840-02	M & S Computer Charges - City Mar	nager's O	ffice		0	0	0
2,110	3,870	2,100	7840-03	M & S Computer Charges - City Cou	uncil			0	0	0
4,183	4,817	5,600	7840-05	M & S Computer Charges - Account	ting			8,500	8,500	8,500
			Descrip	<u>tion</u>	<u>Units</u>	Amt/Unit	Total			
			Lexmar	k printer maintenance	1	300	300			
			Scanne	r	1	1,000	1,000			
			Mobile of	computers / docking stations	3	2,400	7,200			
0	3,597	0	7840-08	M & S Computer Charges - Legal				0	0	0
2,809	3,720	3,000	7840-10	M & S Computer Charges - Enginee	ering			6,800	6,800	6,800
			<u>Descrip</u>	<u>tion</u>	<u>Units</u>	Amt/Unit	<u>Total</u>			
			Printer		1	1,800	1,800			
				maintenance	1	1,200	1,200			
			Desktop	replacements	2	1,900	3,800			
2 404	31,262	0	7840-12	M & S Computer Charges - Human	Resource	es		0	0	0
3,491	,			-						

City of McMinnville Budget Document Report

2019 ACTUAL	2020 ACTUAL	2021 AMENDED BUDGET		Department : N/A Section : N/A Program : N/A				2022 PROPOSED BUDGET	2022 APPROVED BUDGET	2022 ADOPTED BUDGET
0	0	0	7840-16	M & S Computer Charg	es - Planning Adminis	stration		0	0	0
0	0	3,150	7840-17	M & S Computer Charg	es - Planning Current			0	0	0
0	0	2,250	7840-18	M & S Computer Charg	es - Planning Long Ra	ange		0	0	0
0	0	300	7840-19	M & S Computer Charg	es - Planning Code C	ompliance		0	0	0
46,330	36,181	20,800	7840-20	M & S Computer Charg	es - Police			15,700	15,700	15,700
			Descrip	<u>iion</u>	<u>Units</u>	Amt/Unit	<u>Total</u>			
			Printer r	eplacement	1	1,200	1,200			
			Printer r	naintenance	1	1,000	1,000			
			•	ebra mobile printer	1	1,000	1,000			
				replacements	3	1,500	4,500			
			MDT Re	computer replacements	3	2,000 2,000	6,000 2,000			
3,519	3,517	8.100	7840-25	M & S Computer Charg	es - Municipal Court	2,000	2,000	0	0	0
22,423	37,304		7840-30	M & S Computer Charg				20,100	20,100	20,100
22, 120	01,001	. =,000	Descript	-	<u>Units</u>	Amt/Unit	<u>Total</u>	_0,:00	_0,:00	_0,.00
			•	policy software	<u>01110</u>	5,000	5,000			
			•	computer replacements	5	2,500	12,500			
			Cradlep		2	1,300	2,600			
0	31	0	7840-35	M & S Computer Charg	es - Parks & Rec Adm	ninistration		12,000	12,000	12,000
			Descript	<u>iion</u>	<u>Units</u>	Amt/Unit	<u>Total</u>			
			Activene	et Mobile	1	12,000	12,000			
4,241	3,846	2,500	7840-40	M & S Computer Charg	es - Aquatic Center			3,500	3,500	3,500
			Descript	<u>ion</u>	<u>Units</u>	Amt/Unit	Total			
			Activene	et peripherals	1	1,000	1,000			
			Mobile of	computer replacement	1	2,500	2,500			
872	102	4,300	7840-45	M & S Computer Charg	es - Community Cent	er		4,000	4,000	4,000
			<u>Descrip</u>	<u>iion</u>	<u>Units</u>	Amt/Unit	<u>Total</u>			
			Replace	ment computers	2	1,800	3,600			
				eplacement	1	400	400			
235	0		7840-50	M & S Computer Charg				0	0	0
1,159	0	2,200	7840-55	M & S Computer Charg		rts		0	0	0
414	4,294	1,500	7840-60	M & S Computer Charg	es - Senior Center			0	0	0
579	1,308	2,250	7840-65	M & S Computer Charg	es - Park Maintenance	е		0	0	0

80 - INFORMATION SYSTEMS & SERVICES FUND

Department : N/A Section : N/A Program : N/A P-70 M & S Computer Charges - Libit Description Replacement computers	rary			2022 PROPOSED BUDGET	2022 APPROVED	2022 ADOPTEI
Description .	rary				BUDGET	BUDGE
				12,000	12,000	12,000
Renlacement computers	<u>Units</u>	Amt/Unit	<u>Total</u>			
topiadoment dompaters	6	2,000	12,000			
0-75 M & S Computer Charges - Stre	eet			0	0	0
0-80 M & S Computer Charges - Bui	lding			10,150	10,150	10,150
<u>Description</u>	<u>Units</u>	Amt/Unit	<u>Total</u>			
Replacement mobile computers	3	2,500	7,500			
3	3	550	1,650			
• •	· ·	1,000	1,000			
0-85 M & S Computer Charges - WW	<i>I</i> S			8,200	8,200	8,200
<u>Description</u>	<u>Units</u>	Amt/Unit	<u>Total</u>			
•	4	1,600	6,400			
	1					
•	•	•	1,200			
0-90 M & S Computer Charges - Sev	ver Maintenan	ce			_	0
)-95 M & S Computer Charges - Am	bulance			5,000	5,000	5,000
<u>Description</u>	<u>Units</u>	Amt/Unit	<u>Total</u>			
Mobile computer	1	2,000	2,000			
' '	1	3,000	3,000			
Data Communications				8,000	8,000	8,000
TOTAL MATERIA	LS AND SE	RVICES		698,910	698,910	698,910
CAPITAL OUTLAY						
0-05 Equipment - Computers - Hard	ware			40,000	40,000	40,000
Description	<u>Units</u>	Amt/Unit	<u>Total</u>			
Replace Juniper core switching	1	15,000	15,000			
/M backbone host replacement	1	15,000	15,000			
Capital account seed money	1	10,000	10,000			
0-10 Equipment - Computers - Softw	vare			0	0	0
Capital Outlay Computer Charg	ges			0	0	0
0-10 Capital Outlay Computer Charg	ges - Engineer	ring		5,000	5,000	5,000
•	<u>Units</u> 1	<u>Amt/Unit</u> 5,000	<u>Total</u> 5,000			
0-15 Capital Outlay Computer Charg	ges - Planning	l		0	0	0
0-16 Capital Outlay Computer Chard	ges - Planning	Administra	tion	0	0	0
[Description Replacement mobile computers Large monitors w/stands Accela peripherals 7840-85 M & S Computer Charges - WW Description Replacement workstations Printer maintenance Printer replacement 7840-90 M & S Computer Charges - Sev 7840-95 M & S Computer Charges - Am Description Mobile computer R12 peripherals B280 Data Communications TOTAL MATERIA CAPITAL OUTLAY B730-05 Equipment - Computers - Hard Description Replace Juniper core switching VM backbone host replacement Capital account seed money B730-10 Equipment - Computer - Softw B750-10 Capital Outlay Computer Charge Description Hansen RFP project B750-15 Capital Outlay Computer Charge B750-15 Capital Outlay Computer Charge	Description Units	Description Quits Amt/Unit	Description Units Amt/Unit Total	Description Units Amt/Unit Total	Description Units

City of McMinnville Budget Document Report

2019 ACTUAL	2020 ACTUAL	2021 AMENDED BUDGET		Department : N/A Section : N/A Program : N/A				2022 PROPOSED BUDGET	2022 APPROVED BUDGET	2022 ADOPTEI BUDGET
0	0	0	8750-17	Capital Outlay Computer Cha	arges - Planning	Current		0	0	0
0	0	0	8750-18	Capital Outlay Computer Cha	arges - Planning	Long Range	е	0	0	0
0	0	0	8750-19	Capital Outlay Computer Cha	arges - Planning	Code Enfor	cement	0	0	0
34,019	37,430	46,000	8750-20	Capital Outlay Computer Cha	arges - Police			0	0	0
0	0	16,100	8750-30	Capital Outlay Computer Cha	arges - Fire			0	0	0
0	0	5,000	8750-65	Capital Outlay Computer Cha	arges - Park Mai	ntenance		5,000	5,000	5,000
			<u>Descript</u> Hansen	<u>on</u> RFP project	<u>Units</u> 1	<u>Amt/Unit</u> 5,000	<u>Total</u> 5,000			
0	0	5,000	8750-75	Capital Outlay Computer Cha	arges - Street			5,000	5,000	5,000
			<u>Descript</u> Hansen	<u>on</u> RFP project	<u>Units</u> 1	<u>Amt/Unit</u> 5,000	<u>Total</u> 5,000			
1,825	0	0	8750-80	Capital Outlay Computer Cha	arges - Building			0	0	0
0	0	5,000	8750-85	Capital Outlay Computer Cha	arges - Wastewa	iter Services	3	5,000	5,000	5,000
			<u>Descript</u> Hansen	<u>on</u> RFP project	<u>Units</u> 1	<u>Amt/Unit</u> 5,000	<u>Total</u> 5,000			
0	16,675	7,000	8750-95	Capital Outlay Computer Cha	arges - Ambulan	ice		3,400	3,400	3,400
			Descript		<u>Units</u>	Amt/Unit	<u>Total</u>			
				ment MDTs	1	3,400	3,400			
0	0	0	8750-98	Capital Outlay Computer Cha	arges - ERP			0	0	0
43,139	83,654	89,100		TOTAL C	APITAL OUTLA	<u>4Y</u>		63,400	63,400	63,400
				CONTINGENCIES						
0	0	75,000	9800	Contingencies				75,000	75,000	75,000
0	0	75,000		TOTAL C	ONTINGENCIE	<u>:s</u>		75,000	75,000	75,000
				ENDING FUND BALANCE						
15,075	15,075	15,075	9980-15	Designated End FB - Info Sys	s Fd - Financial	System Res	erve	15,075	15,075	15,075
189,385	196,697	91,063	Undesignate	Unappropriated Ending Fd Bd carryover from proposed budget yes venues over (under) expenditures from	ar to subsequent ye			313,935	313,935	313,935
		400 400		TOTAL FURN	NO FUND DAY	ANOF		329,010	329,010	329,010
204,460	211,772	106,138		IOIAL ENDI	<u>NG FUND BAL</u>	ANCE		329,010	329,010	329,010

2019 ACTUAL	2020 ACTUAL	2021 AMENDED BUDGET	Department : N/A Section : N/A Program : N/A	2022 PROPOSED BUDGET	2022 APPROVED BUDGET	2022 ADOPTED BUDGET
1,270,161	1,403,948	1,560,740	TOTAL RESOURCES	1,698,359	1,698,359	1,698,359
1,270,161	1,403,948	1,560,740	TOTAL REQUIREMENTS	1,698,359	1,698,359	1,698,359

Budget Highlights

- Charges For Services As an internal service fund, the Insurance Services Fund charges operating Departments for the cost of property, liability and workers' compensation premiums and claims. Amounts charged to departments are based on the estimated cost of paying insurance premiums and deductibles and maintaining an adequate but not excessive reserve.
- Property premiums are charged to Departments based on several factors such as number of vehicles, square footage of facilities, etc. Liability premium charges are based on risk factors, including personnel services costs, number of law enforcement officers, miles of storm and sanitary sewer systems, etc. Workers' compensation costs charged to Departments are based on wages and types of work performed by employees in the Department.
- Other Income City County Insurance Services (CIS) CIS
 offers multiple lines credits for entities that purchase more than one
 type of insurance from CIS.
- Property & Liability Insurance Property insurance premiums are projected to increase by 10% and liability premiums by 10% compared to 2020-21 premiums. The City's risk is limited to the deductible for property claims, which depends on the type of property that has been damaged. The deductible for liability claims is \$50,000.

Workers' Compensation Insurance:

- Workers compensation rates, CIS administrative costs, and the state assessment are budgeted consistently with the prior year.
- CIS is working on a significant change in the delivery of workers compensation insurance coverage starting in FY2021-22. For this reason, a higher contingency for the year is budgeted compared to the past in case the new cost structure combined with the possibility of a reduced multi-line insurance credit is reduced for property and liability insurance lines.

 City of McMinnville experience modifier for 2021-22 was 85%, unchanged compared to the prior year. The modifier is based on not only the dollar amount of the City's workers comp claims, but also on the number of workers comp claims. A smaller modifier results in smaller premiums.

Insurance Services Fund Reserve - Over several previous years, the reserve in the Insurance Services Fund has increased, resulting in a transfer in the prior year to "refund" departments and funds with payroll costs. Because the majority of the reserve in this fund is a result of actual workers compensation premiums and claims being less than estimated, the allocation is based on salaries and wages in those funds. No "refund" to funds will be made in FY2021-22.

In 2021-22, the City continues to fund the Human Resources (HR) Manager position through transfers from the Insurance Services Fund to the General Fund, Administration Department.

Mac-Town 2032 Strategic Plan

The decision to support the HR Manger in the organization that serve all departments and helps reduce the City's risk profile is relevant to the Strategic Plan goal:

City Government Capacity – Strengthen the City's ability to prioritize and deliver municipal services with discipline and focus. The reserve accumulated in this fund is more than sufficient to cover the City's property, liability, and workers compensation claim risks.

Core Services

- The following costs for insurance premiums and claims incurred are charged to operating funds based on an applicable pro-rata allocation of the costs:
 - · General liability insurance
 - Automobile liability, collision, and comprehensive insurance

- · Property, equipment, and excess crime insurance
- · Earthquake and boiler insurance
- Employee workers' compensation insurance

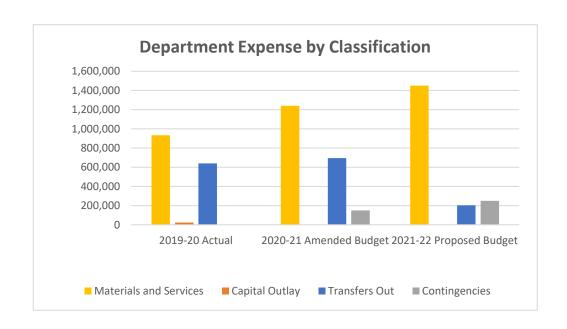
Future Challenges and Opportunities

- City County Insurance is embarking on a partnership with SAIF and created the CIS servicing group underwritten by SAIF. CIS will continue to provide risk management, loss control, return to work services and online training. SAIF will be the workers' compensation carrier and provide financial strength, coverage and claims management services.
- The City's initial premium for workers' compensation insurance is calculated using a retrospective rate. Throughout the year, CIS invoices the City for claims as they are incurred, subject to the maximum limit.
 - The retrospective rate plan is beneficial to the City when claims are low and the City pays a limited amount for claims incurred during the fiscal year.
- The City will continue to work with CIS to review risk management practices with the goal of limiting exposure related to general liability and workers compensation claims.



Insurance Services Fund 2021 - 2022 Proposed Budget

Fund Cost Summary				
		2020-21 Amended	2021-22 Proposed	
	2019-20 Actual	Budget	Budget	Budget Variance
Revenue				
Beginning Fund Balance	1,794,009	1,528,500	922,845	-605,655
Charges for Services	1,101,054	1,272,134	1,291,691	19,557
Miscellaneous	165,818	153,100	139,500	-13,600
Revenue Total	3,060,881	2,953,734	2,354,036	-599,698
Expenses				
Materials and Services	932,464	1,240,750	1,449,600	208,850
Capital Outlay	22,600	0	0	0
Transfers Out	640,048	694,426	202,440	-491,986
Contingencies	0	150,000	250,000	100,000
Expenses Total	1,595,112	2,085,176	1,902,040	-183,136
Ending Fund Balance	1,465,769	868,558	451,996	-416,562



1985	City begins purchasing general and automobile liability, property, automobile physical damage insurance coverage	1995	Insurance Services Fund surplus funds significant portion of Library roof repair and seismic retrofit.	2006	City re-establishes local agent relationship with Hagan-Hamilton Insurance Agency.
1986	from City County Insurance Services (CIS). City begins purchasing workers' compensation insurance coverage from CIS	1997	City establishes direct CIS relationship for most insurance coverages, saving over \$30,000 per year.	2009	Medical insurance no longer allocated through Insurance Services Fund; costs charged directly to departments.
1989	moving coverage from State Accident Insurance Fund. City establishes Insurance	2000	Fire union members first begin medical insurance cost sharing – 10% of	2012	Insurance Services Fund surplus allocated to operating departments.
-7-7	Services Fund centralizing insurance premium coverages into one City internal service fund.	2001	premium. City begins participating in the CIS Liability Aggregate	2015	Insurance Services Fund surplus allocated to operating departments.
1991	Medical insurance cost sharing with City general service employees begins. Employees share medical		Deductible Program. City assumes up to \$50,000 liability risk, and receives a large premium credit from CIS.	2018	Insurance Services Fund surplus allocated to fund full-time Human Resources Manager position in General Fund Administration.
2003	insurance increases with City 50-50. Due to escalating Blue Cross medical insurance premiums	2003	Police union members first begin medical insurance cost sharing – 5% of premium.	2018	Insurance Services Fund surplus allocated to fund purchase of new gurney with lift assist in the Ambulance
	City begins to purchase medical insurance coverage from CIS.	2006	CIS drops airport coverage from basic property and liability insurance; requires	2019	Fund. Insurance Services Fund
1995	Insurance Services Fund surplus funds Community Center seismic retrofit.		purchase of specialized airport coverage.		surplus allocated to operating departments.

•	-		03 - INCONANCE CENTICES I CIND			
2019 ACTUAL	2020 ACTUAL	2021 AMENDED	Department : N/A Section : N/A	2022 PROPOSED	2022 APPROVED	2022 ADOPTE
		BUDGET	Program : N/A	BUDGET	BUDGET	BUDGE
			RESOURCES			
			BEGINNING FUND BALANCE			
1,920,886	1,794,009	1,528,500	Beginning Fund Balance Estimated July 1 undesignated carryover from prior year	922,845	922,845	922,845
1,920,886	1,794,009	1,528,500	TOTAL BEGINNING FUND BALANCE	922,845	922,845	922,845
			CHARGES FOR SERVICES			
375,000	397,400	434,600	5050-05 Insurance - Liability	448,100	448,100	448,100
			Total charges to the operating departments and funds for pro-rata share of the liansurance premiums: general liability, automobile liability, and employee excess coverage.			
214,300	223,500	267,800	6050-10 Insurance - Property	280,300	280,300	280,300
			Total charges to the operating departments and funds for pro-rata share of the pronsurance premiums: property, automobile, mobile equipment, earthquake, and but nachinery.			
356,151	480,154	569,734	8070 Workers' Compensation Insurance	563,291	563,291	563,291
			Charges to payroll operating departments and funds for worker's compensation in coverage.	nsurance		
945,451	1,101,054	1,272,134	TOTAL CHARGES FOR SERVICES	1,291,691	1,291,691	1,291,691
			MISCELLANEOUS			
36,457	27,302	34,100	S310 Interest	10,000	10,000	10,000
29,744	32,385	18,000	5510-05 Insurance Loss Reimbursement - Property	25,000	25,000	25,000
0	0	0	5510-10 Insurance Loss Reimbursement - Parks	5,000	5,000	5,000
6,886	26,638	26,000	5510-15 Insurance Loss Reimbursement - Automobile	22,000	22,000	22,000
0	500	0	Other Income	0	0	0
76,325	78,994	75,000	6600-15 Other Income - City County Insurance Services Revenue from CIS multi-line credit	77,500	77,500	77,500
149,412	165,818	153,100	TOTAL MISCELLANEOUS	139,500	139,500	139,500
3,015,749	3,060,881	2,953,734	TOTAL RESOURCES	2,354,036	2,354,036	2,354,036

	-		03 - 1143017A14C1	CLIVIOLO	IOND				
2019 ACTUAL	2020 ACTUAL	2021 AMENDED BUDGET	Section : N/A				2022 PROPOSED BUDGET	2022 APPROVED BUDGET	2022 ADOPTED BUDGET
			Program : N/A	EOUDEMENTS					
				EQUIREMENTS					
			MATERIALS AND SER	<u>VICES</u>					
1,383	1,164	1,500	7750 Professional Services				1,800	1,800	1,800
			<u>Description</u>	<u>Units</u>	Amt/Unit	<u>Total</u>			
			Audit Fee Allocation	1	1,700	1,700			
E04 004	500.040	000 000	City-wide Professional Services	•	100	100	700 400	700 400	700 400
521,984	580,616	620,900	8300 Property & Liability Ins P Insurance premiums for the following coverag crime, mobile equipment, earthquake, employ	es: general liability, au			728,400	728,400	728,400
26,152	0	0		ility deductible year open with no open claims. 2015-2016 fiscal year general liability					0
5,526	0	25,000	8330-18 Liability Aggregate Dedu Liability deductible year open with two open c deductible amount is \$50,000	5,000	5,000	5,000			
8,125	1,073	23,750		bility deductible year open with three open claim. 2018-19 fiscal year general liability					25,000
0	42,616	14,600	8330-20 Liability Aggregate Dedu 2019-20 fiscal year general liability deductible				2,400	2,400	2,400
0	0	50,000	8330-21 Liability Aggregate Dedu	ctible - 2020 - 2021			25,000	25,000	25,000
0	0	0	8330-22 Liability Aggregate Dedu	ctible - 2021 - 2022			50,000	50,000	50,000
16,226	0	0	8350-14 Workers' Compensation No open workers' compensation claims for thi		Closed		0	0	0
15,548	0	0	8350-15 Workers' Compensation - 2014 - 2015 Retro Closed No open workers' compensation claims for this plan year			0	0	0	
-2,228	115	0	8350-16 Workers' Compensation - 2015 - 2016 Retro Closed No open workers' compensation claims for this plan year				0	0	0
-5,554	0	0	8350-17 Workers' Compensation - 2016 - 2017 Retro No open workers' compensation claims for this plan year				0	0	0
34,437	425	•	8350-18 Workers' Compensation One open workers' compensation claim for the	s plan year			0	0	0
339,378	38,714	•	8350-19 Workers' Compensation Three open workers' compensation claims for	this plan year.	10,000	10,000	10,000		
0	236,297	100,000	8350-20 Workers' Compensation Seven open workers' compensation claims fo				50,000	50,000	50,000

	-			05 INCONANCE CEN	VIOLO	OILD				
2019 ACTUAL	2020 ACTUAL	2021 AMENDED BUDGET		Department : N/A Section : N/A				2022 PROPOSED BUDGET	2022 APPROVED BUDGET	2022 ADOPTE BUDGE
				Program : N/A						
0	0	300,000	8350-21 Includes initiating incurred during the state of	Workers' Compensation - 2020 -		d losses for o	claims	100,000	100,000	100,000
0	0	0	8350-22	Workers' Compensation - 2021 - 2	2022			400,000	400,000	400,000
32,139	25,972	25,000	8370-05 The City's pro	The City's property insurance carries a \$1,000 deductible.					25,000	25,000
0	0	5,000	8370-10	Property & Auto Damage Claims -	Park Loss	& Damage	•	5,000	5,000	5,000
8,646	5,473	40,000	8370-15 The City's au comprehensi	8370-15 Property & Auto Damage Claims - Automobile Damage The City's automobile insurance carries a \$500 collision deductible and a \$250 comprehensive deductible.					22,000	22,000
1,001,761	932,464	1,240,750		TOTAL MATERIALS	S AND SEI	RVICES		1,449,600	1,449,600	1,449,600
				CAPITAL OUTLAY						
0	22,600	0	8850-10	Vehicles - Replacement				0	0	(
0	22,600	0		TOTAL CAPIT	AL OUTLA	<u>VY</u>		0	0	(
				TRANSFERS OUT						
140,347	552,923	599,331	9700-01	Transfers Out - General Fund				179,333	179,333	179,33
			<u>Descript</u>	<u>ion</u>	<u>Units</u>	Amt/Unit	<u>Total</u>			
				tration and Finance personnel services	1	65,245	65,245			
			support. HR - Ins	urance Service Fund distribution	1	114,088	114,088			
5,337	21,156	22,889	9700-20	Transfers Out - Street				5,777	5,777	5,77
			Descript	<u>ion</u>	<u>Units</u>	Amt/Unit	Total			
			HR-Insu	rance Service Fund distribution	1	5,777	5,777			
2,668	10,928	14,969	9700-70	Transfers Out - Building				2,888	2,888	2,88
			Descript	<u>ion</u>	<u>Units</u>	Amt/Unit	<u>Total</u>			
			HR-Insu	rance Service Fund distribution	1	2,888	2,888			
13,342	55,041	57,237	9700-75	Transfers Out - Wastewater Servi	ces			14,442	14,442	14,442
			<u>Descript</u>	<u>ion</u>	<u>Units</u>	Amt/Unit	<u>Total</u>			
			HR-Insu	rance Service Fund distribution	1	14,442	14,442			
58,285	0	0	9700-79	Transfers Out - Ambulance				0	0	(
219,979	640,048	694,426		TOTAL TRAN	SFERS OL	<u>JT</u>		202,440	202,440	202,440
				CONTINGENCIES						
0	0	150,000	9800	Contingencies				250,000	250,000	250,000

2020 ACTUAL	2021 AMENDED	Department : N/A Section : N/A	2022 PROPOSED	2022 APPROVED	2022 ADOPTED
BUDGET Program : N/A		Program: N/A	BUDGET	BUDGET	BUDGET
0	150,000	TOTAL CONTINGENCIES	250,000	250,000	250,000
		ENDING FUND BALANCE			
1,465,769	868,558	9999 Unappropriated Ending Fd Balance Undesignated carryover from proposed budget year to subsequent year, includes the excess (deficit) of revenues over (under) expenditures from proposed budget year operations	451,996	451,996	451,996
1,465,769	868,558	TOTAL ENDING FUND BALANCE	451,996	451,996	451,996
3,060,881	2,953,734	TOTAL REQUIREMENTS	2,354,036	2,354,036	2,354,036
	1,465,769	ACTUAL AMENDED BUDGET 0 150,000 1,465,769 868,558 1,465,769 868,558	ACTUAL AMENDED BUDGET Section: N/A Program: N/A 0 150,000 TOTAL CONTINGENCIES ENDING FUND BALANCE 1,465,769 868,558 9999 Unappropriated Ending Fd Balance Undesignated carryover from proposed budget year to subsequent year, includes the excess (deficit) of revenues over (under) expenditures from proposed budget year operations 1,465,769 868,558 TOTAL ENDING FUND BALANCE	ACTUAL AMENDED BUDGET Section: N/A Program: N/A 150,000 TOTAL CONTINGENCIES ENDING FUND BALANCE 1,465,769 868,558 9999 Unappropriated Ending Fd Balance Undesignated carryover from proposed budget year to subsequent year, includes the excess (deficit) of revenues over (under) expenditures from proposed budget year operations 1,465,769 868,558 TOTAL ENDING FUND BALANCE 451,996	ACTUAL AMENDED BUDGET Section: N/A Program: N/A O 150,000 TOTAL CONTINGENCIES 250,000 250,000 ENDING FUND BALANCE 1,465,769 868,558 9999 Unappropriated Ending Fd Balance Undesignated carryover from proposed budget year to subsequent year, includes the excess (deficit) of revenues over (under) expenditures from proposed budget year operations TOTAL ENDING FUND BALANCE 451,996 451,996

2019 ACTUAL	2020 ACTUAL	2021 AMENDED BUDGET	Department : N/A Section : N/A Program : N/A	2022 PROPOSED BUDGET	2022 APPROVED BUDGET	2022 ADOPTED BUDGET
3,015,749	3,060,881	2,953,734	TOTAL RESOURCES	2,354,036	2,354,036	2,354,036
2 245 750	2 000 004	0.050.704		0.054.000	0.054.000	0.054.000
3,015,750	3,060,881	2,953,734	TOTAL REQUIREMENTS	2,354,036	2,354,036	2,354,036



Accrual basis of accounting – Method of accounting recognizing revenues when earned and expenses when incurred without regard to cash flow timing. [ORS 294.311(1)].

Allocation – The methodology with which funds pay for their share of support services including legal, human resources, financial services, payroll, and engineering services.

Adopted budget – Financial plan itemizing all resources and the use thereof adopted by the governing body. (ORS 294.456).

Ad valorem tax – Tax based on the assessed valuation of property. Property taxes are an ad valorem tax.

Appropriation – Authorization to spend a specific amount of money for a specific purpose during a budget period. It is based on the adopted budget, including supplemental budgets, if any. It is presented in a resolution or ordinance adopted by the governing body. [ORS 294.311(3)].

Approved budget – The budget approved by the budget committee. The data from the approved budget is published in the Financial Summary in the local newspaper before the budget hearing. (ORS 294.406).

Assessed valuation (AV) – the taxable assessed value applied to real estate or other property by the county assessor or the state as a basis for levying taxes. This amount is multiplied by the tax rate to determine the total amount of property taxes to be imposed. It is the lesser of the property's maximum assessed value or real market value.

Assessment date – The date the real market value of property is set – January 1.

Asset – A probable future economic benefit obtained or controlled by a particular entity as a result of past transactions or events.

Assigned beginning balance – the category established by GASB 54 to mean funds which are assigned for specific use by the governing body of the organization.

Audit – The annual review and appraisal of an entity's accounts and fiscal affairs conducted by an accountant under contract, or the Secretary of State, in accordance with Oregon budget law. (ORS 297.425).

Audit report – A report in a form prescribed by the Secretary of State made by an auditor expressing an opinion about the propriety of a local government's financial statements, and compliance with requirements, orders, and regulations.

Basis of accounting – A term used to refer to when revenues, expenditures, expenses, and transfers – and the related assets and liabilities – are recognized in the accounts and reported in the financial statements.

Beginning net working capital – Net resources less expenditures carried over to the following fiscal year and available for appropriation.

Bond – A written promise to pay a specified sum of money (face value or principal amount) at a specified date or dates in the future [maturity date(s)], together with periodic interest at a specified rate.

Budget – A written report showing the local government's comprehensive financial plan. It must include a balanced statement of actual resource and expenditures during each of the last two years, or budget period, and estimated revenues and expenditures for the current and upcoming year or budget period. [ORS 294.311(4)].

Budget Committee – Fiscal advisory board of a local government, consisting of the governing body plus an equal number of registered voters appointed from within the boundaries of the local government. (ORS 294.414).

Budget message – A written explanation of the budget and the local government's financial priorities. It is prepared and presented by the budget officer. (ORS 294.403).

Budget Officer – Person appointed by the governing body to assemble budget material and information and to prepare or supervise the preparation of the proposed budget. (ORS 294.331).

Budget transfers – Resources moved from one fund to finance activities in another fund. They are shown as "transfers out" in the originating fund and "transfers in" in the receiving fund.

Capital budget – A plan of proposed capital outlays and the means of financing them.

Capital outlay – An expenditure category encompassing all material and property expenditures of \$10,000 or greater, with an expected useful life exceeding one year. This includes, but is not limited to, expenses incurred in the purchase of land; the purchase, improvement, or repair of city facilities; or the acquisition or replacement of city equipment.

Capital improvement plan – An annual, updated plan of capital expenditures covering one or more budget periods for public facilities and infrastructure (buildings, streets, etc.) with estimated costs, sources of funding and timing of work.

Capital project – Those activities resulting in the acquisition or improvement of major capital items such as land, buildings, and city facilities.

Capital fund – A fund established to account for dedicated funds for a specific future capital expenditure.

Cash basis – System of accounting under which revenues are accounted for when received in cash and expenses are accounted for when paid. [ORS 294.311(7)].

Contingency – An expenditure classification for those resources reserved to fulfill unforeseen demands and expenditures.

Contractual services –A formal agreement or contract entered into with another party for services. Services obtained in this category usually include repairs, professional fees or services.

Committed beginning balance – the category established by GASB 54 to mean funds which are committed for specific use by the governing body of the organization.

Community Development Department – the city department that includes public works, engineering, airport and wastewater services.

Community Development Block Grants (CDBG) – Federal program provides annual grants on a formula basis to states, cities, and counties to develop viable urban communities by providing decent housing and a suitable living environment, and by expanding economic opportunities, principally for lowand moderate-income persons. Within federal agency Housing and Urban Development (HUD).

Community Emergency Response Team (CERT) –Educates people about disaster preparedness for hazards that may impact their area and trains them in basic disaster response skills, such as fire safety, light search and rescue, team organization, and disaster medical operations. CERT operations are based with Yamhill County.

Cost of Living Adjustment (CoLA) – an escalator used to increase costs by an established metric to adjust for inflation. The City uses a CoLA for annual salary and wage scale increase as well as with certain fees and contracts.

Debt – An obligation resulting from the borrowing of money or from the purchase of goods and services. Debts of governments include bonds, time warrants and notes.

Debt service – Payment of interest and principal on an obligation resulting from the issuance of debt.

Debt service fund – A fund established to account for the accumulation of resources for, and the payment of, long-term debt principal and interest.

Depreciation – The allocation of the cost of a capital asset over the estimated service life of the asset.

Diversity, Equity and Inclusion (DEI) – work related to diversity, equity, and inclusion, aligned with the City's strategic plan, Mactown 2032, to achieve culturally responsive service delivery, programming, and communication strategies.

Employee benefits – Social security; medicare; PERS retirement; group health, dental and life insurance; workers' compensation; section 125 plans; unemployment; and health savings plan.

Enterprise funds – Funds established to account for activities financed and operated in a manner similar to private business enterprises, where the intent of the governing body is that the costs of providing goods or services to the general public on a continuing basis are financed or recovered primarily through user charges.

Expenditure – A liability incurred for personnel, materials & services, debt service, capital outlay, or other requirements during a budgetary period.

Expense – Outflow or other use of assets or incurrence of liabilities (or combination of both) from delivering or producing goods, rendering services or carrying out other activities that constitute the entity's ongoing, major or central operations.

Fiscal year (FY) – A 12-month period to which the annual operating budget applies at the end of which a government determines its financial position and the results of its operation. The City's fiscal year is July 1st through June 30th.

Full faith and credit obligations (FFCO) – debt backed by the full faith, credit of the government, including the general fund.

Full time equivalent (FTE) – One FTE is the equivalent of one employee who works 40 hours per week on average. A .50 FTE equals one employee who averages 20 hours per week of work. Two people working 20 hours per week equal one FTE.

Fund – A fund is a fiscal and accounting entity with a self-balancing set of accounts, recording cash and other financial resources, together with all related liabilities and residual equities or balances, and changes therein, which are segregated for the purpose of carrying on specific activities or attaining certain objectives in accordance with special regulations, restrictions, or limitations.

Fund balance – The balance remaining in a fund after expenditures have been subtracted from resources.

Fund type – One of eleven fund types in general categories including general fund, special revenue, debt service, capital projects, permanent funds, enterprise, internal service, pension trust, investment trust, private purpose trust, and agency funds. [GAAFR 26/27]. Descriptions of all the City's funds and respective fund types are found in the Financial Overview section of the budget document.

General Fund – A fund established for the purpose of accounting for all financial resources and liabilities of the governmental entity except those required to be accounted for in other funds by special regulation, restrictions, or limitations.

General obligation (GO) bonds – A bond backed by the full faith, credit, and taxing power of the government. GO bonds must be approved by the voters.

Generally accepted accounting principles (GAAP) -

not only broad guidelines or general application, but also

detailed practices and procedures.

Uniform minimum standards and guidelines for financial accounting and reporting. They govern the form and content of the financial statements of an entity. GAAP encompass the conventions, rules, and procedures necessary to define accepted accounting practice at a particular time. They include

Governmental accounting – The composite activity of analyzing, recording, summarizing, reporting and interpreting the financial transactions of governments.

Governing body – County court, board of commissioners, city council, school board, board of trustees, board of directors, or other managing board of a local government unit.

Grants – Contributions or gifts of cash or other assets.

Indirect service – Allocated costs of general administrative departments that are required to manage the city and provide support to all funds.

Infrastructure – Facilities on which the continuance and growth of a community depend, such as roads, bridges, and drainage system.

Interfund loan – Loans made from one fund to another (ORS 294.468). The City has used interfund borrowing to fund capital needs at a lower interest rate and transactional cost of borrowing.

Internal service funds – Funds established to account for any activity that provides goods or services to other funds, departments or agencies of the primary government and its component units, or to other governments, on a cost-reimbursement basis. (ORS 294.343). The City has two that provide Information Services and Insurance Services to the organization.

Kids on the Block (KOB) – An after-school enrichment program currently managed by the City Parks and Recreation Department.

Length of Service Awards Program (LOSAP) – LOSAP is the City's retirement benefit plan for volunteer firefighters and is included in the General Fund's budgeted beginning balance but is excluded from the calculation of the City's operating reserve level.

Levy – The amount of ad valorem tax certified by a local government for the support of governmental activities.

Liabilities – Probable future sacrifices of economic benefits, arising from present obligations of a particular entity to transfer assets or provide services to other entities in the future.

Local option tax – Taxing authority (voter-approved by a double majority, except in even numbered years) that is in addition to taxes generated by the permanent tax rate. Local option taxes can be for general operations, a specific purpose or capital projects. They are limited to five years unless designated for a capital project, in which case they are limited to the useful life of the project or 10 years, whichever is less.

MacTown 2032 – City's strategic plan which articulates its *vision* – a collaborative and caring city inspiring an exceptional quality of life, *mission* – delivering high-quality services in collaboration with partners for a prosperous, safe and livable community, and *values* – stewardship, equity, courage and accountability. The plan, issued in January 2019 after an interactive process that included over 100 community members, local organizations and 1,000 survey takers, lays out community defined strategic priorities that will ground the work of the City for the next 15 or more years.

Materials and services – An expenditure category encompassing non-capital, non- personnel expenditures. These include expenses for travel and training, operational and program needs, and contracted services.

Maximum assessed value (MAV) – The maximum taxable value limitation placed on real or personal property by the constitution. It can increase a maximum of three percent per year on existing property. The three percent limit may be exceeded if there are qualifying improvements made to the property, such as a major addition or new construction.

Modified accrual basis of accounting – A basis of accounting where revenues are recognized when they are both measurable and available and expenditures are recognized at a time when liability is incurred pursuant to appropriation authority.

Non-spendable beginning balance – the category established by GASB 54 to mean funds which are unable to be spent in the fiscal year; City of McMinnville non-spendable items are pre-paid expenses.

Operating budget – That portion of an annual budget that applies to non-capital projects, non-capital outlays, transfers, contingency and unappropriated ending fund balance. The combined categories of personnel services and materials and services can be combined to provide the operating budget.

Ordinance – A formal legislative enactment by the governing body. If it is not in conflict with any higher form of law, such as a state statute or constitutional provision, it has the full force and effect of law within the boundaries of the jurisdiction.

Oregon revised statues (ORS) – The set of laws established by a vote of the people or the Oregon State legislature.

Part time plus employees – Employees that work 20 hours or more a week, compensated on an hourly basis, with a limited rage of fringe benefits.

Personnel services – An expenditure classification encompassing all expenditures relating to employees. This includes union and non-union labor costs, employee benefits, and payroll tax expenses.

Permanent tax rate – The maximum rate of ad valorem property taxes that a local government can impose exclusive of other voter approved levies. Taxes generated from the permanent rate limit can be used for any purpose. No action of the local government or its voters can increase or decrease a permanent rate limit. The City's permanent rate is \$5.02 per \$1,000 taxable assessed value.

Program – A group of related activities performed by one or more organized units for the purpose of accomplishing a function for which the governmental entity is responsible (subunit or categories or functional areas).

Program budget – A method of budgeting whereby resources are allocated to the functions or activities rather than to specific items of cost. Services are broken down into identifiable service programs or performance units. A unit can be a department, a division, or a workgroup. Each program has an identifiable service or output and objectives.

Public Employee Retirement System (PERS) – State government, public schools, community colleges, and many local governments (cities, counties, and special districts) participate in PERS. Approximately 900 public employers, covering about 95 percent of all public employees in Oregon. The City contributes the employer rate (changes each biennia) and the employee's rate (the 6% pick up).

Publication – Public notice given by publication in a newspaper of general circulation within the boundaries of the local government.

Real market value (RMV) – The amount in cash which could reasonably be expected by an informed seller from an informed buyer in an arm's-length transaction as of the assessment date. In most cases, the value used to test the constitutional limits.

Reserve – The City of McMinnville calculates its reserve as the sum of contingencies and unappropriated, unrestricted ending fund balance. The City Reserve Policy states that all funds (with a few specified exceptions) must budget to achieve an ending fund balance of two month's worth of operating expenses (Personnel Services and Materials and Services). The General Fund has a five year plan to rebuild its reserve to this target level (by FY2025-26).

Resolution – A formal order of a governing body; of lower legal status than an ordinance.

Resources – Total amounts available for appropriation including estimated revenues, transfers in and beginning net working capital.

Restricted beginning balance – the category established by GASB 54 to mean funds which are committed for specific use by contract, law or grant agreement.

Revenue – Receipts for the fiscal year including transfers and excluding beginning net working capital. The major categories of revenue include taxes, intergovernmental revenues, grants, charges for services, interest and rents, fines and forfeitures, other revenues and transfers in.

Revised budget – A budget which includes all changes made to the original adopted budget as a result of budget adjustments and the supplemental budget process.

Special revenue funds – Funds used to account for receipts from revenue sources that are legally restricted or otherwise designated for special projects.

Supplemental budget – A financial plan prepared to meet unexpected needs or to spend resources not anticipated when the original budget was adopted. It cannot be used to authorize a tax.

System development charge (SDC) – A fee paid at the time a permit is issued which is restricted to projects which will mitigate the impact on a specific service.

Tax levy – The total amount eligible to be raised by general property taxes.

Tax rate – The amount of tax levied for each \$1,000 of assessed valuation. The tax rate is multiplied by the assessed valuation to determine the tax imposed.

Transfers – Legally authorized interfund transfers of resources from one fund to another fund.

Transient Lodging Tax (TLT) – a tax imposed by a unit of local government on the sale, service or furnishing of transient lodging. ORS 320.300(4). The City's tax rate is 10% of rental income. The law requires a minimum of 70% of revenues to be spent on tourism. Visit McMinnville (VM), a non-profit marketing organization with the sole purpose of marketing McMinnville as a tourist destination, receives 70% of the TLT collected and the remaining 30% is transferred to the General Fund.

Unappropriated ending fund balance – A classification for those resource amounts not appropriated for any purpose and reserved for ensuing fiscal years. This may include specific reserves for buildings or equipment or may be generally reserved funds for no specific purpose.

Urban Renewal District – a district is activated when the city or county governing body declares by ordinance that a blighted area exists in the city or county and there is a need for an urban renewal agency (URA) to function in the area. The City of McMinnville Urban Renewal Agency is an example of a URA.

User fees – The payment of a fee for direct receipt of a public service by the party benefiting from the service.

Voluntary Employees Beneficiary Association plan (VEBA) – An employer-sponsored trust used to help employees pay for qualified medical expenses. All benefits eligible employees have a V EBA plan as part of their benefit package.