Section VI STATISTICS

Crime Data

Crime rates are calculated on the number of crimes divided by the population of a given geographical area. Uniform Crime Reporting (UCR) is divided into three offense categories: **Crimes against Persons, Crimes against Property** and **Behavioral Crimes.**

Crimes Against Persons

Criminal offenses where the victim is present and the act is violent, threatening or has the potential of being physically harmed.

Murder Kidnapping Negligent Homicide Robbery Rape Aggravated Assault

Other Sex Crimes Simple Assault

Crimes Against Property

Criminal offenses that involve taking something of value by theft, deception or the destruction of property.

Burglary Fraud Larceny Embezzlement Motor Vehicle Theft Vandalism

Arson Forgery/Counterfeit Sale/Purchase Possession of Stolen Property

Behavioral Crimes

Crimes that represent society's prohibitions on engaging in certain types of activity such as criminal offenses that violates laws relating to personal conduct, responsibility and public order. Although not necessarily violent or property offenses in themselves, they may often contribute to other criminal acts.

Weapons Restriction Laws Liquor Laws Prostitution
Disorderly Conduct Narcotics Laws Curfew
Offenses against Family Runaway Juveniles DUII

PART I CRIMES	2011	2011 Reported to State	201 Arre		2012	2012 Reported to State	2012 Arrests		PERCENTAGE CHANGE
			Juvenile	Adult			Juvenile	Adult	
Murder	1	1	1	1	0	0	0	0	-100%
Rape	13	13	0	2	12	9	0	2	-7.69%
Robbery	13	13	2	8	17	17	0	14	30.76%
Aggravated Assault	36	35	6	21	41	34	10	30	13.88%
Burglary	221	218	6	27	178	173	31	26	-19.45%
Larceny	1074	892	60	214	902	731	87	210	-16.01%
Auto Theft	38	38	3	8	46	45	5	11	21.05%
Arson	8	8	1	1	10	10	7	3	25.00%
PART I TOTAL	1404	1218	79	282	1206	1019	140	296	-14.10%

PART II CRIMES	2011	2011 Reported to	201 Arro		2012	2012 Reported to	2012 Arrests		PERCENTAGE CHANGE
		State	Juvenile	Adult		State	Juvenile	Adult	
Simple Assaults	327	281	32	141	308	270	25	127	-5.81%
ROV/Stalker	65	64	0	43	61	60	0	32	-6.15%
Kidnapping	2	2	0	2	5	5	0	3	150%
Forgery/ Counterfeit	49	23	0	21	29	15	0	15	-40.81%
Fraud	109	71	7	32	109	65	3	29	0
Embezzlement	0	0	0	0	0	0	0	0	0
Stolen Property	10	6	2	8	18	8	1	16	80%
Extortion	0	0	0	0	1	1	0	0	100%
Vandalism	833	611	20	75	708	529	96	44	-15.00%
Weapons	24	21	6	18	29	24	1	23	20.83
Prostitution	0	0	0	0	0	0	0	0	0
Sex Offenses	66	46	10	29	69	41	3	38	-37.87%
Narcotics/ Drugs	293	238	63	205	450	352	84	367	53.58%
Gambling	1	1	0	0	0	0	0	0	-100%
Offenses Against Family	17	16	0	10	26	25	0	17	52.94%
Driving Under the Influence	132	131	2	130	140	140	0	142	6.06%
Liquor Laws	140	135	85	147	134	129	49	143	-4.28%
Disorderly Conduct	151	135	21	117	172	153	26	125	13.90%
Trespass/ Prowler	124	117	26	75	100	97	29	46	-19.35%

UEMV	247	26	5	24	157	24	11	15	-36.43%
Curfew	88	87	172	0	76	73	131	0	-13.63%
Tobacco	58	55	60	0	56	52	63	0	-3.44%
Runaway	73	73	0	0	89	89	0	0	21.91%
Animal Problems	76	76	0	4	85	85	0	1	11.84%
All other	56	48	9	49	51	49	8	51	-8.92%
PART II TOTAL	2941	2263	520	1130	2873	2286	530	1234	-2.31%

PART III CRIME	2011	2011 Reported to State	201 Arre		2012	2012 Reported to State	2012 Arrests		PERCENTAGE CHANGE
			Juvenile	Adult			Juvenile	Adult	
Escape	2	1	0	2	4	4	2	2	100%
Hit and Run	156	154	1	26	161	161	3	22	3.20%
Reckless Driving	32	30	3	29	39	35	1	38	21.87%
Eluding	9	6	0	6	3	2	0	3	-66.66%
DWS Misd/Fel	37	37	0	37	64	63	0	64	72.97%
Fail to Display Operators License	9	8	1	8	13	13	0	13	44.44%
Fish and Game	0	0	0	0	0	0	0	0	0
Protective Custody	40	40	2	38	53	52	4	49	32.50%
Warrants	32	31	1	31	27	27	0	27	-15.62%
Fugitives	513	499	86	444	527	512	117	430	2.72%
Sex Offender	14	16	0	0	10	10	0	8	-28.57%
Motor Vehicle Recovered	0	0	0	0	1	1	0	0	100%
Stolen Property Recovered	2	2	0	0	4	4	0	0	100%
Non-Criminal Domestics	200	199	0	0	201	201	0	0	0.5%
PART III TOTAL	1032	1007	94	621	1107	1085	127	656	7.26%
PART I TOTAL	1404	1218	79	282	1206	1019	140	296	-14.10%
PART II TOTAL	2941	2263	520	1130	2873	2286	530	1234	-2.31%
PART III TOTAL	1032	1007	94	621	1107	1085	127	656	7.26%

-3.55%

GRAND TOTAL

CRIMES

	2008	2009	2010	2011	2012
Willful Murder	1	1	1	1	0
Negligent Homicide	0	0	0	0	0
Rape	17	14	11	13	12
Other Sex Offenses	69	99	82	66	69
Kidnapping	9	7	9	2	5
Robbery	11	18	11	13	17
Aggravated Assault	61	32	34	36	41
Simple Assault	128	170	124	327	308
TOTAL	296	341	272	458	452

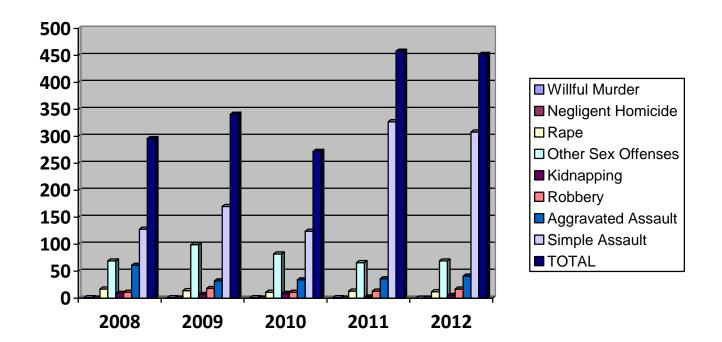
CRIMES AGAINST PROPERTY

	2008	2009	2010	2011	2012
Burglary	109	132	164	221	178
Larceny	880	843	1010	1074	902
Motor Vehicle Theft	49	33	60	38	46
Arson	15	6	11	8	10
Forgery/Counterfeiting	54	47	51	49	29
Fraud	160	134	113	109	109
Embezzlement	0	1	0	0	0
Stolen Property	4	18	15	10	18
Extortion	0	1	0	0	1
Vandalism	807	1004	827	833	708
TOTAL	2078	2219	2251	2342	2001

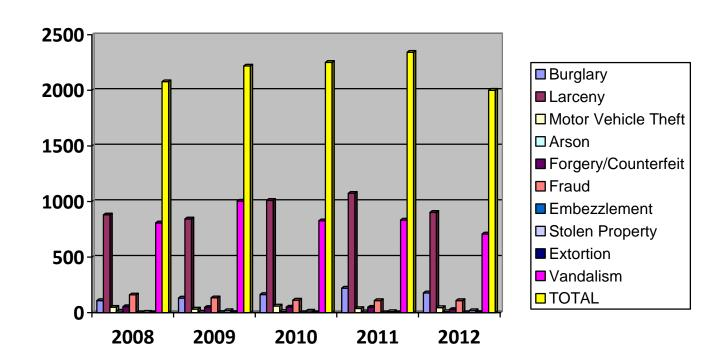
BEHAVIORAL CRIMES

	2008	2009	2010	2011	2012
Weapon Laws	36	30	26	24	29
Prostitution	0	0	2	0	0
Drug Laws	264	288	327	293	352
Offenses Against Family	28	24	19	17	26
Driving Under the Influence	197	144	131	132	140
Liquor Laws	211	183	144	140	134
Disorderly Conduct	155	136	133	151	172
Curfew	77	101	78	88	76
Runaway Juveniles	75	78	92	73	89
TOTAL	1043	984	952	918	1018

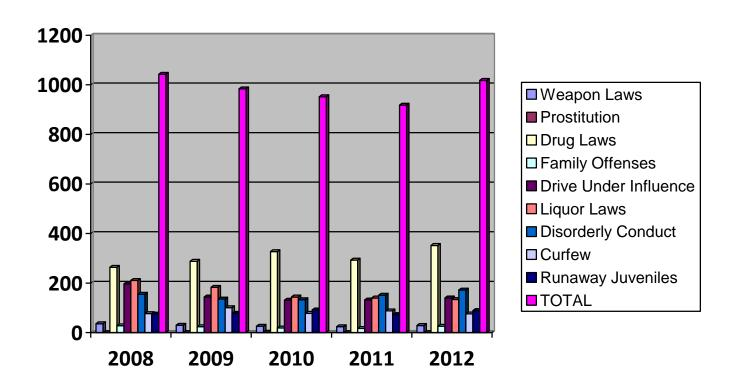
CRIMES AGAINST PERSONS



CRIMES AGAINST PROPERTY

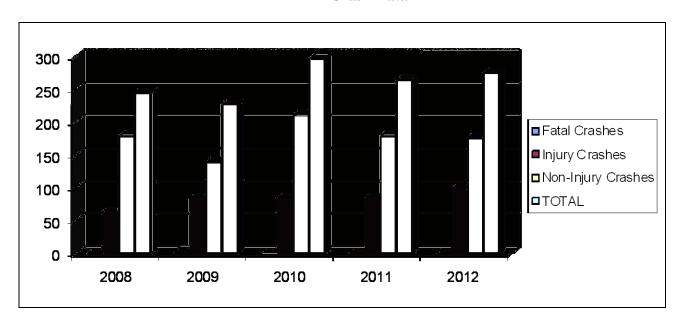


BEHAVIORAL CRIMES



TRAFFIC DATA

Crash Data

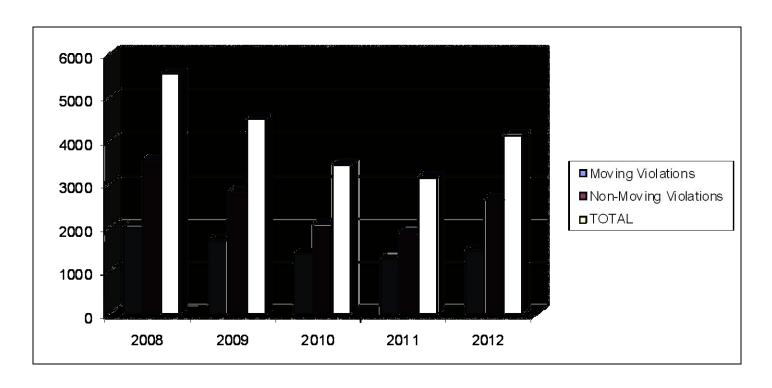


Enforcement Data

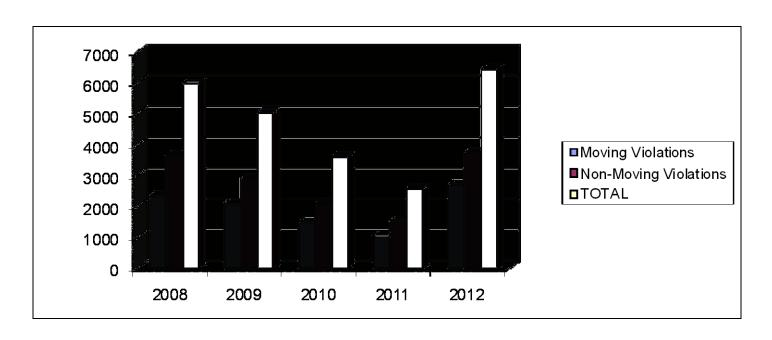
		o			
CRASHES					
	2008	2009	2010	2011	2012
Fatal Crashes	0	3	1	0	0
			•	_	•
Injury Crashes	65	85	85	85	99
Non-Injury Crashes	180	140	211	180	177
TOTAL	245	228	297	265	276
CITATIONS BY VIOLATIONS					
	2008	2009	2010	2011	2012
Moving Violations	2006	1710	1394	1292	1484
Non-Moving Violations	3564	2816	2075	1879	2653
TOTAL	EE70	4500	2400	2474	4407
IOTAL	5570	4526	3469	3171	4137
WARNINGS BY VIOLATIONS					
	2008	2009	2010	2011	2012
Moving Violations	2343	2101	1509	1053	2703
Non-Moving Violations	3656	2932	2112	1530	3741
TOTAL	5999	5033	3621	2583	6444

TRAFFIC

Citations by Violation



Warnings by Violation



CALLS FOR SERVICE DATA

In previous years the information shown in this section was the actual requests for police officer service from the community. These numbers did not include officer-initiated activity (i.e. traffic stops, follow up contacts, etc). This year we chose to include \underline{all} calls for service.

Calls-For-Service

Call Type	2011	2012
Emergency 911 Hang-up/Open Line	184	189
Abandon Vehicle	344	313
Alarm/Audible	793	785
Alarm/Commercial	6	5
Alarm/Hold-up	44	34
Alarm/Residential	0	1
Alarm/Silent	25	26
Animal Abuse/Neglect	90	98
Animal Bite	11	13
Animal Injured	73	63
Animal Nuisance	133	135
Area Check	513	758
Arson	6	10
Assault Cold	92	102
Assault/Now or Just Occurred	53	54
Assault/Rape	4	7
Assist Disabled Vehicle	86	105
Assist Outside Agency	349	358
Assist Public Lockout	179	200
Attempt to Locate	29	29
Bombing/Threat	2	4
Burglary/Attempt	34	28
Burglary/Cold Report	207	171
Burglary/Just Occurred	45	36
Civil Complaint	489	1032
Cover Car/Back up	29	36
Criminal Mischief/Cold Report	480	416
Criminal Mischief/Just Occurred	90	69
Curfew	80	60
Custodial Interference/Cold	103	90
Custodial Interference/Now or Just		
Occurred	26	18
Death Investigation	6	1
Domestic/Family	97	85
Domestic/Family Weapon	509	518
Driving Under the Influence	246	212
Driving While Suspended	127	142
Drug Violation	304	325
Dumping/Illegal	21	15
Escapee/Walk away	4	0
Extra Patrol	113	105
Field Investigation Contact	1119	1578
Fight	121	103
Follow Up	2698	2970
Found Child	31	37

Call Type	2011	2012
Fraud	238	209
Harassment	753	714
Hit and Run	210	222
Illegal Burn	3	4
Impound Vehicle	0	0
Information Complaint	720	629
Intoxicated Person	104	85
Juvenile Abuse/Neglect	261	368
Kidnap	1	4
Medical/Fire Assist	238	269
Menacing	15	30
Mental/Violent	22	21
Mental/Non-violent	64	59
Minor In Possession	176	110
Miscellaneous	13	31
Miscellaneous Arrest	433	367
Miscellaneous Disturbance	396	393
Missing Person	63	78
Missing Person Found	14	22
Noise Complaint	628	619
Open Container	12	8
Ordinance City/Co	134	155
Overdose/Poisoning	60	57
Parking Complaint	137	101
Phone Message	1211	1227
Premise/Unsecure	80	57
Police Officer Detail	137	185
Property Lost/Found	446	451
Prowler Prowler	82	60
Public Health/Safety	8	9
Reckless Driver	240	239
Recovered Stolen	14	14
Restraining Order Now/Just Occurred	24	13
Restraining Order Violation/Cold	95	87
Robbery	9	11
Runaway	113	124
Search Warrant	19	15
Sex Crime/Now	0	1
Sex Crime/Misc	128	107
Shooting-Stabbing	8	3
Standby Standby	10	8
Stolen Vehicles	62	61
Street Racing	5	5
Suicide Suicide	60	75
Suicide/Attempt	73	49
Suspicious Person/Vehicle	1510	1519
Theft Attempt	19	1319
Theft/Cold	905	670
Theft/Now or Just Occurred	213	213
Traffic Collision/Injury	147	183
Traffic Collision/Non Injury	198	188
	198	
Traffic Complaint/Miscellaneous Traffic Hazard	239	93
Traffic Hazard	239	251

Call Type	2011	2012
Traffic Stop	5757	8952
Transport	44	58
Trespass/Cold	100	81
Trespass/Now	147	124
Unknown Problem	40	30
Unwanted	87	81
Warrant Service	368	499
Weapons Complaint	77	103
Welfare Check	356	402
Total	27,848	32,153
Change		15.46%