Section VI STATISTICS

Crime Data

Crime rates are calculated on the number of crimes divided by the population of a given geographical area. Uniform Crime Reporting (UCR) is divided into three offense categories: Crimes against Persons, Crimes against Property and Behavioral Crimes.

Crimes Against Persons

Criminal offenses where the victim is present and the act is violent, threatening or has the potential of being physically harmed.

Murder Kidnapping Negligent Homicide Robbery Rape Aggravated Assault

Other Sex Crimes Simple Assault

Crimes Against Property

Criminal offenses that involve taking something of value by theft, deception or the destruction of property.

Burglary Fraud Larceny Embezzlement Motor Vehicle Theft Vandalism

Arson Forgery/Counterfeit Sale/Purchase Possession of Stolen Property

Behavioral Crimes

Crimes that represent society's prohibitions on engaging in certain types of activity such as criminal offenses that violates laws relating to personal conduct, responsibility and public order. Although not necessarily violent or property offenses in themselves, they may often contribute to other criminal acts.

Weapons Restriction Laws Liquor Laws Prostitution
Disorderly Conduct Narcotics Laws Curfew
Offenses against Family Runaway Juveniles DUII

PART I CRIMES	2017	2017 Reported to State	201 Arro		2018	2018 Reported to State	201 Arre	_	PERCENTAGE CHANGE
			Juvenile	Adult			Juvenile	Adult	
Murder	2	2	1	1	0	0	0	0	-100%
Attempt Murder	3	3	1	1	1	1	0	0	-66.67%
Rape	9	9	0	2	14	13	1	4	55.56%
Robbery	6	6	0	2	12	12	0	6	100%
Aggravated Assault	31	28	2	20	60	49	5	35	93.55%
Burglary	92	90	4	21	102	99	1	15	10.87%
Larceny	918	793	26	207	1074	960	28	294	16.99%
Auto Theft	61	58	3	6	52	42	3	6	-14.75%
Arson	8	8	0	0	6	6	0	3	-25.00%
PART I TOTAL	1130	997	37	260	1321	1182	38	363	16.90%

PART II CRIMES	2017	2017 Reported to	201 Arro		2018	2018 Reported to	201 Arre		PERCENTAGE CHANGE
		State	Juvenile	Adult		State	Juvenile	Adult	
Simple Assaults	291	252	27	97	291	249	34	134	0%
ROV/Stalker	43	42	0	24	59	58	1	32	37.21%
Kidnapping	3	3	0	0	2	2	0	2	-33.33%
Intimidation	17	15	0	7	9	7	2	4	-47.06%
Forgery/ Counterfeit	55	45	0	22	67	44	0	37	21.82%
Fraud	171	159	1	35	223	180	0	91	30.41%
Embezzlement	4	4	0	1	6	5	0	3	50.00%
Stolen Property	18	16	2	6	15	14	0	17	-16.67%
Extortion	1	1	0	1	2	2	0	0	100%
Vandalism	373	325	21	51	384	335	23	54	2.95%
Weapons	58	54	10	27	43	36	1	39	-25.86%
Prostitution	0	0	0	0	2	2	0	0	100%
Sex Offenses	64	42	5	36	121	78	3	44	89.06%
Drug Violations	216	186	24	170	247	212	46	201	14.35%
Gambling	0	0	0	0	0	0	0	0	0%
Offenses Against Family	10	10	0	5	14	14	0	6	40.00%
DUII	82	82	0	82	112	112	0	112	36.59%
Liquor Laws	26	26	10	19	53	51	33	34	103.85%
Disorderly Conduct	152	136	14	108	136	118	14	111	-10.53%

PART II TOTAL	2075	1710	162	846	2387	1877	213	1137	15.04%
All other	56	54	4	28	60	58	4	38	7.14%
Animal Offenses	9	8	1	5	14	7	0	5	55.56%
Runaway	68	68	0	0	64	64	0	0	-5.88%
Tobacco	6	6	5	0	8	8	8	0	33.33%
Curfew	17	17	28	0	12	11	21	0	-29.41%
UEMV	199	26	0	14	251	23	2	7	26.13%
Trespass	136	133	10	108	192	187	21	166	41.18%

PART III CRIME	2017	2017 Reported to State	201 Arre	ests	2018	2018 Reported to State	201 Arre	sts	PERCENTAGE CHANGE
			Juvenile	Adult			Juvenile	Adult	
Escape	6	6	1	4	3	3	0	3	-50.00%
Hit and Run	191	191	4	23	170	170	3	19	-11.00%
Reckless Driving	51	48	2	36	44	43	0	43	-13.73%
Eluding	28	22	2	15	15	12	0	16	-46.43%
DWS Misd/Fel	46	46	0	47	76	75	0	76	65.22%
Fail to Display Operators License	6	6	1	4	4	4	0	4	-33.33%
Garbage/Litter	16	16	1	12	42	42	0	46	162.5%
Protective Custody	146		9	137	105	105	12	93	-28.08%
Warrant/Fugitive	678	659	42	648	779	750	35	755	14.90%
Sex Offender	12	12	1	9	12	12	0	10	0%
Motor Vehicle Recovered	11	11	0	0	8	8	0	0	-27.27%
Stolen Property Recovered	1	1	0	0	4	4	0	0	300%
Non-Criminal Domestics	98	98	0	0	9	9	0	0	-90.82%
PART III	4.00							40.5	
TOTAL	1290	1262	63	935	1271	1237	50	1065	-1.47%
PART I TOTAL	1130	997	37	260	1321	1182	38	363	16.90%
PART II TOTAL	2075	1710	162	846	2387	1877	213	1137	
PART III TOTAL	1290	1262	63	935	1271	1237	50	1065	-1.47%
GRAND TOTAL	4495	3969	262	2041	4979	4296	301	2565	10.77%

CRIMES

CRIMES AGAINST PE	RSONS				
	2014	2015	2016	2017	2018
Willful Murder	1	1	0	1	0
Negligent Homicide	0	0	0	1	0
Rape	7	8	10	9	14
Other Sex Offenses	58	85	84	64	121
Kidnapping	4	3	3	3	2
Robbery	7	12	10	6	12

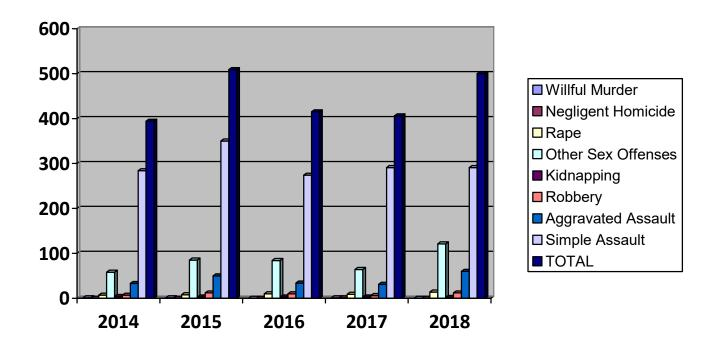
Aggravated Assault
Simple Assault

TOTAL

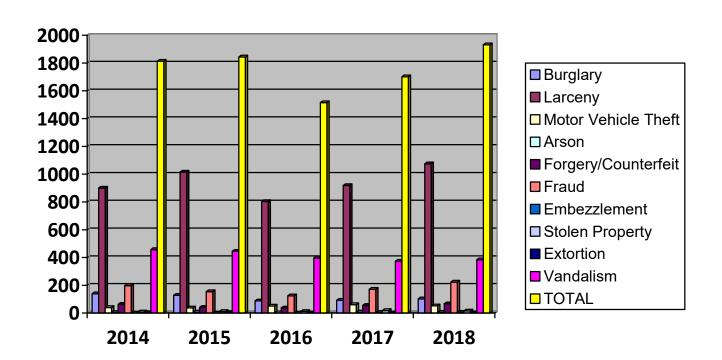
CRIMES AGAINST PROPE	RTY				
	2014	2015	2016	2017	2018
Burglary	139	128	88	92	102
Larceny	900	1015	803	918	1074
Motor Vehicle Theft	40	37	51	61	52
Arson	5	8	2	8	6
Forgery/Counterfeiting	63	41	37	55	67
Fraud	198	154	124	171	223
Embezzlement	0	0	0	4	6
Stolen Property	8	11	12	18	15
Extortion	3	5	1	1	2
Vandalism	457	445	397	373	384
TOTAL	1813	1844	1515	1701	1931

BEHAVIORAL CRIMES					
	2014	2015	2016	2017	2018
Weapon Laws	31	51	57	58	43
Prostitution	6	3	0	0	2
Drug Laws	349	254	219	216	247
Offenses Against Family	8	35	18	10	14
Driving Under the Influence	127	95	85	82	112
Liquor Laws	41	42	26	26	53
Disorderly Conduct	178	187	161	152	136
Curfew	38	38	24	17	12
Runaway Juveniles	85	89	63	68	64
TOTAL	863	794	653	629	683

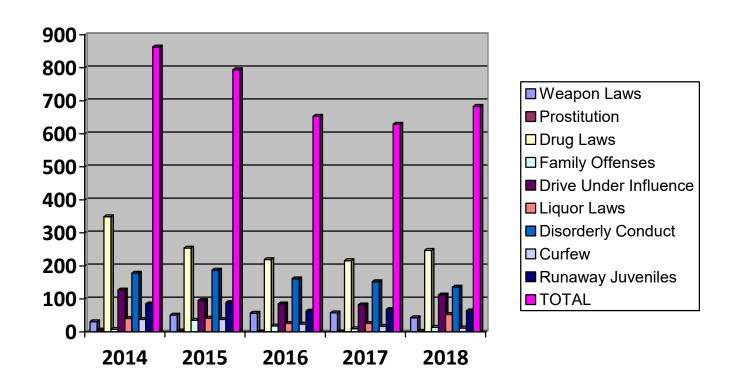
CRIMES AGAINST PERSONS



CRIMES AGAINST PROPERTY

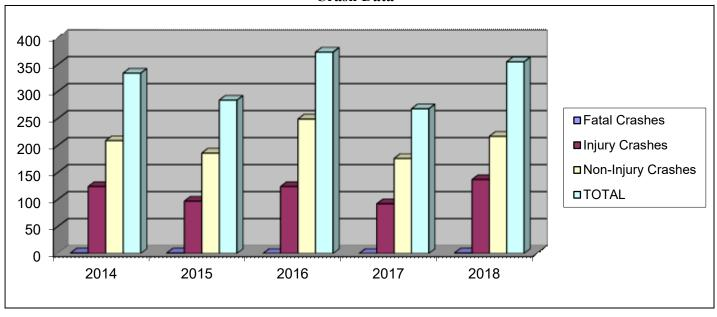


BEHAVIORAL CRIMES



TRAFFIC DATA

Crash Data

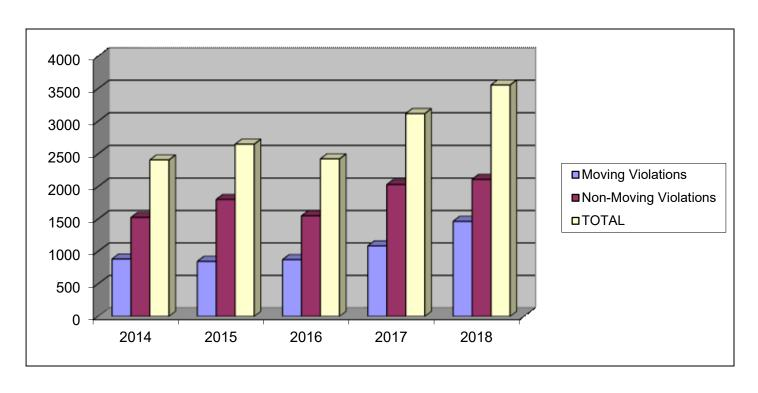


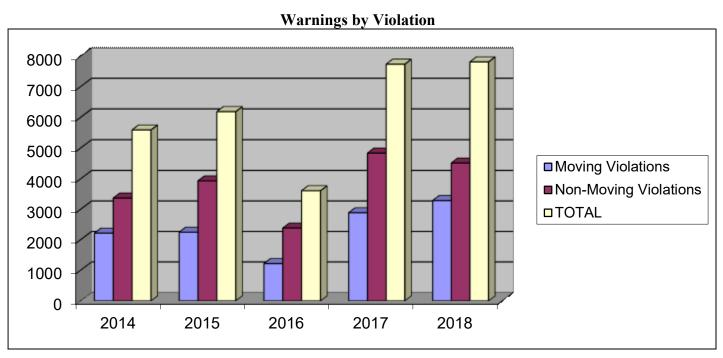
Enforcement Data

CRASHES					
	2014	2015	2016	2017	2018
Fatal Crashes	1	1	0	0	1
Injury Crashes	124	97	124	92	137
Non-Injury Crashes	209	186	249	176	217
TOTAL	334	284	373	268	355
CITATIONS BY VIOLATIONS					
	2014	2015	2016	2017	2018
Moving Violations	884	848	875	1086	1465
Non-Moving Violations	1526	1803	1551	2033	2112
TOTAL	2410	2651	2426	3119	3577
WARNINGS BY VIOLATIONS					
	2014	2015	2016	2017	2018
Moving Violations	2221	2253	1223	2891	3290
Non-Moving Violations	3372	3936	2389	4842	4517
TOTAL	5593	6189	3612	7733	7807

TRAFFIC

Citations by Violation





CALLS FOR SERVICE DATA

In previous years the information shown in this section was the actual requests for police officer service from the community. These numbers did not include officer-initiated activity (i.e. traffic stops, follow up contacts, etc). This year we chose to include <u>all</u> calls for service.

Calls-For-Service

	Calls-Ful-Service	
Call Type	2017	2018
Emergency 911 Hang-up/Open Line	136	144
Abandoned Vehicle	358	367
Aircraft Incident	0	0
Alarm/Audible	793	945
Alarm/Commercial	11	3
Alarm/Hold-up	41	34
Alarm/Residential	4	3
Alarm/Silent	45	39
Animal Abuse/Neglect	169	181
Animal Bite	15	20
Animal Injured	42	24
Animal Nuisance	160	352
Area Check	1068	1882
Arson	8	6
Assault Cold	109	100
Assault/Now or Just Occurred	86	60
Assault/Rape	12	21
Assist Disabled Vehicle	97	77
Assist Outside Agency	499	458
Assist Public Lockout	82	81
Attempt to Locate	15	21
Bombing/Threat	1	2
Burglary/Attempt	26	31
Burglary/Cold Report	103	108
Burglary/Just Occurred	77	59
Civil Complaint	872	780
Cover Car/Back up	33	32
Criminal Mischief/Cold Report	250	246
Criminal Mischief/Just Occurred	68	80
Curfew	22	23
Custodial Interference/Cold	66	88
Custodial Interference/Now or Just		
Occurred	17	13
Death Investigation	5	5
DHS Cross Report Information	11	79
Domestic/Family	106	110
Domestic/Family Weapon	641	635
Driving Under the Influence	112	167
Driving While Suspended	65	64
Drug Violation	385	344
Dumping/Illegal	38	48
Elder Neglect/Abuse	15	14
Escapee/Walk away	2	0
Extra Patrol	115	155
Field Investigation Contact	906	997

Call Type	2017	2018
Fight	103	80
Follow Up	3777	3998
Found Child	24	27
Fraud	264	306
Harassment	731	752
Hit and Run	287	271
Illegal Burn	10	3
Impound Vehicle	1	2
Information Complaint	791	789
Intoxicated Person	123	78
Juvenile Abuse/Neglect	178	123
Kidnap	5	0
Medical/Fire Assist	363	292
Menacing	46	37
Mental/Violent	31	34
Mental/Non-violent	197	199
Minor In Possession	36	47
Miscellaneous	17	49
Miscellaneous Arrest	361	367
Miscellaneous Disturbance	638	598
Missing Person	95	80
Missing Person Found	10	4
Noise Complaint	472	528
Open Container	7	13
Ordinance City/Co	319	310
Overdose/Poisoning	32	41
Parking Complaint	299	326
Phone Message	1190	1278
Premise/Unsecure	80	67
Police Officer Detail	213	272
Property Lost/Found	448	455
Prowler	50	54
Public Health/Safety	20	52
Pursuit	29	16
Reckless Driver	311	330
Recovered Stolen	33	24
Restraining Order Now/Just Occurred	34	39
Restraining Order Violation/Cold	73	97
Robbery	11	14
Runaway	117	90
RV Related Ordinance	*New Category 2018	176
Search Warrant	20	14
Sex Crime/Now	10	6
Sex Crime/Misc	130	156
Shooting/Stabbing	5	4
Standby	2	0
Stolen Vehicles	121	85
Street Racing	10	6
Structure Fire Commercial	20	20
Structure Fire Residential	37	26
Suicide	191	189
Suicide/Attempt	60	79
Suspicious Person/Vehicle	2100	2169

Call Type	2017	2018
Theft Attempt	33	27
Theft/Cold	812	948
Theft/Now or Just Occurred	195	283
Traffic Collision/Injury	192	208
Traffic Collision/Non Injury	255	299
Traffic Complaint/Miscellaneous	69	85
Traffic Hazard	356	406
Traffic Stop	7008	7715
Transport	43	20
Trespass/Cold	155	177
Trespass/Now	413	493
Unknown Problem	47	45
Unwanted	129	168
Vehicle Fire	9	14
Warrant Service	480	532
Weapons Complaint	141	120
Welfare Check	787	774
Total	33,342	36,284
Change		8.82%