# Section VI STATISTICS

#### **Crime Data**

Crime rates are calculated on the number of crimes divided by the population of a given geographical area. Uniform Crime Reporting (UCR) is divided into three offense categories: **Crimes against Persons, Crimes against Property** and **Behavioral Crimes.** 

#### **Crimes Against Persons**

Criminal offenses where the victim is present and the act is violent, threatening or has the potential of being physically harmed.

Murder Kidnapping Negligent Homicide Robbery Rape Aggravated Assault

Other Sex Crimes Simple Assault

#### **Crimes Against Property**

Criminal offenses that involve taking something of value by theft, deception or the destruction of property.

Burglary Fraud Larceny Embezzlement Motor Vehicle Theft Vandalism

Arson Forgery/Counterfeit Sale/Purchase Possession of Stolen Property

#### **Behavioral Crimes**

Crimes that represent society's prohibitions on engaging in certain types of activity such as criminal offenses that violates laws relating to personal conduct, responsibility and public order. Although not necessarily violent or property offenses in themselves, they may often contribute to other criminal acts.

Weapons Restriction Laws Liquor Laws Prostitution
Disorderly Conduct Narcotics Laws Curfew
Offenses against Family Runaway Juveniles DUII

PART I CRIMES	2018	2018 Reported to State	201 Arro		2019	2019 Reported to State	201 Arre		PERCENTAGE CHANGE
			Juvenile	Adult			Juvenile	Adult	
Murder	0	0	0	0	1	1	0	1	100.00%
Attempt Murder	1	1	0	0	1	1	0	2	0.00%
Rape	14	13	1	4	15	15	0	1	7.14%
Robbery	12	12	0	6	7	7	0	4	-41.67%
Aggravated Assault	60	49	5	35	44	35	4	28	-26.67%
Burglary	102	99	1	15	88	86	1	14	-13.73%
Larceny	1074	960	28	294	773	659	10	259	-28.03%
Auto Theft	52	42	3	6	47	40	2	10	-9.62%
Arson	6	6	0	3	7	6	0	0	16.67%
PART I TOTAL	1321	1182	38	363	983	850	17	319	-25.59%

PART II CRIMES	2018	2018 Reported to	202 Arro		2019	2019 Reported to	2019 Arrests		PERCENTAGE CHANGE
		State	Juvenile	Adult		State	Juvenile	Adult	
Simple Assaults	291	249	34	134	228	189	29	114	-21.65%
ROV/Stalker	59	58	1	32	81	81	0	53	37.29%
Kidnapping	2	2	0	2	2	2	0	2	0.00%
Reckless Endangering	New 2019	New 2019	N/A	N/A	15	11	0	16	New category
Intimidation	9	7	2	4	19	13	1	13	100.00%
Forgery/ Counterfeit	67	44	0	37	61	51	0	18	-8.96%
Fraud	223	180	0	91	246	198	0	126	10.31%
Embezzlement	6	5	0	3	2	2	0	0	-66.67%
Stolen Property	15	14	0	17	29	20	0	35	93.33%
Extortion	2	2	0	0	1	1	0	1	-50.00%
Vandalism	384	335	23	54	356	295	11	67	-7.29%
Weapons	43	36	1	39	81	72	0	55	88.37%
Prostitution	2	2	0	0	0	0	0	0	-100.00%
Sex Offenses	121	78	3	44	64	52	0	29	-47.11%
Drug Violations	247	212	46	201	311	235	17	292	25.91%
Gambling	0	0	0	0	0	0	0	0	0.00%
Offenses Against Family	14	14	0	6	15	14	0	7	7.14%
DUII	112	112	0	112	95	95	3	91	-15.18%
Liquor Laws	53	51	33	34	60	57	15	47	13.21%

PART II TOTAL	2387	1877	213	1137	2352	1930	117	1367	-1.47%
All other	60	58	4	38	178	174	8	149	100.00%
Animal Offenses	14	7	0	5	3	1	0	2	-78.57%
Runaway	64	64	0	0	51	51	0	0	-20.31%
Tobacco	8	8	8	0	3	3	4	0	-62.50%
Curfew	12	11	21	0	10	10	13	0	-16.67%
UEMV	251	23	2	7	145	23	0	8	-42.23%
Trespass	192	187	21	166	179	170	8	143	-6.77%
Disorderly Conduct	136	118	14	111	117	110	8	99	-13.97%

	2010	4040							
PART III CRIME	2018	2018 Reported	201 Arre	_	2019	2019 Reported	201 Arre		PERCENTAGE CHANGE
		to State		4 7 7		to State	- 41	A 7 7.	
			Juvenile	Adult			Juvenile	Adult	
Escape	3	3	0	3	6	6	0	6	100.00%
Hit and Run	170	170	3	19	150	150	1	21	-11.77%
Reckless Driving	44	43	0	43	60	58	3	48	36.36%
Eluding	15	12	0	16	26	22	1	19	73.33%
DWS Misd/Fel	76	75	0	76	45	45	0	44	-40.79%
Fail to Display									
Operators	4	4	0	4	6	6	0	6	50.00%
License	42	42		46	19	19	0	18	
Garbage/Litter Protective	42	42	U	40	19	19	U	10	-34.70%
Custody	105	105	12	93	123	123	13	110	17.14%
Warrant/Fugitive	779	750	35	755	646	614	30	629	-17.07%
Sex Offender	12	12	0	10	17	17	0	17	41.67%
Motor Vehicle						_			1.5 - 5.0
Recovered	8	8	0	0	7	7	0	0	-12.50%
Stolen Property Recovered	4	4	0	0	2	2	0	0	-50.00%
Non-Criminal	0	0	0	0	1.7	1.7	0	0	00.000/
Domestics	9	9	0	O	17	17	0	0	88.89%
PART III TOTAL	1271	1237	50	1065	1124	1086	48	918	-11.57%
IOIAL	14/1	1237	50	1005	1124	1000	40	910	-11.5770
PART I									
TOTAL	1321	1182	38	363	983	850	17	319	-25.59%
PART II	225=	46==		446-		40.50		40.5	
TOTAL	2387	1877	213	1137	2352	1930	117	1367	-1.47%
PART III TOTAL	1271	1237	50	1065	1124	1086	48	918	-11.57%
		1201		1000	1127	1000		710	1110770
GRAND									
TOTAL	4979	4296	301	2565	4459	3866	182	2604	-10.44%

# **CRIMES**

	2015	2016	2017	2018	2019
Willful Murder	1	0	1	0	1
Negligent Homicide	0	0	1	0	0
Rape	8	10	9	14	15
Other Sex Offenses	85	84	64	121	64
Kidnapping	3	3	3	2	2
Robbery	12	10	6	12	7
Aggravated Assault	50	34	31	60	44
Simple Assault	350	274	291	291	228
TOTAL	509	415	406	500	361

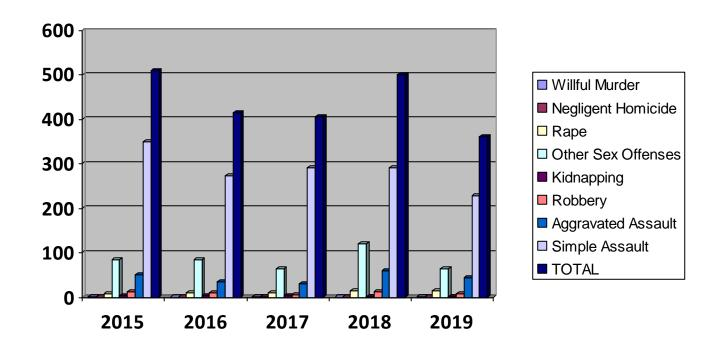
## CRIMES AGAINST PROPERTY

	2015	2016	2017	2018	2019
Burglary	128	88	92	102	88
Larceny	1015	803	918	1074	773
Motor Vehicle Theft	37	51	61	52	47
Arson	8	2	8	6	7
Forgery/Counterfeiting	41	37	55	67	61
Fraud	154	124	171	223	246
Embezzlement	0	0	4	6	2
Stolen Property	11	12	18	15	29
Extortion	5	1	1	2	1
Vandalism	445	397	373	384	356
TOTAL	1844	1515	1701	1931	1610

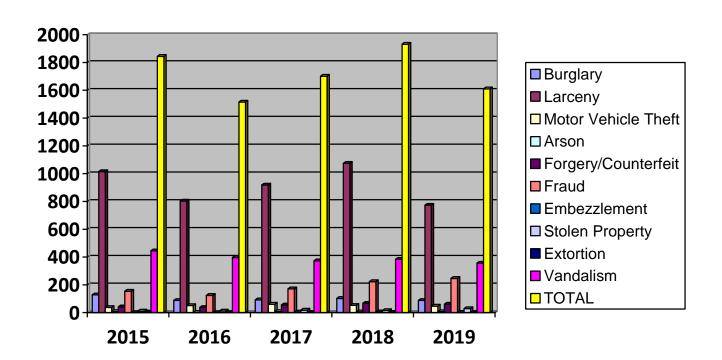
# BEHAVIORAL CRIMES

	2015	2016	2017	2018	2019
Weapon Laws	51	57	58	43	81
Prostitution	3	0	0	2	0
Drug Laws	254	219	216	247	311
Offenses Against Family	35	18	10	14	15
Driving Under the Influence	95	85	82	112	95
Liquor Laws	42	26	26	53	60
Disorderly Conduct	187	161	152	136	117
Curfew	38	24	17	12	10
Runaway Juveniles	89	63	68	64	51
TOTAL	794	653	629	683	740

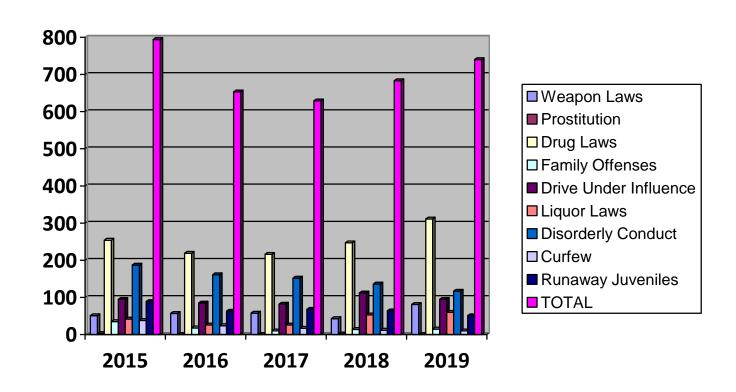
## **CRIMES AGAINST PERSONS**



## **CRIMES AGAINST PROPERTY**

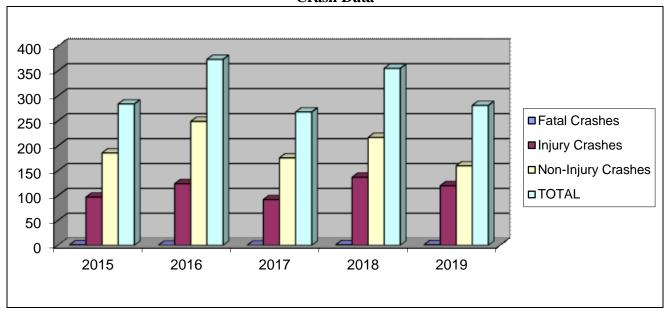


## **BEHAVIORAL CRIMES**



## TRAFFIC DATA



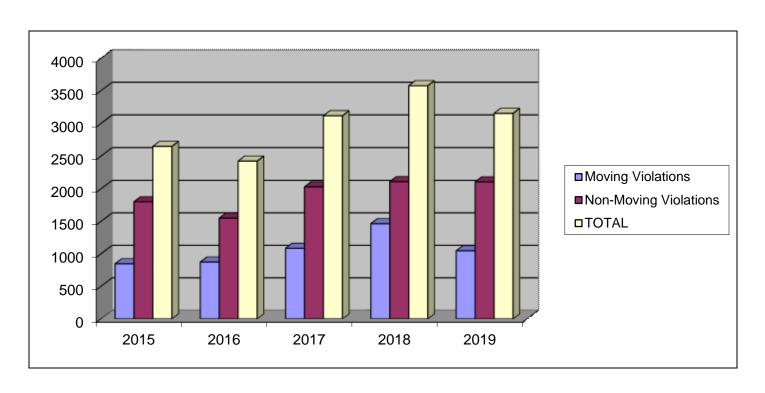


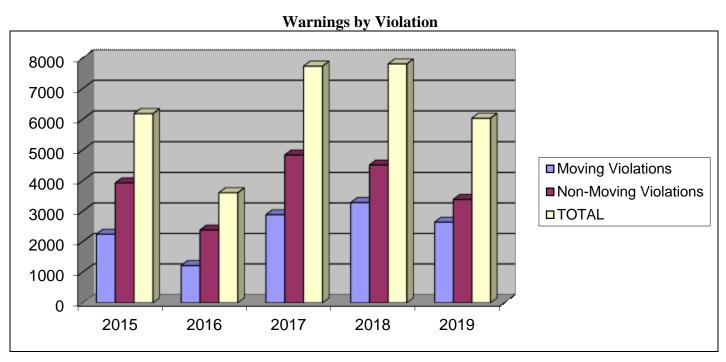
#### **Enforcement Data**

CRASHES					
	2015	2016	2017	2018	2019
Fatal Crashes	1	0	0	1	1
Injury Crashes	97	124	92	137	120
Non-Injury Crashes	186	249	176	217	160
TOTAL	284	373	268	355	281
CITATIONS BY VIOLATIONS					
	2015	2016	2017	2018	2019
Moving Violations	848	875	1086	1465	1048
Non-Moving Violations	1803	1551	2033	2112	2107
TOTAL	2651	2426	3119	3577	3155
WARNINGS BY VIOLATIONS					
	2015	2016	2017	2018	2019
Moving Violations	2253	1223	2891	3290	2647
Non-Moving Violations	3936	2389	4842	4517	3393
TOTAL	6189	3612	7733	7807	6040

## **TRAFFIC**

### **Citations by Violation**





### CALLS FOR SERVICE DATA

In previous years the information shown in this section was the actual requests for police officer service from the community. These numbers did not include officer-initiated activity (i.e. traffic stops, follow up contacts, etc). This year we chose to include  $\underline{all}$  calls for service.

#### **Calls-For-Service**

Calls-For-Service						
Call Type	2018	2019				
Emergency 911 Hang-up/Open Line	144	184				
Abandoned Vehicle	367	448				
Aircraft Incident	0	*Category Discontinued				
Alarm/Audible	945	861				
Alarm/Commercial	3	Category Discontinued				
Alarm/Hold-up	34	53				
Alarm/Residential	3	Category Discontinued				
Alarm/Silent	39	33				
Animal Abuse/Neglect	181	214				
Animal Bite	20	10				
Animal Injured	24	65				
Animal Nuisance	352	374				
Area Check	1882	1699				
Arson	6	6				
Assault Cold	100	78				
Assault/Now or Just Occurred	60	85				
Assault/Rape	21	*Category Discontinued				
Assist Disabled Vehicle	77	110				
Assist Outside Agency	458	588				
Assist Public	81	100				
Attempt to Locate	21	17				
Bombing/Threat	2	4				
Building Collapse	New category in 2019	6				
Burglary/Attempt	31	20				
Burglary/Cold Report	108	98				
Burglary/Just Occurred	59	54				
Civil Complaint	780	1366				
Cover Car/Back up	32	25				
Criminal Mischief/Cold Report	246	261				
Criminal Mischief/Just Occurred	80	50				
Curfew Violation	23	14				
Custodial Interference/Cold	88	81				
Custodial Interference/Now or Just Occurred	13	21				
Death Investigation	5	5				
DHS Cross Report Information	79	132				
Domestic Domestic	110	75				
Domestic Now	635	651				
Driving Under the Influence	167	174				
Driving While Suspended	64	46				
Drug Violation	344	275				
Dumping/Illegal	48	42				
Elder Neglect/Abuse	14	15				
Escapee/Walk away	0	13				
Extra Patrol	155	135				
Laura I unoi	133	133				

Call Type	2018	2019
Field Investigation Contact	997	1154
Fight	80	61
Follow Up	3998	2527
Found Child	27	25
Fraud	306	325
Harassment	752	710
Hit and Run	271	272
Homicide	0	1
Illegal Burn	3	*Category Discontinued
Impound Vehicle	2	44
Information	789	1087
Intoxicated Person	78	85
Juvenile Abuse/Neglect	123	121
Kidnap	0	1
Medical/Fire Assist	292	83
Menacing	37	36
Mental/Violent	34	32
Mental/Non-violent	199	160
Minor In Possession	47	33
Miscellaneous	49	137
Miscellaneous Arrest	367	367
Miscellaneous Disturbance	598	562
Missing Person	80	74
Missing Person Found	4	5
Noise Complaint	528	435
Open Container	13	10
Ordinance City/Co	310	312
Overdose/Poisoning	41	*Category Discontinued
Parking Complaint	326	309
Phone Message	1278	1220
Premise/Unsecure	67	49
Police Officer Detail	272	359
Property Lost/Found	455	456
Prowler	54	42
Public Health/Safety	52	52
Pursuit	16	6
Reckless Driver	330	481
Recovered Stolen Vehicle	24	19
Repossessed Vehicle	New category 2019	48
Restraining Order Now/Just Occurred	39	44
Restraining Order Violation/Cold	97	125
Robbery	14	5
Runaway	90	79
RV Related Ordinance	176	117
Search Warrant	14	12
Sex Crime/Now	6	5
Sex Crime/Misc	156	102
Shooting/Stabbing	4	7
Speed Racing	6	*C + D:
Standby	0	*Category Discontinued
Stolen Vehicles	85	95 *C + D: + 1
Structure Fire Commercial	20	*Category Discontinued
Structure Fire Residential	26	*Category Discontinued

Call Type	2018	2019
Suicidal	268	250
Suspicious Person/Vehicle	2169	2163
Theft Attempt	27	39
Theft/Cold	948	810
Theft/Now or Just Occurred	283	210
Traffic Collision Auto Ped	New category 2019	23
Traffic Collision Major/Rollover	New category 2019	18
Traffic Collision/Injury	208	43
Traffic Collision/Non Injury	299	288
Traffic Collision Unknown Injuries	New category 2019	76
Traffic Complaint Miscellaneous	85	118
Traffic Hazard	406	455
Traffic Stop	7715	6413
Transport	20	10
Trespass/Cold	177	145
Trespass/Now	493	462
Unknown Problem	45	57
Unwanted	168	201
Vehicle Fire	14	*Category Discontinued
Warrant Service	532	464
Weapons Complaint	120	150
Welfare Check	774	866
Total	36,284	34,043
Change		-6.18%

<sup>\*</sup>While we continue to partner with the McMinnville Fire Department on medical and fire event calls, after an upgrade to dispatch software in December 2018 these agency assists no long show under calls for service for the McMinnville Police Department.